

This is a digital copy of a book that was preserved for generations on library shelves before it was carefully scanned by Google as part of a project to make the world's books discoverable online.

It has survived long enough for the copyright to expire and the book to enter the public domain. A public domain book is one that was never subject to copyright or whose legal copyright term has expired. Whether a book is in the public domain may vary country to country. Public domain books are our gateways to the past, representing a wealth of history, culture and knowledge that's often difficult to discover.

Marks, notations and other marginalia present in the original volume will appear in this file - a reminder of this book's long journey from the publisher to a library and finally to you.

Usage guidelines

Google is proud to partner with libraries to digitize public domain materials and make them widely accessible. Public domain books belong to the public and we are merely their custodians. Nevertheless, this work is expensive, so in order to keep providing this resource, we have taken steps to prevent abuse by commercial parties, including placing technical restrictions on automated querying.


We also ask that you:

- + *Make non-commercial use of the files* We designed Google Book Search for use by individuals, and we request that you use these files for personal, non-commercial purposes.
- + *Refrain from automated querying* Do not send automated queries of any sort to Google's system: If you are conducting research on machine translation, optical character recognition or other areas where access to a large amount of text is helpful, please contact us. We encourage the use of public domain materials for these purposes and may be able to help.
- + *Maintain attribution* The Google "watermark" you see on each file is essential for informing people about this project and helping them find additional materials through Google Book Search. Please do not remove it.
- + Keep it legal Whatever your use, remember that you are responsible for ensuring that what you are doing is legal. Do not assume that just because we believe a book is in the public domain for users in the United States, that the work is also in the public domain for users in other countries. Whether a book is still in copyright varies from country to country, and we can't offer guidance on whether any specific use of any specific book is allowed. Please do not assume that a book's appearance in Google Book Search means it can be used in any manner anywhere in the world. Copyright infringement liability can be quite severe.

About Google Book Search


Google's mission is to organize the world's information and to make it universally accessible and useful. Google Book Search helps readers discover the world's books while helping authors and publishers reach new audiences. You can search through the full text of this book on the web at http://books.google.com/








Digitized by Google





3_A









No. 15).

This certifies that four hundred and fifty copies only, all on hand-made Holland paper and printed from types, of this edition of Moxon's "Mechanick Exercises," in two volumes, were completed in August, 1896, and that the types have been distributed.

> Joseph J. Little. S. P. Avory. Walter Gilliss. Douglas Taylor. Theo. L. De Vinne. David Williams. W. W. Pasko. Committee of the Typotheta.

> > Digitized by Google



MOXON'S MECHANICK EXERCISES

.

۱

.





٠

•

.

,

٠

۱

Digitized by Google

.

١







.





MOXON'S MECHANICK EXERCISES

OR THE DOCTRINE OF HANDY-WORKS APPLIED TO THE ART OF

PRINTING

A LITERAL REPRINT IN TWO VOLUMES OF THE FIRST EDITION PUBLISHED IN THE YEAR 1683

> WITH PREFACE AND NOTES BY THEO. L. DE VINNE

> > **VOLUME I**



THE TYPOTHETÆ OF THE CITY OF NEW-YORK MDCCCLXXXXVI



('.; ī ₅:. 4.

Z Z44 .ARM93 1896 **262750**

.

•

N. 1





PREFACE

JOSEPH MOXON was born at Wakefield in Yorkshire, England, August 8, 1627. There is no published record of his parentage or his early education. His first business was that of a maker and vender of mathematical instruments, in which industry he earned a memorable reputation between the years 1659 and 1683. He was not content with this work, for he had leanings to other branches of the mechanic arts, and especially toward the designing of letters and the making of printing-types.

In 1669 he published a sheet in folio under the heading of "Prooves of the Several Sorts of Letters Cast by Joseph Moxon." The imprint is "Westminster, Printed by Joseph Moxon, in Russell street, at the Sign of the Atlas, 1669." This specimen of types seems to have been printed, not to show his dexterity as a type-founder, but to advertise himself as a dealer in mathematical and scien-

Digitized by Google

tific instruments. The reading matter of the sheet describes "Globes Celestial and Terrestrial, Large Maps of the World, A Tutor to Astronomie and to Geographie" - all of his own production. Reed flouts the typography of this sheet: "It is a sorry Only one fount, the Pica, has any performance. pretensions to elegance or regularity. The others are so clumsily cut or badly cast, and so wretchedly printed, as here and there to be almost undecipherable."¹ The rude workmanship of these early types proves, as he afterward admitted, that he had never been properly taught the art of type-founding; that he had learned it, as he said others had, "of his own genuine inclination."

It was then a difficult task to learn any valuable The Star Chamber decree of 1637 ordained trade. that there should be but four type-founders for the kingdom of Great Britain, and the number of their apprentices was restricted. When the Long Parliament met in 1640, the decrees of the Star Chamber were practically dead letters, and for a few years there was free trade in typography. In 1644 the Star Chamber regulations were reimposed; in 1662 they were made more rigorous than ever. The importation of types from abroad without the consent of the Stationers' Company was prohibited. British

¹ "A History of the Old English Letter Foundries, with Notes Historical and Biographical on the Rise and Progress of English Typography." By Talbot Baines Reed, London, 1887, p. 181.



printers were compelled to buy the inferior types of English founders, who, secure in their monopoly, did but little for the improvement of printing.¹

It is probable that the attention of Moxon was first drawn to type-founding by the founders themselves, who had to employ mechanics of skill for the making of their molds and other implements of type-casting. In this manner he could have obtained an insight into the mysteries of the art that had been carefully concealed. He did not learn type-making or printing in the usual routine. The records of the Company of Stationers do not show that he was ever made a freeman of that guild, yet he openly carried on the two distinct businesses of type-founding and printing after 1669. It is probable that he had a special permit from a higher authority, for in 1665 he had been appointed hydrographer to the king, and a good salary was given with the office. He was then devoted to the practical side of scientific pursuits, and was deferred to as a man of ability.

He published several mathematical treatises between the years 1658 and 1687; one, called "Compendium Euclidis Curiosi," was translated by him

¹ The four founders appointed by the Star Chamber did not thrive. One of them, Arthur Nicholls, said of himself: "Of so small benifitt hath his Art bine that for 4 yeares worke and practice he hath not taken above $48\pounds$, and had it not bine for other imploymente he might have perrisht." Reed, p. 168. from Dutch into English, and printed in London in 1677. Mores supposes that he had acquired a knowledge of Dutch by residence in Holland, but intimates that he was not proficient in its grammar.¹

In 1676 he published a book on the shapes of letters, with this formidable title: "Regulæ Trium Ordinum Literarum Typographicarum; or the Rules of the Three Orders of Print Letters, viz: the Roman, Italick, English-Capitals and Small; showing how they are Compounded of Geometrick Figures, and mostly made by Rule and Compass. Useful for Writing Masters, Painters, Carvers, Masons and others that are Lovers of Curiosity. Bv Joseph Moxon, Hydrographer to the King's Most Excellent Majesty. Printed for Joseph Moxon on Ludgate Hill, at the Sign of Atlas, 1676." He then dedicated the book to Sir Christopher Wren, "as a lover of rule and proportion," or to one who might be pleased with this attempt to make alphabetical letters conform to geometric rules.

There is no intimation that the book was intended for punch-cutters. It contains specific directions about the shapes of letters, covering fifty-two pages, as proper introduction to the thirty-eight pages of model letters that follow, rudely drawn and printed from copper plates. Moxon says that these model

¹ "A Dissertation upon English Typographical Founders and Founderies." By Edward Rowe Mores, A. M. & A. S. S. [London], 1778. 8vo, p. 43. letters are his copies of the letters of Christopher Van Dijk, the famous punch-cutter of Holland. He advises that each letter should be plotted upon a framework of small squares—forty-two squares in height and of a proportionate width, as is distinctly shown in the plates of letters in this book.¹ Upon these squares the draftsman should draw circles, angles, and straight lines, as are fully set forth in the instructions.

These diagrams, with their accompanying instruction, have afforded much amusement to type-founders. All of them unite in saying that the forming of letters by geometrical rule is absurd and impracticable. This proposition must be conceded without debate, but the general disparagement of all the letters, in which even Reed joins, may be safely controverted. It is admitted that the characters are rudely drawn, and many have faults of disproportion; but it must not be forgotten that they were designed to meet the most important requirement of a reader-to be read, and read easily. Here are the broad hair-line, the stubby serif on the lower-case and the bracketed serif on the capitals, the thick stem, the strong and low crown on letters like m and n, with other peculiarities now commended in old-style faces and often erroneously regarded as the original devices of the first Caslon. The black-letter has more merit

¹See plates Nos. 11 to 17.

than the roman or italic. Some of the capitals are really uncouth; but with all their faults the general effect of a composition in these letters will be found more satisfactory to the bibliophile as a text-type than any form of pointed black that has been devised in this century as an improvement.

Moxon confesses no obligation to any one for his geometrical system, but earlier writers had propounded a similar theory. Books on the true proportions of letters had been written by Fra Luca Paccioli, Venice, 1509; Albert Dürer, Nuremberg, 1525; Geofroy Tory, Paris, 1529; and Yciar, Saragossa, 1548. Nor did the attempt to make letters conform to geometrical rules end with Moxon. In 1694, M. Jaugeon, chief of the commission appointed by the Academy of Sciences of Paris, formulated a system that required a plot of 2304 little squares for the accurate construction of every fullbodied capital letter. The manuscript and diagrams of the author were never put in print, but are still preserved in the papers of the Academy.

This essay on the forms of letters seems to have been sent out as the forerunner of a larger work on the theory and practice of mechanical arts. Under the general title of "Mechanick Exercises," in 1677, he began the publication, in fourteen monthly numbers, of treatises on the trades of the smith, the joiner, the carpenter, and the turner. These constitute the first volume of the "Mechanick Exercises."

Digitized by Google

The book did not find as many buyers as had been expected. Moxon attributed its slow sale to political excitement, for the Oates plot put the buying and study of trade books away from the minds of readers. He had to wait until 1683 before he began the publication of the second volume, which consists of twenty-four numbers, and treats of the art of printing only. It is this second volume that is here reprinted, for the first volume is of slight interest to the printer or man of letters.

Moxon's book has the distinction of being not only the first, but the most complete of the few early manuals of typography. Fournier's "Manuel Typographique" of 1764 is the only book that can be compared with it in minuteness of detail concerning type-making, but he treats of type-making only. Reed says: "Any one acquainted with the modern practice of punch-cutting cannot but be struck, on reading the directions laid down in the 'Mechanick Exercises,' with the slightness of the changes which the manual processes of that art have undergone during the last two centuries. Indeed, allowing for improvements in tools, and the greater variety of gauges, we might almost assert that the punch-cutter of Moxon's day knew scarcely less than the punch-cutter of our day, with the accumulated experience of two hundred years, could teach him. . . . For almost a century it remained the only authority on the subject; subsequently it

formed the basis of numerous other treatises both at home and abroad; and to this day it is quoted and referred to, not only by the antiquary, who desires to learn what the art once was, but by the practical printer, who may still on many subjects gather from it much advice and information as to what it should still be."¹

During his business life, Moxon stood at the head of the trade in England. He was selected to cut a font of type for an edition of the New Testament in the Irish language, which font was afterward used for many other books. He cut also the characters designed by Bishop John Wilkins for his "Essay towards a Real Character and a Philosophical Language," and many mathematical and astronomical symbols. Rowe Mores, who describes him as an excellent artist and an admirable mechanic, says that he was elected a Fellow of the Royal Society in 1678.² There is no known record of the date of his death. Mores gives the year 1683 as the date of his relinquishment of the business of type-making, but he was active as a writer and a publisher for some years after.

The first volume of the "Mechanick Exercises," concerning carpentry, etc., went to its third edition in 1703, but the second volume, about printing, has been neglected for two centuries. During this long

² Mores, "English Founders," p. 42.

xvi



¹ Reed, "Old English Letter Foundries," pp. 185, 186.

Preface

interval many copies of the first small edition of five hundred copies have been destroyed. A perfect copy is rare, and commands a high price, for no early book on technical printing is in greater request.¹

The instruction directly given is of value, but bits of information indirectly furnished are of greater From no other book can one glean so interest. many evidences of the poverty of the old printinghouse. Its scant supply of types, its shackly handpresses, its mean printing-inks, its paper windows and awkward methods, when not specifically confessed, are plainly indicated. The high standard of proof-reading here exacted may be profitably contrasted with its sorry performance upon the following pages. The garments worn by the workmen are shown in the illustrations. Some of the quainter usages of the trade are told in the "Customs of the Chappel," and those of the masters, in the ceremonies of the Stationers' Company, and in the festivals in which masters and workmen joined. To the student of printing a reading of the book is really necessary for a clear understanding of the mechanical side of the art as practised in the seventeenth century.

¹ Hansard says ("Typographia," p. vii): "I have never been able to meet with more than two copies of this work — one in the Library of the British Museum — the other in the Library of the Society of Arts." The writer knows of but three copies in America: one in the Library Company of Philadelphia; one in the Library of the Typothetæ of New-York; one in his own collection.

C

This edition of the "Mechanick Exercises" is a line-for-line and page-for-page reprint of the original text. The only suppression is that of the repetition of the words "Volume II" in the running title and the sub-titles, which would unnecessarily mislead the reader, and of the old signature marks that would confuse the bookbinder. Typographic peculiarities have been followed, even to the copying of gross faults, like doublets, that will be readily corrected by the reader. The object of the reprint is not merely to present the thought of the author, but to illustrate the typographic style of his time with its usual defects. A few deviations from copy that seemed to be needed for a clearer understanding of the meaning of the author have been specified at the end of the second volume. The irregular spelling and punctuation of the copy, its capricious use of capitals and italic, its headings of different sizes of type, have been repeated. At this point imitation has stopped. Turned and broken letters, wrongfont characters, broken space-lines, and bent rules have not been servilely reproduced. These blemishes, as well as the frequent "monks" and "friars" in the presswork, were serious enough to prevent an attempt at a photographic facsimile of the pages.

The two copies of Moxon that have served as "copy" for this reprint show occasional differences in spelling and punctuation. Changes, possibly made in the correction of batters, or after the tardy discovery of faults, must have been done while the form was on press and partly printed. The position of the plates differs seriously in the two copies; they do not follow each other in the numerical order specified. In this reprint the plates that describe types and tools have been placed near their verbal descriptions.

The type selected for this work was cast from matrices struck with the punches (made about 1740) of the first Caslon. It is of the same large English body as that of the original, but a trifle smaller as to face, and not as compressed as the type used by Moxon; but it repeats many of his peculiarities, and fairly reproduces the more important mannerisms of the printing of the seventeenth century.

The portraits have been reproduced by the artotype process of Bierstadt; the descriptive illustrations are from the etched plates of the Hagopian Photo-Engraving Company.

xviii



•

1



MECHANICK EXERCISES:

Or, the Doctrine of

Handy-works.

Applied to the Art of

P2inting.

By Joseph Moxon, Member of the Royal Society, and Hydrographer to the King's Most Excellent Majesty.

LONDON.

Printed for Joseph Moxon on the Weftfide of Fleet-ditch, at the Sign of Atlas. 1 6 8 3.





To the Right Reverend Father in GOD, *JOHN* Lord Bifhop of Oxford, and Dean of Chrift-Church; And to the Right Honourable Sir LEOLINE *JENKINS* Knight, and Principal Secretary of State; And to the Right Honourable Sir JOSEPHWILLIAM-SON Knight; and one of His Majefties moft Honourable Privy-Council.

Right Honourable.

Our ardent affections to promote Typographie has eminently appeared in the great Charge you have been at to make it famous here in England; whereby this Royal Island fands particularly obliged to your Generous and Publick Spirits, and the whole Common-Wealth of Book-men throughout the World, to your Candid Zeal for the promulgation of good Learning.

Wherefore I humbly Dedicate this Piece of Typographie to your Honours; and as as it is (I think) the first of this nature, fo I hope you will favourably excufe fmall Faults in this Undertaking; for great ones I hope there are none, unlefs it be in this prefumptuous Dedication; for which I humbly beg your Honours pardon: Subscribing my self, My Lord and Gentlemen,

> Your Honours most Humble and Obedient Servant.

> > Joseph Moxon.

MECHANICK

xxiv



MECHANICK EXERCISES:

Or, the Doctrine of



Applied to the Art of

Pzíntíng.

PREFACE.

Efore I begin with Typographie, I shall fay fome-what of its Original Invention; I mean here in Europe, not of theirs in China and other Eastern Countries, who (by general asserted to be the formany hundreds of years, though their Invention is very different from ours; they Cutting their Letters upon Blocks in whole Pages or Forms, as among us our Wooden Pictures are Cut; But Printing with single Letters Cast in Mettal, as with us here in Europe, is an Invention scarce above Two hundred and sisteen years old; and yet an undecidable Controvers between between the Harlemers of Holland, and those of Mentz in Germany: But because the difference cannot be determin'd for want of undeniable Authority, I shall only deliver both their Pleas to this Scientifick Invention.

The Harlemers plead that Lawreníz Janíz Koster of Harlem was the first Inventer of Printing, in the year of our Lord 1430. but that in the Infancy of this Invention he used only Wooden Blocks (as in China, &c. aforesaid) but after some time he left off Wood, and Cut single Letters in Steel, which he sunck into Copper Matrices, and sitting them to Iron Molds, Cast single Letters of Mettal in those Matrices. They say also, that his Companion, John Gutenberg, stole his Tools away while he was at Church, and with them went to Mentz in Germany, and there set his Tools to work, and promoted His claim to the first Invention of this Art, before Koster did His.

To prove this, they say that Rabbi Joseph (a Jew) in his Chronicle, mentions a Printed Book that he saw in Venice, in the year 5188. according to the Jewish Account, and by ours the year 1428. as may be read in Pet. Scriverius.

They fay much of a Book intituled De Spiegel, Printed at Harlem in Dutch and Latin; which Book is yet there to be feen: and they alledge that Book the first that ever was Printed: But yet say not when this Book was Printed.

Notwithstanding this Plea, I do not find (perhaps because of their impersect Proofs) but that Gutenberg of Mentz is more generally accepted for the first Inventer of Printing, than Koster of Harlem.

The Learned Dr. Wallis of Oxford, hath made an Inquiry into the original of this Invention, and hath in brief sum'd up the matter in these words.

About

N	umb.	I.

About the year of our Lord 1460. The Art of *Printing* began to be invented and practifed in *Germany*, whether first at *Mentz* or first at *Harlem* it is not agreed: But it feems that those who had it in confideration before it was brought to perfection, difagreeing among themselves, did part Company; and fome of them at *Harlem*, others at *Mentz* perfued the defign at the fame time.

The Book which is commonly reputed to have been firft Printed is, Tullies Offices, of which there be Copies extant (as a Rarity) in many Libraries; which in the close of it is faid to be Printed at Mentz, in the year of our Lord 1465. (fo fays that Copy in the Bodleyan Library) or 1466. (fo that in the Library of Corpus Christi.) The words in the close of that in Corpus Chrifti Colledge Oxon are these,

Præfens Marcij Tullij Clariffimum opus, Johanes Huft, Moguntinus Civis, non Atrimento, plumali canna, neq; ærea, fed Arte quadam perpulchra, Petri manu Petri de Geurshem pueri mei, feliciter effeci, finitum Anno M CCCC LX VI quarto die Mensis Februarij.

The like in the Bodleyan Library; fave there the Date is only thus, Finitum Anno M CCCC LX V. In the fame Book there are thefe written Notes fubjoyned: Hic est ille Johannes Faustus, coadjutor Johannes Gutenbergij primi Typographiæ inventaris, Alter coadjuto erat Petrus Schæfer, i. Opilio. Quovix.

Cælando promptior alter erat, inquit Johan. Arnoldus in Libello de Chalcographiæ inventione, Scheffer primas finxit quas vocant Matrices. Hi tres exercuerunt artem primo in communi. mox rupto fædere feorfim fibi quifq; privatim.

And

4

And again (in a later hand) Inventionem artis Typographicæ ad Annum 1453. aut exerciter referunt Sabillicus En. 10.lib.6.& Monsterus. Alij ad Annum 1460. Vide Polid. Virg.lib. 2. de Invent. Rerum, Theod. Bibland. de Ratione communis linguarum. cap. de Chalcographia.

At Harlem and fome other places in Holland, they pretend to have Books Printed fomewhat ancienter than this; but they are most of them (if not all) done by way of Carving whole Pages in Wood, not by fingle Letters Cast in Mettal, to be Composed and Distributed as occasion ferves, as is now the manner.

The chief Inventer at Harlem is said to be Laurens Janiz Koster.

After these two places (Mentz and Harlem) it seems next of all to have been practifed at Oxford: For by the care, and at the charge of King Henry the 6th, and of Thomas Bourchier then Arch-Bishop of Canterbury (and Chancellour of the University of Oxford) Robert Turner Master of the Robe, and William Caxton a Merchant of London were for that purpose sent to Harlem, at the charges partly of the King, partly of the Arch-Bishop, who then (because these of Harlem were very chary of this secret) prevailed privately with one Frederick Corfeles an under-Workman, for a sum of Money, to come over hither; who thereupon did at Oxford set up the Art of Printing, before it was exercised any where else in England, or in France, Italy, Venice, Germany, or any other place, except only Mentz and Harlem (aforementioned): And there be several Copies yet extant (as one in the Archives of the University of Oxford, another in the Library of Dr. Tho. Barlow, now Bishop of Lincoln) of a Treatise of

of St. Jerome (as it is there called (because found among St. Jerom's Works) or rather Ruffinus upon the Creed, in a broad Octavo) Printed at Oxford in the year 1468. as appears by the words in the close of it.

Explicit expositio Sancti Jeronimi in sembolo Apostolorum ad papam Laurentium Impressi Oxonie & sinita Anno Domini MCCCCLXVIII. xvij die Decembris.

Which is but three years later than that of Tullies Offices at Mentz, in 1465. and was perhaps one of the first Books Printed on Paper; (that of Tully being on Vellom.) And there the excercise of Printing hath continued successively to this day.

Soon after William Caxton (the fame I fuppofe who first brought it to Oxford) promoted it to London alfo, which Baker in his Chronicle (and fome others) fay to have been about the year 1471. but we have fcarce any Copies of Books there Printed remaining (that I have feen) earlier than the year 1480. And by that time, or foon after, it began to be received in Venice, Italy, Germany, and other places, as appears by Books yet extant, Printed at divers places in those Times. Thus far Dr. Wallis.

But whoever were the Inventers of this Art, or (as fome Authors will have it) Science; nay, Science of Sciences (fay they) certain it is, that in all its Branches it can be deemed little lefs than a Science: And I hope I fay not to much of Typographie: For Dr. Dee, in his Mathematical Preface to Euclids Elements of Geometrie, hath worthily taken pains to make Architecture a Mathematical Science; and as a vertual Proof of his own Learned Plea, quotes two Authentique Authors, viz. Vitruvius

1*

5

Digitized by Google

6

Sect. I.

Vitruvius and Leo Baptista, who both give their defcriptions and applause of Architecture: His Arguments are somewhat copious, and the Original easily procurable in the English Tongue; therefore instead of transcribing it, I shall refer my Reader to the Text it self.

Upon the confideration of what he has said in behalf of Architecture, I find that a Typographer ought to be equally qualified with all the Sciences that becomes an Architect, and then I think no doubt remains that Typographie is not also a Mathematical Science.

For my own part, I weighed it well in my thoughts, and find all the accomplishments, and some more of an Architect necessary in a Typographer: and though my business be not Argumentation, yet my Reader, by perusing the following discourse, may perhaps satisfie himself, that a Typographer ought to be a man of Sciences.

By a Typographer, I do not mean a Printer, as he is Vulgarly accounted, any more than Dr. Dee means a Carpenter or Mason to be an Architect: But by a Typographer, I mean such a one, who by his own sudgement, from solid reasoning with himself, can either perform, or direct others to perform from the beginning to the end, all the Handy-works and Physical Operations relating to Typographie.

Such a Scientifick man was doubtles he who was the first Inventer of Typographie; but I think few have succeeded him in Science, though the number of Founders and Printers be grown very many: Insomuch that for the more easie managing of Typographie, the Operators have found it necessary to devide it into several Trades, each of which (in the strictes fence) stand no nearer

Digitized by Google

Numb. I.

nearer related to Typographie, than Carpentry or Mafonry, &c. are to Architecture. The feveral devisions that are made, are,

First The Master Printer, who is as the Soul of Printing; and all the Work-men as members of the Body governed by that Soul subserveient to him; for the Letter-Cutter would Cut no Letters, the Founder not finck the Matrices, or Cast and Dress the Letters, the Smith and Joyner not make the Press and other Utenfils for Printing, the Compositer not Compose the Letters, the Correcter not read Proves, the Press-man not work the Forms off at the Press, or the Inck-maker make Inck to work them with, but by Orders from the Master-Printer.

Secondly, The Letter-Cutter, Thirdly, The Letter-Cafter, Fourthly, The Letter-Dreffer.

But very few Founders exercise, or indeed can perform all these several Trades; though each of these are indifferently called Letter-Founders.

Fifthly, The Compositer,

Sixthly, The Correcter, Printers.

Seventhly, The Prefs-man,

Eighthly, The Inck-maker.

Befides several other Trades they take in to their Asfistance; as the Smith, the Joyner, &c.

ADVER-

7



THE continuation of my fetting forth Mechanick Exercifes having been obstructed by the breaking out of the Plot, which took off the minds of my few Customers from buying them, as formerly; And being of late much importun'd by many worthy Persons to continue them; I have promised to go on again, upon Condition, That a competent number of them may be taken off my hand by Subscribers, soon after the publication of them in the Gazet, or posting up Titles, or by the Mercurius Librarius, &c.

Therefore fuch Gentlemen or others as are willing to promote the coming forth of these *Exercises*, are defined to Subscribe their Names and place of abode: That so such Persons as live about this City may have them sent so soon as they come forth: Quick Sale being the best encouragement.

Some Gentlemen (to whom they are very acceptable) tell me they will take them when all *Trades* are finish't, which cannot reasonably be expected from me (my Years confidered) in my life-time; which implies they will be Customers when I'me dead, or perhaps by that time some of themselves.

The price of these Books will be 2*d*. for each Printed Sheet. And 2*d*. for every Print taken off of Copper Cuts.

There are three reasons why this price cannot be thought dear.

1. The Writing is all new matter, not Collected, or Tranflated from any other Authors: and the drafts of the Cuts all drawn from the Tools and Machines used in each refpective Trade,

2. I Print but 500 on each Sheet, And those upon good Paper: which makes the charge of Printing dear, proportionable to great numbers.

3. Some Trades are particularly affected by fome Customers, (who defire not the rest,) and confequently soner fold off, which renders the remainder of the un-fold *Exercifes* unperfect, and therefore not acceptable to such as defire all: fo that they will remain as waste-Paper on my hands.

JOSEPH MOXON.

MECHANICK EXERCISES:

Or, the Doctrine of

Handy-works.

Applied to the Art of

Pzinting.

§ 2. Of the Office of a Master-Printer.

Shall begin with the Office of a Master-Printer, because (as aforesaid) he is the Directer of all the Work men, he is the Base (as the Dutchmen properly call him) on which the Workmen stand, both for providing Materials to Work withal, and successive variety of Directions how and in what manner and order to perform that Work.

His Office is therefore to provide a Houfe, or Room or Rooms in which he is to fet his *Printing-Houfe*. This expression may seem strange, but it is *Printers* Language: For a *Printing-Houfe* may admit of a twofold meaning; one the Vulgar acceptance, and and is relative to the House or Place wherein *Printing* is used; the other a more peculiar Phrase *Printers* use among themselves, viz. only the *Printing* Tools, which they frequently call a *Printing-House*: Thus they fay, Such a One has set up a *Printing-House*, when as thereby they mean he has furnish'd a House with *Printing* Tools. Or such a one has remov'd his *Printing-House*, when thereby they only mean he has remov'd the Tools us'd in his former House. These expressions have been used Time out of mind, and are continued by them to this day.

But to proceed, Having confider'd what number of *Preffes* and *Cafes* he shall use, he makes it his business to furnish himself with a Room or Rooms welllighted, and of convenient capacity for his number of *Preffes* and *Cafes*, allowing for each *Prefs* about Seven Foot square upon the Floor, and for every *Frame* of *Cafes* which holds Two pair of *Cafes*, viz. one pair *Romain* and one pair *Itallica*, Five Foot and an half in length (for so much they contain) and Four Foot and an half in breadth, though they contain but Two Foot and Nine Inches: But then room will be left to pass freely between two *Frames*.

We will fuppofe he refolves to have his *Preffes* and *Cafes* ftand in the fame Room (though in *England* it is not very cuftomary) He places the *Cafes* on that fide the Room where they will most conveniently ftand, fo, as when the *Compositer* is at work the Light may come in on his Left-hand; for elfe his Right-hand plying between the Window-light and his Eye might fhadow the *Letter* he would pick up: And the *Preffes* he places fo, as the Light may fall from a Window right

Digitized by Google

Numb. II.

right before the *Form* and *Tinpan*: And if fcituation will allow it, on the North-fide the Room, that the *Prefs-men*, when at their hard labour in *Summer* time, may be the lefs uncommoded with the heat of the *Sun*: And alfo that they may the better fee by the conftancy of that Light, to keep the whole *Heap* of an equal Colour.

He is also to take care that his *Preffes* have a folid and firm Foundation, and an even Horizontal Floor to ftand on, That when the *Preffes* are fet up their Feet shall need no Underlays, which both damage a *Prefs*, are often apt to work out, and confequently subject it to an unstable and loose position, as shall further be shewn when we come to the Setting up of the *Prefs*.

And as the Foundation ought to be very firm, fo ought also the Roof and Sides of the *Prefs Room* to be, that the *Prefs* may be fasted with Braces overhead and on its Sides, as well and steddy as under foot.

He is alfo to take care that the Room have a clear, free and pretty lofty Light, not impeded with the fhadow of other Houses, or with Trees; nor fo low that the Sky-light will not reach into every part of the Room: But yet not too high, left the violence of *Winter* (*Printers* using generally but Paper-windows) gain too great advantage of Freefing the Paper and Letter, and so both Work and Workman stand still. Therefore he ought to Philosophize with himself, for the making the height of his Lights to bear a rational proportion to the capacity of the Room.

Here being but two fides of the Room yet used, he

he places the Correcting ftone against a good Light, and as near as he can towards the middle of the Room, that the Compositers belonging to each end of the Room may enjoy an equal access to it. But sometimes there are several Correcting-stones plac'd in several parts of the Room.

The Lye-Trough and Rincing-Trough he places towards fome corner of the Room, yet fo as they may have a good Light; and under these he causes a Sink to be made to convey the Water out of the Room: But if he have other conveniencies for the placing these Troughs, he will rather set them out of the Room to avoid the flabbering they cause in.

About the middle of the Room he places the Deftributing-Frame (viz. the Frame on which the Forms are fet that are to be Deftributed) which may ftand light enough, though it ftand at fome confiderable diftance from the Window.

In fome other empty place of the Room (leaft frequented) he caufes fo many Neft-Frames to be made as he thinks convenient to hold the Cafes that may lye out of prefent ufe; and the Letter-boards with Forms fet by on them, that both the Cafes and the Forms may be the better fecured from running to Pye.

Having thus contrived the feveral Offices of the Room, He furnishes it with Letters, Press, Cases, Chases, Furniture, &c. Of each of which in Order.

¶. 2. Of



¶. 2. *Of* Letter.

He provides a Fount (properly a Fund) of Letter of all Bodies; for most Printing-Houses have all except the two first, viz. Pearl, Nomparel, Brevier, Long-Primmer, Pica, English, Great-Primmer, Double-Pica, Two-Lin'd-English, Great-Cannon.

These are the *Bodies* most of use in *England*; But the *Dutch* have several other *Bodies*: which because there is little and almost no perceivable difference from some of these mentioned, I think they are not worth naming. Yet we have one *Body* more which is sometimes used in *England*; that is a *Small Pica*, but I account it no great differes so little from the *Pica*, that unless the Workmen be carefuller than they fometimes are, it may be mingled with the *Pica*, and so the Beauty of both *Founts* may be solution.

These aforesaid Bodies are commonly Cast with a Romain, Italica, and sometimes an English Face. He also provides some Bodies with the Musick, the Greek, the Hebrew, and the Syriack Face: But these, or some of these, as he reckons his oppertunities may be to use them.

And that the Reader may the better understand the fizes of these several *Bodies*, I shall give him this Table following; wherein is set down the number of each *Body* that is contained in one Foot.

Pearl,

Pearl,	184 `	
Nomparel,	150	
Brevier,	112	
Long-Primmer,	92	
Pica,	75	contained in one Foot.
English,	75 66	contained in one root.
Great-Primmer,	50	
Double-Pica,	38	
Two Lin'd English,	33	
Great-Cannon.	171	

His care in the choice of these Letters are,

First, That the Letter have a true shape: Which he may know, as by the §. of Letter-Cutting.

I confess this piece of Judgement, viz. knowing of true Shape, may admit of fome controversy, because neither the Ancients whom we received the knowledge of these Letters from, nor any other authentick Authority have delivered us Rules, either to make or know true shape by: And therefore it may be objected that every one that makes Letters but tolerably like Romain, Italick, &c. may pretend his to be true shap'd.

To this I answer, that though we can plead no Ancient Authority for the shape of *Letters*, yet doubtless (if we judge rationally) we must conclude that the *Romain Letters* were Originally invented and contrived to be-made and confiss of Circles, Arches of Circles, and straight Lines; and therefore those *Letters* that have these Figures, either entire, or else properly mixt, so as the Course and Progress of the Pen

Numl	b. I	I.
------	------	----

Pen may best admit, may deferve the name of true Shape, rather than those that have not.

Befides, Since the late made Dutch-Letters are fo generally, and indeed most defervedly accounted the best, as for their Shape, confisting fo exactly of Mathematical Regular Figures as aforefaid, And for the commodious Fatness they have beyond other Letters, which easing the Eyes in Reading, renders them more Legible; As also the true placing their Fats and their Leans, with the fweet driving them into one another, and indeed all the accomplishments that can render Letter regular and beautiful, do more visibly appear in them than in any Letters Cut by any other People: And therefore I think we may account the Rules they were made by, to be the Rules of true shap'd Letters.

For my own part, I liked their *Letters* fo well, efpecially those that were Cut by Christophel Van Dijck of Amsterdam, that I fet my felf to examine the Proportions of all and every the parts and Members of every Letter, and was fo well pleafed with the Harmony and Decorum of their Symetrie, and found fo much Regularity in every part, and fo good reason for his Order and Method, that I examined the biggeft of his Letters with Glaffes, which fo magnified the whole Letter, that I could eafily diftinguish, and with small Deviders measure off the fize, fcituation and form of every part, and the proportion every part bore to the whole; and for my own future fatisfaction collected my Observations into a Book, which I have inferted in my Exercifes on Letter-Cutting. For therein I have exhibited to the the World the true Shape of Christophel Van Dijcks aforefaid Letters, largely Engraven in Copper Plates.

Whence I conclude, That fince common confent of Book-men affign the Garland to the Dutch-Letters as of late Cut, and that now those Letters are reduced unto a Rule, I think the Objection is Answered; And our Master-Printers care in the choice of good and true shap'd Letters is no difficult Task: For if it be a large Bodied Letter, as English, Great-Primmer and upwards, it will shew it felf; and if it be small, as Pearl, Nomparel, &c. though it may be difficult to judge the exact Symetry with the naked Eye, yet by the help of a Magnifying-Gla/s or two if occasion be, even those small Letters will appear as large as the biggest Bodied Letters shall to the naked Eye: And then it will be no difficult Task to judge of the Order and Decorum even of the smallest Bodied Let-For indeed, to my wonder and aftonifhment, ters. I have observ'd V. Dijcks Pearl Dutch Letters in Glasfes that have Magnified them to great Letters, and found the whole Shape bear fuch true proportion to his great Letters, both for the Thickne/s, Shape, Fats and Leans, as if with Compasses he could have meafur'd and fet off in that fmall compass every particular Member, and the true breadth of every Fat and Lean Stroak in each Letter, not to exceed or want (when magnified) of *Letter Cut* to the *Body* it was Magnified to.

His fecond care in the choice of *Letters* is, That they be deep *Cut*; for then they will *Print* clear the longer, and be lefs fubject to entertain *Picks*.

His third care, That they be deep funck in the *Matrices*,

Matrices leaft the bottom line of a *Page* Beard. Yet though they be deep funk, His care ought to be to fee the Beard alfo well cut off by the *Founder*.

And a Fourth Care in the choice of *Letter* is, That his *Letter* be Caft upon good Mettal, that it may laft the longer.

Of each Body he provides a Fount fuitable to fuch forts of Work as he defigns to do; But he provides not an equal weight of every Fount; Because all these Bodies are not in equal use: For the Long-Primmer, Pica and English are the Bodies that are generally most used; And therefore he provides very large Founts of these, viz. of the Long-Primmer in a small Printing-Houle, Five hundred Pounds weight Romain and Italica, whereof One hundred and fifty Pounds may be Italica. Of the Pica and English, Roman and Italica, Eight, Nine hundred, or a Thousand Pounds weight: when as of other Founts Three or Four hundred Pounds weight is accounted a good Fount: And of the Cannon and Great-Cannon, One hundred Pounds or fomewhat less may ferve his turn; Because the common use of them is to set Titles with.

Besides Letters he Provides Characters of Astronomical Signs, Planets, Aspets, Algebraical Characters, Physical and Chimical Characters, &c. And these of several of the most used Bodies.

He Provides alfo *Flowers* to fet over the Head of a *Page* at the beginning of a Book: But they are now accounted old-fashion, and therefore much out of use. Yet *Wooden-Borders*, if well Drawn, and neatly Cut, may be *Printed* in a Creditable Book, As also, *Wooden*-

ź

Wooden-Letters well Drawn and neatly Cut may be used at the beginning of a Dedication, Preface, Section, &c. Yet instead of Wooden Letters, Capitals Cast in Mettal generally now serves; because but few or good Cutters in Wood appear.

He also provides *Brafs Rules* of about Sixteen Inches long, that the *Compositer* may cut them into fuch Lengths as his Work requires.

In the choice of his Brafs Rules, he examines that they be exactly Letter high; for if they be much too high, they may cut through Paper, Tinpan and Blankets too; And if they be but a little too high, not only the Sholder, or Beard, on either fide them will Print black; but they will bear the Plattin off the Letters that ftand near them, fo that those Letters will not Print at all: And if they be too low, then the Rules themfelves will not Print.

It fometimes happens through the unskilfulnefs of the *Joyner*; (for they commonly, but unproperly, imploy *Joyners* to make them) that a Length fhall be hollow in the middle both on the Face and Foot, and fhall run driving higher and higher towards both ends: Hence it comes to pafs, that when the *Compofiter* cuts a piece of *Rule* to his intended Length, the *Rule* fhall *Print* hard at one end, and the other fhall not *Print* at all; So that he fhall be forced to knock up the foot of the low end, as fhall be fhewn in its proper place.

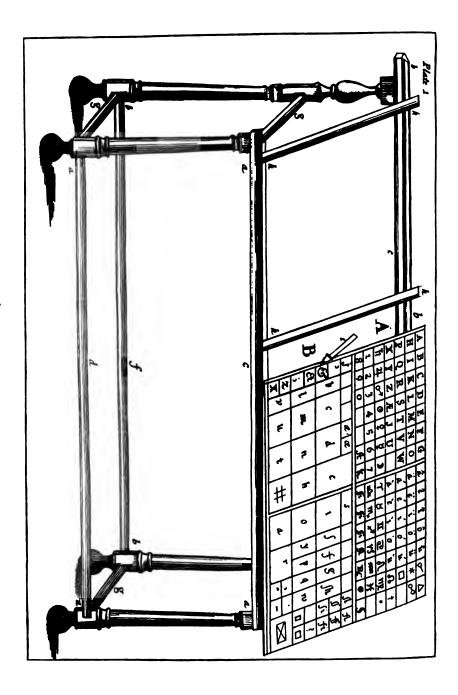
But the careful *Master-Printer* having found that his *Brass Rules* is *Letter* high all the whole Length, will also examine whether it be straight all the whole Length, which he does by applying both the Face



,

.

.



ът		1	TT
N	11 m	h	
τ.	um	υ.	II.

Face and Foot to the furface of the Correcting-flone; And if the Face and Foot comply fo closely with the Correcting-flone, that light cannot be feen between them, he concludes the Bra/s-Rule is ftraight.

Then he examines the Face or Edge of the *Rule*, whether it have an Edge of an equal breadth all the whole Length, and that the Edge be neither too thick nor too fine for his porpose.

He fhould alfo take care that the Bra/s, before it be cut out, be well and skilfully Planish't, nor would that charge be ill bestowd; for it would be faved out of the thickness of the Bra/s that is commonly used: For the Joyners being unskilful in Planishing, buy Neal'd thick Bra/s that the Rule may be strong enough, and so cut it into flips without Hammering, which makes the Rule easily bow any way and stand so, and will never come to so good and smooth an Edge as Planish't Bra/s will. Besides, Bra/s well Planish't will be stiffer and stronger at half the thickness than unplanish't Bra/s will at the whole: As I shall further shew when I come to Exercise upon Mathematical Instrument-making.

§. 3. Of Cafes.

Next he provides Cases. A Pair of Cases is an Upper-Case and a Lower Case.

The Upper Case and the Lower-Case are of an equal length, breadth and depth, viz. Two Foot nine Inches long, One Foot four Inches and an half broad, and about an Inch and a quarter deep, befides the bottom Board; But for fmall Bodied Letters they are made fomewhat shallower; and for great Bodies deeper.

Long-

Long-Primmer and downwards are accounted fmall Bodies; English and upwards are accounted great Bodies.

The conveniencies of a shallow Case is, that the Letters in each Box lye more visible to the last, as being less shadowed by the sides of the Boxes.

The conveniencies of a deep Cafe is, that it will hold a great many *Letters*, fo that a *Compositer* needs not fo often *Deftribute*. 2dly. It is not fo foon *Low*, (as *Compositers* fay when the *Cafe* grows towards empty) and a *Low Cafe* is unconvenient for a *Compositer* to work at, partly becaufe the *Cafe* ftanding fhelving downwards towards them, the *Letters* that are in the *Cafe* tend towards the hither fide of the *Cafe*, and are fhadowed by the hither fide of that *Box* they lye in, fo that they are not fo eafily feen by the Eye, or fo ready to come at with the Fingers, as if they lay in the middle of the *Box*.

These Cases are encompassed about with a Frame about Three quarters of an Inch broad, that the ends of the several partitions may be let into the substance of the Frame: But the hithermost fide of the Frame is about half an Inch higher than the other fides, that when either the Galley or another pair of Cases are set upon them, the bottom edge of the Galley, or of those Cases may stop against that higher Frame, and not flide off.

Both the Upper and the Lower Cafe have a thick Partition about three quarters of an Inch broad, Duff-tail'd into the middle of the upper and under Rail of the Frame. This Partition is made thus broad, that Grooves may be made on either fide of it to receive Numb. II.

ceive the ends of those Partitions that devide the breadth of the *Case*, and also to strengthen the whole *Frame*; for the bottom Board is as well nailed to this thick Partition as to the outer *Frame* of the *Case*.

But the devisions for the feveral Boxes of the Upper and Lower Cafes are not alike: for each half of the whole length of the Upper-Cafe is devided into feven equal parts, as you may fee in Plate 1. at A, and its breadth into feven equal parts, fo that the whole Upper-Cafe is divided into Ninety eight fquare Boxes, whofe fides are all equal to one another.

But the Two halfs of the length of the Lower-Cafe are not thus devided; for each half of the length of the Lower-Cafe is devided into Eight equal parts, and its breadth into Seven; but it is not throughout thus devided neither; for then the Boxes would be all of equal fize: But the Lower-Cafe is devided into four feveral fizes of Boxes, as you may fee in Plate 1. B.

The reafon of these different fizes of Boxes is, That the biggest Boxes may be disposed nearest the Compositers hand, because the English Language, and confequently all English Coppy runs most upon such and such Sorts; so that the Boxes that holds those Sorts ought to be most capacious.

His care in the choice of these *Cases* is, That the Wood they are made of be well-season'd Stuff.

That the Partitions be ftrong, and true let into one another, and that the ends fill up and stand firm in the Grooves of the *Frame* and middle *Rail* of the *Cafe*.

There is an inconvenience that often happens, these thin Partitions, especially if they be made of unseason'd Stuff, viz. as the Stuff dries it shrinks in the Grooves

2*

Grooves of the *Frame*, and fo not only grows loofe, but fometimes ftarts out above the top of the *Frame*. To prevent this inconvenience, I have of late caufed the ends of these thin partitions to be made Male-Duf-tails, broadest on the under side, and have them fitted into Female-Duf-tails in the Frame of the *Cafe*, and middle Railbefore the bottom Boards are nailedon.

That the Partitions be full an English Body thick.

That the Partitions lye close to the bottom of the *Cafe*, that fo the *Letters* flide not through an upper into an under *Box*, when the Papers of the *Boxes* may be worn.

§. 4. Of Frames to fet the Cases on.

Frames are in most Printing-Houses made of thick Deal-board Battens, having their feveral Rails Tennanted into the Stiles: but these forts of Frames are, in respect of their matter (viz. Fir) so weak, and in respect of their substance (viz. little above an Inch thick) so flight, that experience teaches us, when they are even new made, they tremble and totter, and having lasted a little while, the thinness of their Tennants being a little above a quarter of an Inch thick, according to the Rules of Joynery, as I have shewn in Numb. 5. §. 17. They Craze, their Tennants break, or Mortess so fplit, and put the Master-Printer to a fresh Charge.

It is rationally to be imagined that the Frames (hould be defigned to laft as long as the Printing house; and therefore our Master-Printer ought to take care that they be made of matter strong enough, and of substrance big enough to do the Service they are intended for;



for; that they stand substantial and firm in their place, so as a small Jostle against them shake them not, which often reiterated weakens the *Frame-work*, and at that present is subject to shake the *Letter* in the *Galley* down.

I fhall not offer to impose Rules upon any here, especially fince I have no Authority from Prescript or Custom; yet I shall set down the Scantlings that I my self thought fit to use on this occasion. A Delineation of the *Frames* are in Plate 1. at C.

a a a a The Fore-Rails. b b b b The Hind-Rails. c The Top Fore-Rail. d The Bottom-Fore-Rail. e The Top Hind-Rail. f The Bottom Hind-Rail. g g g g The End-Rail. h h h h Crofs-Bearers.

I made the *Rails* and *Stiles* of well-feafoned fine Oak, clean, (that is free from Knots and Shakes) the Stiles and Rails two Inches and an half fquare, the Top and Bottom Fore-Rails and the Bottom Hind-Rail four Foot three Inches long, befides their Tennants; And the Top Hind Rail five Foot three Inches long. The two Fore-Rails and Bottom Hind-Rail had Iron Female Screws let into them, which, through an hole made in the Stiles, received a Male-Screw with a long fhank, and a Sholder at the end of it to forew them tight and firm together, even as the Rails of a Bed/ted are forewed into the Morteffes of a Bed-Poft. Each

Digitized by Google

Each Back Stile was four Foot one Inch and an half high befides their Tennants, and each Fore-Stile three Foot three Inches high, each Fore and Back-Stile had two Rails one Foot feven Inches long, befides their Tennants Tennanted and Pin'd into them, becaufe not intended to be taken affunder.

It must be confidered, that the *Fore files* be of a convenient height for the pitch of an ordinary Man to stand and work at, which the heighth aforesaid is; And that the *Hind stiles* be so much higher than the *Fore-stiles*, that when the *Cross-Bearers* are laid upon the upper *Fore* and *Hind-Rail*, and the *Cases* laid on them, the *Cases* may have a convenient declivity from the upper fide the *Upper-Case*, to the lower fide the *Lower-Case*.

The Reafon of this declivity is, becaufe the *Cafes* ftanding thus before the Workman, the farther *Boxes* of the *Upper-Cafe* are more ready and easie to come at, than if they lay flat; they being in this position formewhat nearer the hand, and the *Letters* in those *Boxes* formewhat easier feen.

If the Workman prove taller than Ordinary, he lays another or two pair of *Cafes* under the *Cafes* he uses, to mount them: If the Workman be short, as Lads, *Sc.* He lays a *Paper-board* (or sometimes two) on the floor by the Fore-side of the *Frame*, and standing to work on it, mounts himself.

The Bearers are made of Slit-Deal, about two Inches broad, and fo long as to reach from the Fore-Rail through the Upper-Rail, and are let in, fo as to lye even with the fuperficies of the Fore and Hind-Rail, and at fuch a diffance on both the Rails, as you may fee in the Figure. On

24

Digitized by Google

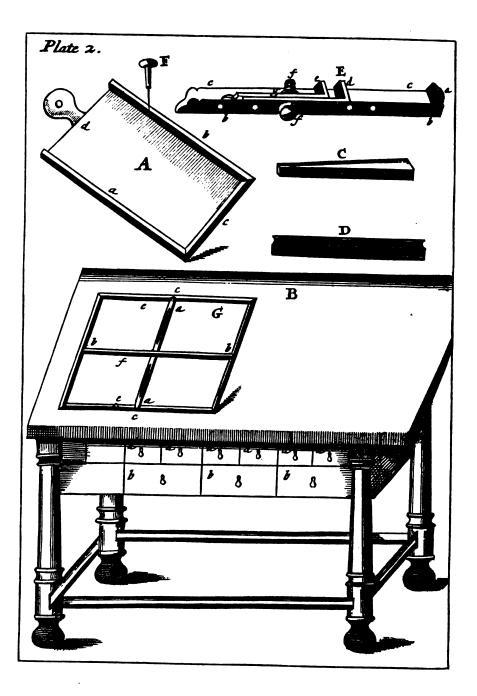
Digitized by Google

• .

.

.

.



Digitized by Google

÷

Į.

Numb.	I	I	
-------	---	---	--

On the Superficies of the Fore-Rail, even with its Fore-Edge is nailed a fmall *Riglet* about half an Inch high, and a quarter and half quarter of an Inch thick, that the *Cafes* fet on the *Frame* having the aforefaid declivity, may by it be ftop't from fliding off.

§. 5. Of the Galley.

Our Master-Printer is also to provide Galleys of different fizes, That the Compositer may be fuited with fmall ones when he Composes fmall Pages, and with great ones for great Pages.

The Galley is marked A in Plate 2.

a b c The Sides or Frame of the Galley. d The Slice.

These Galleys are commonly made of two flat Wain/cot Boards, each about a quarter and half quarter of an Inch thick, the uppermoft to flide in Grooves of the Frame, close down to the undermost, though for small Pages a single Board with two sides for the Frame may ferve well enough: Those Wainfcot Boards are an Oblong Square, having its length longer than its breadth, even as the form of a Page The three Sides of the Frame are fixed fast hath. and fquare down on the upper Plain of the undermost Board, to stand about three fifth parts of the height of the Letter above the fuperficies of the Slice. The Sides of the Frame must be broad enough to admit of a pretty many good ftrong Oaken Pins along the the Sides, to be drove hard into the Bottom Board, and almost quite through the Sides of the Frame, that the Frame may be firmly fixed to it: But by no means must they be Glewed on to the Bottom Board, because the *Compositer* may sometimes have occasion to wet the *Page* in the *Galley*, and then (the *Galley* standing allope upon the *Case*) the Water will solution between the fides of the Frame, and under Board, and quickly loofen it.

§. 6. Of the Correcting-stone.

The Correcting-Stone marked B in Plate 2. is made of Marble, Purbeck, or any other Stone that may be made flat and fmooth: But yet the harder the Stone is the better; wherefore Marble is more preferable than Purbeck. First, Because it is a more compact Stone, having fewer and smaller Pores in it than Purbeck. And Secondly, because it is harder, and therefore less subject to be prick'd with the corners of a Chase, if through careless (as it stone) happens) it be pitch'd on the Face of the Stone.

It is neceffary to have it capacious, viz. large enough to hold two Chafes and more, that the Compofiter may fometimes for his convenience, fet fome Pages by on it ready to Impose, though two Chases lye on the Stone: Therefore a Stone of about Four Foot and an half long, and Two Foot broad is a convenient fize for the generality of Work.

This Stone is to be laid upon a ftrong Oaken-wood Frame, made like the Frame of a common Table, fo high, that the Face of the Stone may lye about three Foot

۱

NT	1	TT
N	umb.	11.

Foot and an Inch above the Floor: And under the upper Rail of the Frame may be fitted a Row or two of Draw-Boxes, as at *a a a a a a a* and *b b b* on each of its longeft Sides to hold *Flowers*, *Bra/s-Rules*, *Braces*, *Quotations*, fmall *Scabbords*, &c.

§. 7. Of Letter-Boards, and Paper-Boards.

Letter-Boards are Oblong Squares, about two Foot long, eighteen Inches broad, and an Inch and a quarter thick. They ought to be made of clean and well-feafon'd Stuff, and all of one piece: Their upperfide is to be Plained very flat and fmooth, and their under-fide is Clamped with pieces about two Inches fquare, and within about four Inches of either end, as well to keep them from Warping, as to bear them off the Ground or any other Flat they stand on, that the Fingers of the Compositer may come at the bottom of the Board to remove it whither he will: They are commonly made of Fir, though not fo thick as I have mentioned, or all of one Piece: Deal-Boards of this breadth may ferve to make them of; but Joyners commonly put Master-Printers off with ordinary Deal-Boards, which not being broad enough, they joyn two together; for which cause they frequently shrink, fo as the joynt comes assure, and the Board becomes useles, unless it be to serve for a Paper-Board afterwards: For fmall and thin Letters will, when the Form is open, drop through, fo as the Compositer cannot use the Board.

I us'd to make them of Sugar-Cheft; That Stuff being commonly well-feafon'd, by the long lying of the Sugar Sugar in it, and is befides a fine hard Wood, and therefore lefs fubject to be injured by the end of the Shooting-Stick when a Form is Unlocking.

Paper-Boards are made just like the Letter-Boards, though feldom so large, unless for great Work: Nor need such strict care be taken in making them so exactly smooth: their Office being only to set Heaps of Paper on, and to Press the Paper with.

§. 8. Of Furniture, Quoyns, Scabbord, &c.

By Furniture is meant the Head-sticks, Foot-sticks, Side-sticks, Gutter-sticks, Riglets, Scabbords and Quoyns.

Head flicks and all other Furniture, except Scabbord, are made of dry Wainfcot, that they may not fhrink when the Form flands by; They are Quadrat high, ftraight, and of an equal thickness all the length: They are made of several thickness for several Works, viz. from a Brevier which serves for some Quarto's to fix or eight Pica thick, which is many times us'd to Folio's: And many of the Head-flicks may also serve to make Inner Side-flicks of; for the Master Printer provides them of lengths long enough for the Compositer to cut to convenient Scantlins or Lengths, they being commonly about a Yard long when they come from the Joyners. And Note, that the Head and Side-flicks are called Riglets, if they exceed not an English thick.

Outer Side-flicks and Foot-flicks marked C in Plate 2. are of the fame heighth of the Head-flicks, viz. Quadrat high, and are by the Joyner cut to the given length, and to the breadth of the particular Pages that that are to be Imposed: The Side-sticks are placed against the outer fide of the Page, and the Foot-sticks against the foot or bottom of the Page: The outer fides of these Side and Foot-sticks are bevil'd or floped from the further to the hither end.

Gutter-flicks marked D in Plate 2. are as the former, Quadrat high, and are used to set between Pages on either fide the Crosses, as in Octavo's, Twelves, Sixteens, and Forms upwards; They are made of an equal thickness their whole length, like Headflicks; but they have a Groove, or Gutter laid on the upper fide of them, as well that the Water may drain away when the Form is Washed or Rinced, as that they should not Print, when through the tenderness of the Tinpan, the Plattin presses it and the Paper lower than ordinary.

Scabbord is that fort of Scale commonly fold by fome *Iron-mongers* in Bundles; And of which, the Scabbords for Swords are made: The Compositer cuts it Quadrat high, and to his Length.

The Mafter-Printer is to provide both Thick and Thin Scabbord, that the Compositer may use either when different Bodied Letter happens in a Page, to justifie the Page to a true length; And also that the Pressman may chuse Thick or Thin to make truer Register, as shall be shewed in proper place.

Quoyns are also Quadrat high, and have one of their fides Bevil'd away to comply with the Bevil of the Side and Foot-flicks; they are of different Lengths, and different Breadths: The great Quoyns about three Inches fquare, except the Bevil on one fide as aforefaid; and these fizes deminish downwards to to an Inch and an half in length, and half an Inch in breadth.

Of these *Quoyns* our *Master-Printer* provides several hundreds, and should provide them of at the least ten different Breadths between the aforesaid fizes, that the *Compositer* may chuse such as will best fit the *Chase* and *Furniture*.

The Office of these *Quoyns* are to *Lock* up the *Form*, viz. to wedge it up (by force of a *Mallet* and *Shooting-flick*) fo close together, both on the fides and between Head and Foot of the *Page*, that every *Letter* bearing hard against every next *Letter*, the whole *Form* may Rife; as shall be shewed hereafter.

Their farther Office is to make Register at the Press.

 9. ¶. 1. Of the Mallet, Shooting-flick and Dreffing-Block, Composing-flicks, Bodkin, and Chase. Sc.

Printers Mallets have a Cilindrick Head, and a round Handle; The Head fomewhat bigger, and the Handle fomewhat longer than those Joyners commonly use; Yet neither shape or size different for any reason to be given: But only a Custom always used to have them so. The Head is commonly made of Beech.

¶. 2. *Of*

Digitized by Google

¶. 2. Of the Shooting-flick.

The Shooting-flick must be made of Box, which Wood being very hard, and withal tough, will best and longest endure the knocking against the Quoyns. Its shape is a perfect Wedge about fix Inches long, and its thicker end two Inches broad, and an Inch and an half thick; and its thin end about an Inch and an half broad, and half an Inch thick.

¶. 3. Of the Dreffing-Block.

The Dreffing-Block should be made of Pear-tree, Because it is a soft wood, and therefore less subject to injure the Face of the Letter; it is commonly about three Inches square, and an Inch high. Its Office is to run over the Face of the Form, and whilst it is thus running over, to be gently knock't upon with the Head of the Shooting stick, that such Letters as may chance to stand up higher than the rest may be pressed down.

Our *Master-Printer* must also provide a pair of *Sheers*, such as *Taylors* use, for the cutting of *Brass-Rules*, *Scabbords*, &c.

A large Spunge or two, or more, he must also provide, one for the Compositers use, and for every Press one.

Pretty fine *Packthread* to tye up *Pages* with; But this is often chofen (or at leaft directed) by the *Compofiter*, either finer or courfer, according to the great or fmall *Letter* he works upon.

¶. 4. Of

Digitized by Google

31

¶. 4. Of the Composing-stick.

Though every Compositer by Custom is to provide himself a Composing-stick, yet our Master-Printer ought to furnish his House with these Tools also, and such a number of them as is fuitable to the fize of his Houfe; Because we will suppose our Master-Printer intends to keep fome Apprentices, and they, unless by contract or courtefie, are not used to provide themselves Compofing-flicks: And befides, when feveral Compositers work upon the fame Book, their Meafures are all fet alike, and their Titles by reason of Notes or Quotations broader than their common Measure, So that a Compofing-flick is kept on purpose for the Titles, which must therefore be common to all the Compositers that work upon that Work; And no one of them is obliged to provide a Composing-flick in common for them all: Therefore it becomes our Master-Printers task to provide them.

It is delineated in Plate 2. at E.

a The Head. b b The Bottom. c c The Back. d The lower Sliding-Measure, or Cheek. e The upper Sliding-Measure, or Cheek. f f The Male-Screw. g The Female-Screw.

These Composing-flicks are made of Iron Plate about the thickness of a thin Scabbord, and about ten Inches



Numb. III.

Inches long doubled up fquare; fo as the Bottom may be half an Inch and half a quarter broad, and the Back about an whole Inch broad. On the further end of this Iron Plate thus doubled up, as at *a* is Soldered on an Iron Head about a Long-Primmer thick; But hath all its outer edges Bafil'd and Fil'd away into a Molding: This Iron Head must be fo let into the Plate, and Soldered on to it, that it may ftand truly fquare with the bottom, and alfo truly square with the Back, which may be known by applying the outer fides of a fquare to the Back and Bottom; as I shewed, Numb. 3. Fol. 38, 39. About two Inches from the Head, in the Bottom, is begun a row of round holes about an Inch affunder, to receive the fhank of the *Male-Screw* that fcrews the Sliding Measures fast down to the Bottom; fo that the Sliding-Measures may be set nearer or further from the Head, as the Measure of a Page may require.

The lower Sliding-Measure marked d is an Iron Plate a thick Scabbord thick, and of the Breadth of the infide of the Bottom; It is about four Inches long, and in its middle hath a Groove through it within half an Inch of the Fore-end, and three quarters of an Inch of the hinder end. This Groove is fo wide all the way, that it may receive the Shank of the Screw. On the Fore-end of this Plate stands square upright another Iron Head about a Brevier thick, and reaches so high as the top of the Back.

The upper *Sliding-Meafure* is made just like the lower, only it is about three quarters of an Inch shorter.

Between

3

Digitized by Google

Sect. IX.

Between the fetwo Sliding-Meafures, Marginal Notes are Composed to any Width.

Compositers commonly examine the Truth of their Stick by applying the head of the Sliding-Measure to the infide of the Head of the Stick; and if they comply, they think they are square and true made: But this Rule only holds when the Head it self is square. But if it be not, 'tis easy to file the Sliding-Measures to comply with them: Therefore, as aforesaid, the square is the only way to examine them by.

¶. 5. Of the Bodkin.

The Bodkin is delineated in Plate 2. at F Its Blade is made of Steel, and well tempered, its fhape is round, and ftands about two Inches without the Shank of the Handle. The Handle is turned of foft wood as Alder, Maple, &c. that when Compositers knock the Head of the Bodkin upon the Face of a Single Letter when it ftands too high, it may not batter the Face.

¶. 6. Of Chafes, marked G on the Correcting-Stone, Plate 2.

A Chafe is an Iron Frame about two and twenty Inches long, eighteen Inches broad, and half Inch half quarter thick; and the breadth of Iron on every fide is three quarters of an Inch: But an whole Inch is much better, becaufe ftronger. All its fides muft ftand exactly fquare to each other; And when it is laid on the Correcting-Stone it muft lye exactly flat, viz.



Numb. III.

viz. equally bearing on all its fides and Angles: The outfide and infide muft be Filed ftraight and fmooth. It hath two *Croffes* belonging to it, viz. A Short-Crofs marked a a and a Long-Crofs marked b b: Thefe two *Croffes* have on each end a Male Duftail Filed Bevil away from the under to the upper fide of the *Crofs*, fo that the under fide of the Duftail is narrower than the upper fide of the Duftail. Thefe Male-Duftails are fitted into Female-Duftails, Filed in the infide of the *Chafe*, which are alfo wider on the upper fide of the *Crofs* for the *Chafe* than on the under fide; becaufe the upper fide of the *Crofs* for th

The Short-Cross is Duftail'd in as aforefaid, just in the middle of the Chafe as at c c, and the Long-Crofs in the middle of the other fides the Cha/e, as at d d. The Short-Cross is alfo Duftail'd into Female-Duftails, made as aforefaid, about three Inches and an half from the middle, as at e e: So that the Short Cross may be put into either of the Female-Duftails as occasion The middle of these two Croffes are Filed ferves. or notched half way through, one on its upper, the other on its under fide to let into one another, viz. the Short-Cro/s is Filed from the upper towards the under fide half way, and the Long-Cro/s is Filed from the lower towards the upper-fide half way: The Croffes are also thus let into each other, where they meet at f, when the Short-Crofs is laid into the other Female-Duftails fitted to it at e e.

In the middle, between the two edges of the upper fide of the Short-Cros, is made two Grooves parallel rallel to the fides of the *Cro/s*, beginning at about two Inches from each end, and ending at about feven Inches from each end: It is made about half an Inch deep all the way, and about a quarter of an Inch broad, that the *Points* may fall into them. The *Short-Crofs* is about three quarters of an Inch thick, and the *Long Crofs* about half that thicknefs. All their fides muft be Fil'd ftraight and fmooth, and they muft be all the way of an equal thicknefs.

Hithertoour Master-Printer hathprovided Materials and Implements only for the Compositers use; But he must provide Machines and Tools for the Pressmans to use too: which (because I am loath to discourage my Customers with a swelling price at the first reviving of these Papers) I shall (though against my interest) leave for the subject of the next succeeding Exercises.

ADVERTISEMENTS.

THE first Volumne of Mechanick Exercises, Treating of the Smiths, the Joyners, the Carpenters, and the Turners Trades, containing 37 sheets, and 18 Copper Cuts, are to be had by the Author. Joseph Moxon. Price 9 s. 3 d. in Quires.

The first Volumne of the Monthly Collection of Letters for Improvement of Husbandry and Trade, containing Twenty four Sheets with an Index, is now finished, and the second is carrying on:

By John Haughton, Fellow of the Royal Society.



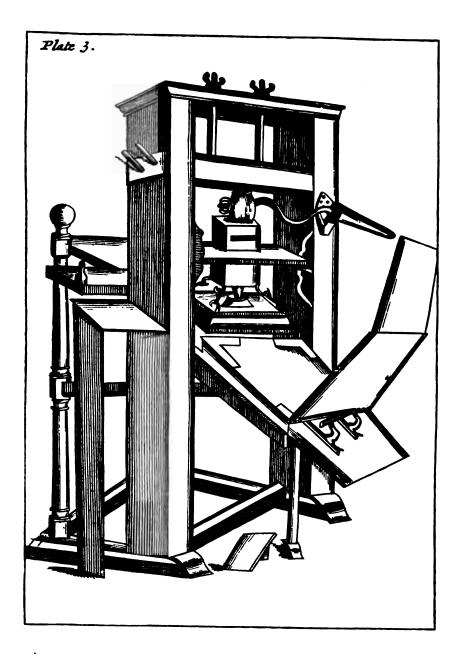
٠

3*

•

ζ,

i,



.

MECHANICK EXERCISES:

Or, the Doctrine of



Applied to the Art of

Þinting.

§. 10. Of the Prefs.

Here are two forts of *Preffes* in ufe, viz. the old fashion and the new fashion; The old fashion is generally used here in *England*; but I think for no other reason, than because many *Prefs-men* have scarce Reason enough to distinguish between an excellently improved Invention, and a make-shift flovenly contrivance, practiced in the minority of this Art.

The New-fashion'd *Preffes* are used generally throughout all the *Low-Countries*; yet because the OldOld-fashion'd *Preffes* are used here in *England* (and for no other Reason) I have in Plate 3. given you a delineation of them; But though I give you a draft of them; yet the demensions of every particular Member I shall omit, referring those that think it worth their while, to the *Joyners* and *Smiths* that work to *Printers*: But I shall give a full description of the New-fashion'd *Prefs*, because it is not well known here in *England*; and if possible, I would for Publick benefit introduce it.

But before I proceed, I think it not amifs to let you know who was the Inventer of this New-fafhion'd *Prefs*, accounting my felf fo much oblig'd to his Ingeniety for the curiofity of this contrivance, that fhould I pass by this oppertunity without nameing him, I fhould be injurious to his Memory.

It was Willem Jansen Blaew of Amsterdam: a Man as well famous for good and great Printing, as for his many Astronomical and Geographical exhibitions to the World. In his Youth he was bred up to Joynery, and having learn'd his Trade, betook himself (according to the mode of Holland) to Travel, and his fortune leading him to Denmark, when the noble Tycho Brahe was about setting up his Aftronomical Ob-' fervatory, was entertain'd into his fervice for the making his Mathematical-Inftruments to Obferve withal; in which Inftrument-making he fhew'd himfelf fo intelligent and curious, that according to the general report of many of his perfonal acquaintance, all or most of the Syderal Observations set forth in Tycho's name, he was intrusted to make, as well as the Instruments.

And

Sect. X.

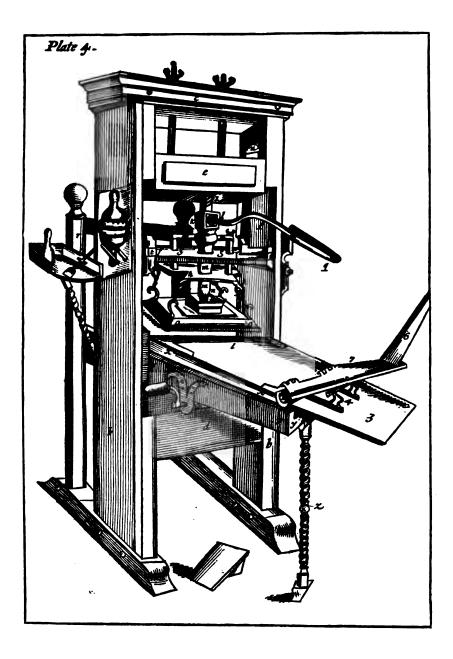
Digitized by Google



•

.

.



Numb. IV.

And before these Observations were publish'd to the World, Tycho, to gratify Blaew, gave him the Copies of them, with which he came away to Amfer dam, and betook himself to the making of Globes, according to those Observations. But as his Trade increased, he found it necessary to deal in Geographical Maps and Books alfo, and grew fo curious in Engraving, that many of his best Globes and Maps were Engraved by his own Hands; and by his conversation in Printing of Books at other Printing-houses, got fuch in-fight in this Art, that he fet up a *Printing-house* of And now finding inconveniencies in the his own. obfolete Invention of the Pre/s, He contrived a remedy to every inconvenience, and fabricated nine of these New-fashioned Press, set them all on a row in his Printing-house, and call'd each Press by the name of one of the Mules.

This fhort Hiftory of this excellent Man is, I confess forraign to my Title; But I hope my Reader will excuse the digreffion, confidering it tends only to the commemoration of a Person that hath deferved well of Posterity, and whose worth without this small Monument, might else perhaps have slid into Oblivion.

The *Prefs* is a Machine confifting of many Members; it is delineated in Plate 4.

a a The Feet.

b b The Cheeks.

- c The Cap.
- d The Winter.
- e The Head.
- f The Till.

g g The

g g The Hose. In the Cross-Iron of which, encompassing the Spindle, is the Garter. h h h h The Hooks on the Hose the Plattin hangs on. i k l m n The Spindle. i Part of the Worm below the Head, whose upper part lies in the Nut in the Head. k l The Eye of the Spindle.

m The Shank of the Spindle.

n The Toe of the Spindle.

o o o o The Plattin tyed on the Hooks of the Hofe.

p The Bar.

q The Handle of the Bar.

rr The Hind-Pofts.

s s The Hind-Rails.

t t The Wedges of the Till.

u u The Mortesses of the Cheeks, in which the Tennants of the Head plays.

x x x x y y The Carriage.

x x x x The outer Frame of the Carriage.

y y The Wooden-Ribs on which the Iron-Ribs are faitned.

z The Stay of the Carriage, or the Stay.

1. The Coffin.

2. The Gutter.

3. The Planck.

4. The Gallows.

5. The Tinpans.

6. The Frisket.

7. The Points.

8. The Point-Screws.

All these several Members, by their Matter, Form and Position, do particularly contribute such an affistance fistance to the whole Machine, that it becomes an Engine managable and proper for its intended purpose.

But because the smallness of this altogether-Draft may obscure the plain appearance of many of these Parts; Therefore I shall give you a more particular description, and large delineation of every Member in the *Prefs*: And first of the Wooden work: Where, *Note*, that all the Fram'd Wooden-work of a *Prefs* is made of Good, Fine, Clean, Well-feason'd Oak.

¶. 1. Of the Feet.

The Feet (marked a a in Plate 5.) are two Foot nine Inches and an half long, five Inches deep; and fix Inches broad, and have their out-fides Tryed to a true fquare, as was taught, Numb. 5. §. 15. It hath (for ornament fake) its two ends bevil'd away in a Molding, from its upper-fide to its lower, about four Inches within the ends; about four Inches and three quarters within each end of each Foot is made in the middle of the Breadth of the upper-fide of the Foot a Mortefs two Inches wide, to receive the Tennants of the lower-end of the Cheek, and the Tennant of the lower end of the Hind-Poft: The Mortefs for the Cheek is eight Inches long, viz. the Breadth of the Cheek: And the Mortefs for the Hind-Poft is four Inches long, viz. the fquare of the Hind-Poft.

¶. 2. Of the Cheeks.

The Cheeks (marked b b in Plate 5) are five Foot and ten Inches long (befides the Tennants of the top and and bottom) eight Inches broad, and four Inches and an half thick. All its Sides are tryed fquare to one another. It hath a *Tennant* at either end, its lower *Tennant* marked *a* to enter the Fore-end of the Foot, runs through the middle of the Breadth of the *Cheek*, which therefore is made to fit the Mortefs in the *Foot*, and is about four Inches long, and therefore reaches within an Inch of the bottom of the *Foot*; But the *Tennant* at the upper end of the *Cheek*, and therefore can have but four Inches and an half of Breadth, and its thicknefs is two Inches, Its length is four Inches; fo that it reaches into the Mortefs in the *Cap*, within half an Inch of the Top.

In the lower-end-*Tennant* is two holes bored, within an Inch and an half of either fide, and within an Inch and an half of the Sholder, with a three quarter Inch *Augure*, to be pin'd into the *Feet* with an Iron Pin.

In the middle of the upper *Tennant*, and within an Inch and an half of the Sholder, is bored another hole, to Pin the *Tennant* into the *Cap*, also with an Iron Pin.

Between b c two Foot and half an Inch, and three Foot seven Inches of the Bottom Sholder of the *Tennant, viz.* from the top of the *Winter* to the under Sholder the *Till* rest upon, is cut flat away into the thickness of the *Cheek*, three Inches in the Inside of the *Cheek*; so that in that place the *Cheek* remains but an Inch and an half thick: And the *Cheeks* are thus widened in this place, as well because the Dustail *Tennants* of the *Winter* may go in between them, as alfo fo that the Carriage and Coffin may be made the wider.

Even with the lower Sholder of this flat cuttingin, is made a Duftail Mortefs as at *d*, to reach eight Inches and an half, *viz*. the depth of the *Winter* below the faid Sholder. This Mortefs is three Inches wide on the infide the *Cheek*, and three Inches deep; But towards the infide the *Cheek*, the Mortefs widens in a ftraight line from the faid three Inches to five Inches, and fo becomes a Duftail Mortefs. Into this Duftail Mortefs is fitted a Duftail *Tennant*, made at each end of the *Winter*.

Two Inches above the aforefaid Cutting-in, is another cutting-in of the fame depth, from the Infide the *Cheek* as at *e*. This cutting-in is but one Inch broad at the farther fide the *Cheek*, and an Inch and a quarter on the hither fide the *Cheek*. The under fide of this Cutting-in, is ftraight through the *Cheek*, *viz.* Square to the fides of the *Cheek*: But the upper fide of this Cutting-in, is not fquare through the *Cheeks*, But (as aforefaid) is one quarter of an Inch higher on the fore-fide the *Cheek* than it is on the further fide; So that a Wedge of an Inch at one end, and an Inch and a quarter at the other end may fill this Cutting-in.

At an Inch within either fide the *Cheek*, and an Inch below this Cutting-in, as at f f, is made a fmall Mortefs an Inch and an half wide, to which two *Tennants* muft be fitted at the ends of the *Till*, fo that the *Tennants* of the *Till* being flid in through the Cutting-in aforefaid, may fall into these Mortess, and a Wedge being made fit to the Cutting-in, may prefs upon the *Tennants* of the *Till*, and force it down to keep it fteddy in its place. Here Here we fee remains a fquare Sholder or fubftance of Wood between two Cuttings-in; But the under corner of this fquare Sholder is for Ornament-fake Bevil'd away and wrought into an Ogee.

At two Inches above the laft Cutting-in, is another Cutting-in, but this Cutting-in goes not quite through the breadth of the *Cheek*, but ftops at an Inch and an half within the further fide the *Cheek*; So that above the *Till* and its *Wedge* is another Sholder or fubftance of Wood, whose upper Corner is also Bevil'd away, and wrought to a Molding as the former.

The laft Cutting-in is marked g, and is eight Inches and a quarter above the Sholder of the *Till*, that it may eafily contain the depth of the *Head*; The fubftance remaining is marked h. This Cutting-in is made as deep into the thicknefs of the *Cheek* as the former Cuttings-in are, viz. three Inches; and the reafon the *Cheek* is cut-in here, is, that the *Cheeks* may be wide enough in this place to receive the *Head*, and its *Tennants*, without un-doing the *Cap* and *Winter*.

Just above this Cutting-in is made a square Mortes in the middle of the *Cheek*, as at *i*, it is eight Inches long, and two Inches and an half wide, for the *Tennant* of the *Head* to play in.

Upon the fore-fide of the *Cheek* is (for Ornament fake) laid a Molding through the whole length of the *Cheek* (a fquare at the Top and Bottom an Inch deep excepted) it is laid on the outer fide, and therefore can be but an Inch broad; Becaufe the Cuttingsin on the infide leaves the fubftance of Stuff but an Inch



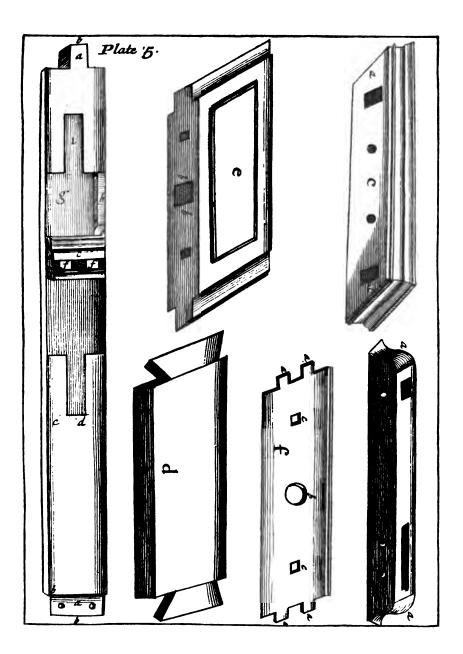
.

.

4

•

ł



Printing.

Inch and an half thick, and fhould the Moldings be made broader, it would be interrupted in the feveral Cuttings in, or elfe a fquare of a quarter of an Inch on either fide the Molding could not be allowed, which would be ungraceful.

¶. 3. Of the Cap marked c in Plate 5.

The Cap is three Foot and one Inch long, four Inches and an half deep, and nine Inches and an half broad; But its fore-fide is cut away underneath to eight Inches, Viz. the breadth of the Cheeks. Three quarters of an Inch above the bottom of the Cap, is a fmall Facia, which stands even with the thickness of the Cheeks; Half an Inch above that a Bead-Molding, projecting half an Inch over the Facia. Two Inches above that a broad Facia, also even with the thickness of the Cheeks; and an Inch and a quarter above that is the upper Molding made projecting an Inch and an half over the two Facia's aforesaid, and the thickness of the Cheeks.

Each end of the *Cap* projects three Inches quarter and half quarter over the *Cheeks*, partly for Ornament, but more especially that substance may be left on either end beyond the Mortesses in the *Cap*; and these two ends have the same Molding laid on them that the fore-fide of the *Cap* hath.

Within two Inches and half quarter of either end, on the under-fide the *Cap* is made a fquare Mortefs two Inches wide, and four Inches and an half long, *viz.* the thicknefs of the *Cheek* inwards, as at *a*, to receive the Top *Tennants* of the *Cheeks*; which Top *Tennants*

45

Digitized by Google

Tennants are with an Iron Pin (made tapering of about three quarters of an Inch thick) pin'd into the Mortess of the Cap, to keep the Cheeks steddy in their position.

¶. 4. Of the Winter marked d in Plate 5.

The Length of the Winter befides the Tennants, is one Foot nine Inches and one quarter of an Inch; The Breadth of the Winter eight Inches, viz. the Breadth of the Cheek, and its depth nine Inches; all its fides are tryed fquare; But its two ends hath each a Duftail-Tennant made through the whole depth of the Winter, to fit and fall into the Duftail Morteffes made in the Cheeks: Thefe Duftail-Tennants are intended to do the Office of a Summer, Becaufe the fpreading of the ends of thefe two Tennants into the fpreading of the Morteffes in the Cheeks, keeps the two Cheeks in a due diftance, and hinders them from flying affunder.

But yet I think it very convenient to have a Summer alfo, the more firmly and furer to keep the Cheeks together; This Summer is only a Rail Tennanted, and let into Morteffes made in the infide of the Cheeks, and Screwed to them as the Rails defcribed, Numb. 15. §. 4. are Screwed into the Stiles of the Cafe-Frame; Its depth four Inches and an half, and its breadth eight Inches, viz, the breadth of the Cheeks.

¶. 5. Of

¶. 5. Of the Head marked e in Plate 5.

The length of the *Head* befides the *Tennant* at either end, is one Foot nine Inches and one quarter of an Inch; The breadth eight Inches and an half, and its depth eight Inches. The Top, Bottom and Hind-fides are tryed Square, but the forefide projects. half an Inch over the Range of the fore-fides of the *Cheeks*; in which Projecture is cut a Table with a hollow Molding about it, two Inches diftant from all the fides of the fore-fide of the *Head*: Its *Tennants* are three Inches Broad, and are cut down at either end, from the top to the bottom of the *Head*, and made fit to the Mortefles in the *Cheeks*, that they may flide tight, and yet play in them.

In the under-fide of the *Head* is cut a fquare Hole, (as at a,) about four Inches square, and three Inches and an half deep, into which the *Bra/s-Nut* is to be fitted: And to keep this Nut in its place (left the weight of it fhould make it fall out) is made on either fide the fquare hole, at about half an Inch diftance from it, (as at b b) a square Hole quite through the Top and Bottom of the Head about three quarters of an Inch wide; and into this square Hole is fitted a square piece of Iron to reach quite through the *Head*, having at its underend a Hook turned fquare to clafpe upon the underfide of the Nut; and on its upper-end a Male-Screw reaching about an Inch above the upper-fide of the Head, which by the help of a Female-fcrew made in an Iron Nut, with Ears to it to turn it about draws the Cla/p at the bottom of the Iron Shank clofe close against the Nut, and so keeps it from falling out.

In the middle of the wide fquare Hole that the *Nut* is let into, is bored a round Hole through the top of the *Head*, of about three quarters of an Inch wide, for the *Prefs-man* to pour *Oyl* in at fo oft as the *Nut* and *Spindle* fhall want *Oyling*.

At three Inches from either end of the *Head* (as at c c) is bored a Hole quite through the top and bottom of the *Head*, which holes have their under ends fquar'd about two Inches upwards, and these fquares are made so wide as to receive a square Bar of Iron three quarters of an Inch square; But the other part of these Holes remain round: Into these Holes two Irons are fitted called the *Screws*.

The Shanks of these Screws are made so long as to reach through the *Head* and through the *Cap*: At the upper-end of these Shanks is made Male-screws, and to these Male-screws, Iron Female-screws are fitted with two Ears to twist them the easier about.

So much of these Iron Shanks as are to lye in the fquare Hole of the *Head* aforesaid, are also squared to fit those square Holes, that when they are fitted and put into the Holes in the *Head*; they may not twift about.

To the lower-ends of these Iron-Shanks are made two Square, Flat Heads, which are let into and buried in the under-fide of the *Head*; And upon the Sholders of those two Flat Heads, rests the weight of the *Head* of the *Prefs*; And by the *Screws* at the Upper-end of the Shanks are hung upon the upper-fide of the *Cap*, and Screwed up or let down as occasion requires.

¶. 6. Of

Digitized by Google



•

-

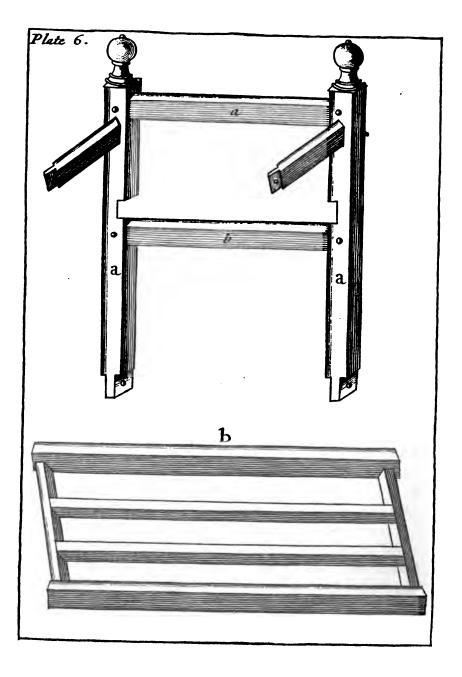
.

.

.

~

.



¶. 6. Of the Till, marked f in Plate 5.

The *Till* is a Board about one Inch thick, and is as the *Head* and *Winter*, one Foot nine Inches and a quarter long, befides the *Tennants* at either end; Its Breadth is the Breadth of the *Cheeks*, viz. eight Inches; It hath two *Tennants* at either end as at $a \ a \ a \ a$, each of them about an Inch and an half long, and an Inch and an half broad, and are made at an Inch diftance from the fore and Back-fide, fo that a fpace of two Inches is contained in the middle of the ends between the two *Tennants*; thefe *Tennants* are to be laid in the Morteffes in the *Cheeks* delineated at f f in Plate 5. and defcribed in this §. 10. \P . 2.

In its middle it hath a round Hole about two Inches and an half wide, as at *b*, for the Shank of the *Spindle* to pass through.

At feven Inches and a quarter from either end, and in the middle between the Fore and Back-fide, is made two fquare Holes through the Till, as at c c, for the Iron Hofe to pass through.

¶. 7. Of the Hind-Posts marked a a in Plate 6.

At one Foot diftance from the Hind-fides of the Cheeks are placed upright two Hind-Posts, they are three Foot and four Inches long befides the Tennants, which Tennants are to be placed in the Morteffes in the hinder ends of the Feet; Their thickness is four Inches on every fide, and every fide is tryed square; But But within eight Inches of the top is turned a round Ball with a Button on it, and a Neck under it, and under that Neck a straight Plinth or Base: This turn'd work on the top is only for Ornament sake.

There are fix *Rails* fitted into these *Hind-Posts*, two behind marked *a b*, one of them standing with its upper fide at two Inches below the turned Work, the other having its upper-fide lying level with the upper-fide of the *Winter*.

These two *Rails* are each of them *Tennanted* at either end, and are made so long, that the out-fides of the *Hind-Posts* may stand Range or even with the outer-fides of the *Cheeks*; These *Tennants* at either end are let into Mortesses made in the in-fides of the *Hind-Posts*, and Pin'd up with half Inch wooden Pins, Glewed in, as was shewn Vol. 1. *Numb.5*. §. 17. Because the two *Hind-Posts* need not be separated for any alteration of the *Pres.*

The two Side-Rails on either fide the Prefs are Tennanted at each end, and let into Morteffes made in the Cheeks and Hind-Pofts, fo as they may ftand Range with the outer-fides of the Cheeks and Hind-Pofts; But the Tennants that enter the Morteffes in the Cheeks are not pin'd in with Wooden Pins, and Glewed, becaufe they may be taken affunder if need be; But are Pin'd in with Iron Pins, made a little tapering towards the entring end, fo as they may be driven back when occafion ferves to alter the Prefs: And the Tennants that enter the Morteffes in the Hind-Pofts are faftned in by a Female-fcrew, let in near the end of the Rail, which receives a Male-fcrew thruft through the Hind-Pofts, even as I fhew'd in §. 4.

Digitized by Google

ł

- 1 - 1 ----

§. 4. the Fore and Back-Rails of the Cafe-Frames was.

¶. 8. Of the Ribs marked b in Plate 6.

The Ribs lye within a Frame of four Foot five Inches long, one Foot eleven Inches broad; its two End-Rails one Inch and an half thick, its Side-Rails two Inches and an half thick; and the breadth of the Side and End-Rails two Inches and an half. But the Side-Rails are cut away in the in-fide an Inch and an half towards the outer fides of the *Rails*, and an Inch deep towards the Bottom fides of the Rails, fo that a fquare Cheek on either Side-Rail remains. This cutting down of the Outer-Rails of the Frame is made, because the Planck of the Carriage being but one Foot eight Inches and an half broad, may eafily flide, and yet be gaged between these Cheeks of the Rail, that the Cramp-Irons Nailed under the Carriage Planck joggle not on either fide off the Ribs, as shall more fully be shewn in the next §.

Between the two Side-Rails are framed into the two End-Rails the two Wooden-Ribs two Inches and an half broad, and an Inch and an half thick; they are placed each at an equal diftance from each Side-Rail, and alfo at the fame diftance between themfelves. Upon these two Ribs are fast Nailed down the Iron-Ribs, of which more shall be faid when I come to speak of the Iron-work.

¶. 9. Of

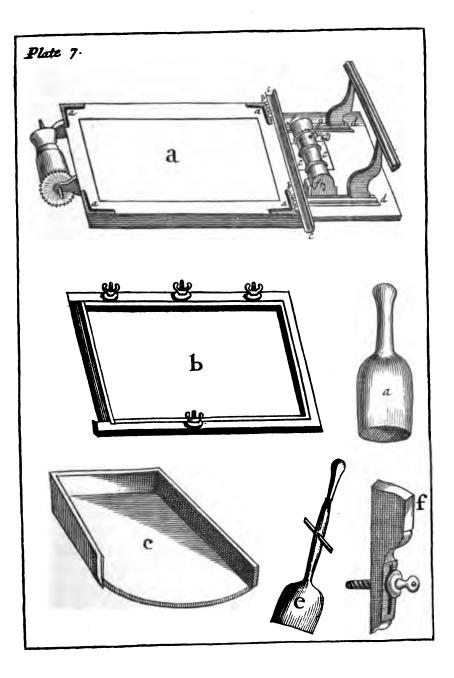
Digitized by Google

¶.9. Of the Carriage, Coffin and its Planck, marked a in Plate 7.

The *Planck* of the *Carriage* is an Elm-Planck an Inch and an half thick, four Foot long, and one Foot eight Inches and three quarters broad; upon this *Planck* at its fore-end is firmly Nailed down a fquare Frame two Foot four Inches long, one Foot ten Inches broad, and the thicknefs of its Sides two Inches and an half fquare; This Frame is called the *Coffin*, and in it the *Stone* is *Bedded*.

Upon each of the four Corners of this Coffin is let in and failtned down a fquare Iron Plate as at $a \ a \ a$, with Return Sides about fix Inches long each fide, half a quarter of an Inch thick, and two Inches and a quarter broad; upon the upper outer-fides of each of these Plates is failtned down to them with two or three Rivets through each fide, another strong Iron half an Inch deep, and whose outer Angles only are square, but the Inner Angles are obtuse, as being floped away from the Inner-Angle towards the farther-end of each inner-fide, so as the Quoins may do the Office of a Wedge between each inner-fide and the Chase.

The Plates of these Corners (as I faid) are let in on the outer-Angles of the upper-fide of the Frame of the Coffin, so as the upper-fides of the Plates lye even with it, and are Nailed down, or indeed rather Rivetted down through the bottom and topfides of the Frame of the Coffin, because then the upper-fides of the Holes in the Iron Plates being square Bored



•



•-

,

٠

.

•

,

Numb. V.

Bored (that is, made wider on the upper fide of the Plate, as I fhall fnew when I come to the making of *Mathematical Inftruments*) the ends of the Shanks of the Iron Pins may be fo battered into the Squareboring, that the whole Superficies of the Plate when thus Rivetted fhall be fmooth, which elfe with the exturberancies of Nail-heads would hinder the free fliding of the *Quoins*.

At the hinder end of the Frame of the Coffin are fastned either with strong Nails, Rivets, or rather Screws, two Iron Half-Joynts, as at b b, which having an Iron Pin of almost half an Inch over put through them, and two Match-half-Joynts fastned on the Frame of the Tympan, these two Match-half-Joynts moving upon the Iron Pin aforesaid, as on an Axis, keeps the Tinpan so truly gaged, that it always falls down upon the Form in the place, and so keeps Register good, as shall further be shewed in proper place.

Behind the Coffin is Nailed on to its outfide, a Quarter, as at c c this Quarter is about three Inches longer than the breadth of the Coffin, it hath all its fides two Inches over, and three of them fquare; but its upper fide is hollowed found to a Groove or Gutter an Inch and an half over. This Gutter is fo Nailed on, that its hither end ftanding about an Inch higher than its further end, the Water that defcends from the Tympan falling into it is carried away on the farther fide the Coffin by the declivity of the farther end of the Gutter, and fo keeps the Planck of the Carriage neat and cleanly, and preferves it from rotting.

Parallel

Parallel to the outer fides of the hind part of the Planck of the *Carriage*, at three Inches diftance from either fide, is Nailed down on the upper fide of the Planck two Female-Duftail Grooves, into which is fitted (fo as they may flide) two Male-Duftails made on the two Feet of the *Gallows* (as at d d) that the *Tinpan* refts upon; and by the fliding forward or backward of these Duftail Feet, the heighth of the *Tinpan* is raised or depressed according to the Reason or Fancy of the *Pressman*.

At three Inches from the hinder Rail of the Coffin, in the middle, between both fides of the Planck, is cut an Hole four Inches fquare (as at e e) and upon the hither and farther fide of this Hole is fastned down on each fide a Stud made of Wood (as at f f) and in the middle of these two Studs is made a round Hole about half an Inch over, to receive the two round ends of an Iron Pin; which Iron Pin, though its ends be round, is through the middle of the Shank square, and upon that square is fitted a round Wooden-Rowler or Barrel, with a Shoulder on either fide it, to contain formuch of the Girt as shall be rowled upon it; And to one end of the Rowler is fastned an Iron Circle or. Wheel, having on its edge Teeth cut to stop against a Clicker, when the Rowler with an Iron Pin is turned about to ftrain the Girt.

¶. 10. Of the Tympan and Inner-Tympan, marked b in Plate 7.

The Tympan is a square Frame, three fides whereof are Wood, and the fourth Iron. Its width is one Foot Foot eight Inches, its length two Foot two Inches; the breadth of the wooden Sides an Inch and an half, and the depth one Inch.

On its fhort Wooden-fide, viz. its Hind-end, at the two Corners is Rivetted an Iron Match-Joynt, to be pinned on to another Half joynt fastned on the Hind-Rail of the Coffin.

The other end, viz. the Fore-end of the Tympan is made of Iron, with a fquare Socket at either end for the Wooden ends of the Tympan to fit and fasten into. This Iron is fomewhat thinner and narrower than an ordinary Window-Casement.

Upon the outer edge of this Iron, about an Inch and an half off the ends of it, is made two Iron Halfjoynts to contain a Pin of about a quarter of an Inch over, which Pin entring this half-joynt, and a match Half-joynt made upon the Frisket, ferves for the Frisket to move truly upon.

In the middle of each long *Rail* of the *Tympan*, is made through the top and bottom an Hole half an Inch square, for the square Shanks of the *Point-Screws* to fit into.

The like Holes are also made in the *Tympan*, at one third part of its length from the Fore-end or *Frisketjoynt*, to place the *Point Screws* in; when a *Twelves*, *Eighteens*, &c. is wrought.

Into the Inner-fide of this Tympan is fitted the Inner-Tympan, whofe three fides are alfo made of Wood, and its fourth fide of Iron, as the Tympan, but without joynts; it is made fo much fhorter than the Outer-Tympan, that the outer edge of the Iron of the Inner-Tympan may lye within the inner edge of the Iron on the Outer-Tympan; pan; and it is made fo much narrower than the infide of the Tympan, that a convenient room may be allowed to pafte a Vellom between the infide of the Tympan, and the outfide of the Inner-Tympan.

About the middle, through the hither-fide of the Inner-Tympan, is let in and faftned an Iron Pin about a quarter of an Inch over, and ftands out three quarters of an Inch upon the hither out-fide of the Inner-Tympan, which three quarters of an Inch Pin fits into a round hole made in the inner-fide of the Tympan, to gage and fit the Inner-Tympan right into the Tympan; for then by the help of an Iron turning Clasp on the furtherfidethe Tympan, the Inner-Tympan is kept firmly down and in its position.

¶. 11. Of the Inck-Block, Slice, Brayer, and Catch of the Bar, marked c d e f in Plate 7.

To the Rail between the hither Cheek and Hind-Post is fasted the Inck-Block, which is a Beechen-board about thirteen Inches long, nine Inches broad, and commonly about two Inches thick, and hath the left hand outer corner of it cut away; it is Railed in on its farther and hinder-fides, and a little above half the hither-fide, with Wainscot-Board about three quarters of an Inch thick, and two Inches and an half above the upper-fide the board of the Inck-Block. It is described in Plate 7. at c.

The Brayer marked a is made of Beech: It is turned round on the fides, and flat on the bottom, its length is is about three Inches, and its diameter about two Inches and an half; it hath an Handle to it about four Inches long. Its Office is to rub and mingle the *Inck* on the *Inck-Block* well together.

The *Slice* is a little thin Iron *Shovel* about three or four Inches broad, and five Inches long; it hath an Handle to it of about feven Inches long. Near the *Shovel* through the Handle is fitted a fmall Iron of about two Inches long ftanding Perpendicular to both the fides of the Handle, and is about the thicknefs of a fmall Curtain-Rod. It is defcribed at e.

The Catch of the Bar described at f is a piece of Wood two Inches thick, four Inches broad, and ten Inches long; The top of it is a little Bevil'd or Slop'd off, that the Bar may by its Spring fly up the Bevil till This Bevil projects three Inches over its it flick. ftraight Shank, which reaches down to the bottom; in the middle of this Shank, through the fore and back-fide, is a Mortess made from within an Inch of the Rounding to an Inch and an half of the bottom; This Mortefs is three quarters of an Inch wide, and hath an Iron Pin with a Shoulder at one end fitted to it, fo as it may flide from one end of the Mortefs to the other. At the other end of the Iron Pin is made a Male-Screw which enters into a Female Iron Screw let into the further Cheek of the Pre/s; fo that the Catch may be Screwed close to the Cheek, as shall further be spoken to hereaster.

¶. 12. Of

Digitized by Google

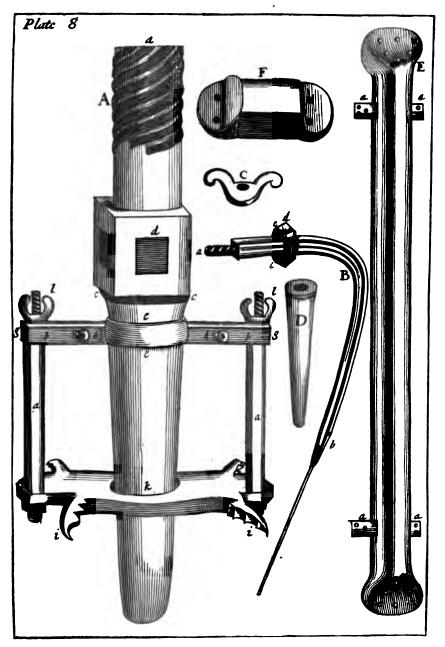
Sect. XI.

¶. 12. Of the Iron-work, and first of the Spindle marked A in Plate 8.

From the Top to the Toe of the Spindle, viz. from a to b is fixteen Inches and a half, the length of the Cilinder the Worms are cut upon is three Inches and a quarter, and the diameter of that Cilinder two Inches and a quarter; between the bottom of the Worms and top of the Cube one Inch and an half; the Cube marked c c c c is two Inches and three quarters, the fquare Eye at d in the middle of the Cube is an Inch and a quarter through all the fides of the Cube; one Inch under the Cube at *e* is the *Neck* of the *Spindle*, whofe diameter is two Inches, It is one Inch between the two shoulders, viz. the upper and under shoulders of the Neck at e e, fo that the Cilinder of the Neck is one Inch long; the very bottom of the Spindle at b is called the Toe, it is made of an Hemispherical form, and about one Inch in diameter; This Toe should be made of Steel, and well Temper'd, that by long or careless usage, the point of preffure wear not towards one fide of the Toe, but may remain in the Axis of the Spindle.

§. 11. Of

Digitized by Google



5*

.



•

.

•

§. 11. Of the Worms of the Spindle.

I promifed at the latter end of Numb. 2. to give a more copious account than there I did of making Worms, when I came to exercise upon Printing-Press Spindles; and being now arrived to it, I shall here make good my promise.

¶. 1. The Worms for Printing-Prefs Spindles must be projected with fuch a declivity, as that they may come down at an affigned progress of the Bar.

The affigned progress may be various, and yet the *Spindle* do its office: For if the *Cheeks* of the *Prefs* stand wide affunder, the sweep or progress of the same *Bar* will be greater than if they stand nearer together.

It is confirm'd upon good confideration and Reafon as well as conftant experience, that in a whole Revolution of the Spindle, in the Nut, the Toe does and ought to come down two Inches and an half; but the Spindle in work feldom makes above one quarter of a Revolution at one Pull, in which fweep it comes down but half an Inch and half a quarter of an Inch; and the reason to be given for this coming down, is the fqueezing of the feveral parts in the Pre/s, fubject to fqueeze between the Morteffes of the Winter and the Morteffes the *Head* works in; and every Joynt between these are subject to squeeze by the As first, The Winter may squeeze force of a *Pull*. down into its Mortess one third part of the thickness of a Scabbord. (Allowing a Scabbord to be half a Nomparel thick.) Secondly, The Ribs fqueeze closer to the

the Winter one Scabbord. Thirdly, The Iron-Ribs to the Wooden Ribs one Scabbord. Fourthly, The Cramp-Irons to the Planck of the Coffin one Scabbord. Fifthly, The Planck it felf half a Scabbord. Sixthly, The Stone to the Planck one Scabbord. Seventhly, The Form to the Stone half a Scabbord. Eighthly. The Justifyers in the Mortels of the Head three Scabbords. Ninthly, The Nut in the Head one Scabbord. Tenthly, The Paper, Tympans and Blankets two Scabbords. Eleventhly, Play for the Irons of the Tympans four Scabbords. Altogether make fifteen Scabbords and one third part of a Scabbord thick, which (as aforefaid) by allowing two Scabbords to make a Nomparel, and as I shewed in Vol. 2. Numb. 2. §. 2. One hundred and fifty Nomparels to make one Foot, gives twelve and an half Nomparels for an Inch, and confequently twenty five Scabbords for an Inch; fo by proportion, fifteen Scabbords and one third part of a Scabbord, gives five eighth parts of an Inch, and a very small matter more, which is just fo much as the Toe of the Spindle comes down in a quarter of a Revolution.

This is the Reason that the coming down of the *Toe* ought to be just thus much; for should it be less, the natural Spring that all these Joynts have, when they are unsqueez'd, would mount the Irons of the *Tympans* so high, that it would be troublesson and tedious for the *Press-man* to *Run* them under the *Plat-tin*, unless the *Cheeks* stood wider affunder, and confequently every sweep of the *Bar* in a *Pull* exceed a quarter of a Revolution, which would be both laborious for the *Press-man*, and would hinder his usual riddance of Work. I show the formation of the the test of test of the test of test

Digitized by Google

Numb. V.

1

I shew'd in Numb. 2. fol. 31, 32, 33, 34, 35. the manner of making a Screw in general; but affigned it no particular Rife; which for the aforefaid reafon, these Printing-Press Screws are strictly bound to have: Therefore its affigned Rife being two Inches and an half in a Revolution, This measure must be set off upon the Cilindrick Shank, from the top towards the Cube of the Spindle, on any part of the Cilinder, and there make a fmall mark with a fine *Prick-Punch*. and in an exact Perpendicular to this mark make another fmall mark on the top of the Cilinder, and laying a straight Ruler on these two marks, draw a straight line through them, and continue that line almost as low as the Cube of the Spindle. Then devide that portion of the ftraight line contained between the two marks into eight equal parts, and fet off those equal parts from the two Inch and half mark upwards, and then downwards in the line fo oft as you can: Devide also the Circumference of the Shank of the Cilinder into eight equal parts, and draw straight lines through each devision, parallel to the first upright line; and describe the Screw as you were directed in the afore-quoted place; fo will you find that the revolution of every line fo carried on about the Shank of the Cilinder, will be just two Inches and an half off the top of the Shank: which measure and manner of working may be continued downward to within an Inch and an half of the Cube of the Spindle. This is the Rule and Measure that ought to be observ'd for ordinary Press: But if for fome by-reasons the aforesaid Measure of two Inches and an half must be varied, then the varied Measure muft must be set off from the top of the Cilinder, and working with that varied Measure as hath been di-

working with that varied Measure as hath been directed, the *Toe* of the *Spindle* will come down lower in a revolution if the varied Measure be longer, or not fo low if the varied Measure be shorter.

There is a Notion vulgarly accepted among Workmen, that the Spindle will Rife more or lefs for the number of Worms winding about the Cilinder; for they think, or at least by tradition are taught to fay, that a Three-Worm'd Spindle comes faster and lower down than a four-Worm'd Spindle: But the opinion is falfe; for if a Spindle were made but with a Single-Worm, and should have this Measure, viz. Two Inches and an half fet off from the top, and a Worm cut to make a Revolution to this Measure, it would come down just as fast, and as low, as if there were two, three, four, five or fix Worms, &c. cut in the fame Measure: For indeed, the numbers of Worms are only made to preferve the Worms of the Spindle and Nut from wearing each other out the faster; for if the whole stress of a *Pull* should bear against the Sholder of a fingle Worm, it would wear and shake in the Nut fooner by half than if the ftrefs fhould be borne by the Sholders of two Worms; and fo proportionably for three, four, five Worms, &c.

But the reason why four *Worms* are generally made upon the *Spindle*, is because the Diameters of the *Spindle* are generally of this propos'd fize; and therefore a convenient strength of Mettal may be had on this fize for four *Worms*; But should the Diameter of the *Spindle* be smaller, as they sometimes are when the *Prefs* is designed for small Work, only three *Worms* will will be a properer number than four; becaufe when the Diameter is fmall, the thickness of the *Worms* would also prove fmall, and by the stress of a *Pull* would be more subject to break or tear the *Worms* either of the *Spindle* or *Nut*.

And thus I hope I have performed the promife here I made at the latter end of *Numb.* 2. Whither I refer you for the breadth, and reason of the breadth of the *Worm*.

¶. 13. Of the Bar marked B in Plate 8.

This Bar is Iron, containing in length about two Foot eight Inches and an half, from a to b, and its greatest thickness, except the Sholder, an Inch and a quarter; The end a hath a Male-Screw about an Inch Diameter and an Inch long, to which a Nut with a Female-Screw in it as at C is fitted. The Iron Nut in which this Female-Screw is made, must be very ftrong, viz. at least an Inch thick, and an Inch and three quarters in Diameter; in two opposite fides of it is made two Ears, which must also be very ftrong, because they must with heavy blows be knock't upon to draw the Sholder of the square shank on the Bar, when the square Pin is in the Eye of the Spindle clofe and fteddy up to the Cube on the Spindle. The fquare Pin of the Bar marked c is made to fit just into the *Eye*, through the middle of the Cube of the Spindle, on the hither end of this square Pin is made a Sholder or ftop to this fquare Pin, as at d. This Sholder must be Filed exactly Flat on all its four in-fides, that they may be drawn close and tight up to

Digitized by Google

to any flat fide of the Cube on the Spindle; It is two Inches fquare, that it may be drawn the firmer, and ftop the fteddyer against any of the flat fides of the faid Cube, when it is hard drawn by the ftrength of the Female-Screw in the aforefaid Nut at C. The thickness from d to e of this Sholder is about three quarters of an Inch, and is Bevil'd off towards the Handle of the Bar with a fmall Molding.

The fubstance of this *Bar*, as aforefaid, is about an Inch and a quarter; but its Corners are all the way flatted down till within five Inches of the end: And from these five Inches to the end, it is taper'd away, that the *Wooden-Handle* may be the stronger forced and fastned upon it.

About four Inches off the Sholder, the Bar is bowed beyond a right Angle, yet not with an Angle, but a Bow, which therefore lies ready to the Prefs-man's Hand, that he may Catch at it to draw the Wooden-Handle of the Bar within his reach.

This Wooden-Handle with long Working grows oft loofe; but then it is with hard blows on the end of it forced on again, which oft fplits the Wooden-Handle and loofens the fquare Pin at the other end of the Bar, in the Eye of the Spindle: To remedy which inconvenience, I ufed this Help, viz. To weld a piece of a Curtain-Rod as long as the Wooden-Handle of the Bar, to the end of the Iron Bar, and made a Malefcrew at the other end with a Female-fcrew to fit it; Then I bored an hole quite through the Wooden-Handle with a fmall hollow in it flat at the bottom, and deep enough to bury the Iron-Nut on the end of the Curtain-

N	um	h	V.
τ.	uuu	υ.	•••

tain-Rod, and when this Curtain-Rod was put through the Hollow in the Wooden Handle and Screwed fast to it at the end, it kept the Wooden-Handle, from flying off; Or if it loosened, by twisting the Nut once or twice more about, it was fastned again.

¶. 14. Of the Hofe, Garter, and Hofe-Hooks.

The Hofe are the upright Irons in Plate 8. at a a, They are about three quarters of an Inch fquare, both their ends have Male-fcrews on them; The lower end is fitted into a fquare Hole made at the parting of the Hofe-Hooks, which by a fquare Nut with a Female-fcrew in it, is Screwed tight up to them; Their upper ends are let into fquare Holes made at the ends of the Garter, and by Nuts with Female-Screws in them, and Ears to turn them about as at 1 are drawn up higher, if the Plattin-Cords are too loofe; or elfe let down lower if they are too tight: Thefe upper Screws are called the Hofe-Screws.

The Garter (but more properly the Coller) marked b b, is the round Hoop incompafing the flat Groove or Neck in the Shank of the Spindle at e; This round Hoop is made of two half round Hoops, having in a Diametrical-line without the Hoop fquare Irons of the fame piece proceeding from them, and ftanding out as far as g g, These Irons are follet into each other, that they comply and run Range with the fquare Sholders at both ends, wherein fquare Holes are made at the ends of the Hose. They are Screwed together with two fmall Screws, as at h h.

The

65

The four Hose-Hooks are marked *i i i i*, They proceed from two Branches of an Iron Hoop at *k* encompaffing the lower-end of the Spindle, on either Corner of the Branch, and have notches filled in their outer-fides as in the Figure, which notches are to contain feveral Turns of Whip-cord in each notch, which Whip-cord being also fastned to the Hooks on the Plattin, holds the Plattin tight to the Hooks of the Hose.

¶. 15. Of the Ribs, and Cramp-Irons.

The *Ribs* are delineated in Plate 8. at E, they are made of four-fquare Irons the length of the *Wood*en-Ribs and End-Rails, viz. Four Foot five Inches long, and three quarters of an Inch fquare, only one end is batter'd to about a quarter of an Inch thick, and about two Inches and an half broad, in which battering four or five holes are Punch't for the nailing it down to the *Hind-Rail* of the *Wooden-Ribs*. The Fore-end is alfo batter'd down as the Hind-end, but bound downwards to a fquare, that it may be nailed down on the outer-fide of the Fore-Rail of the Wooden-Ribs.

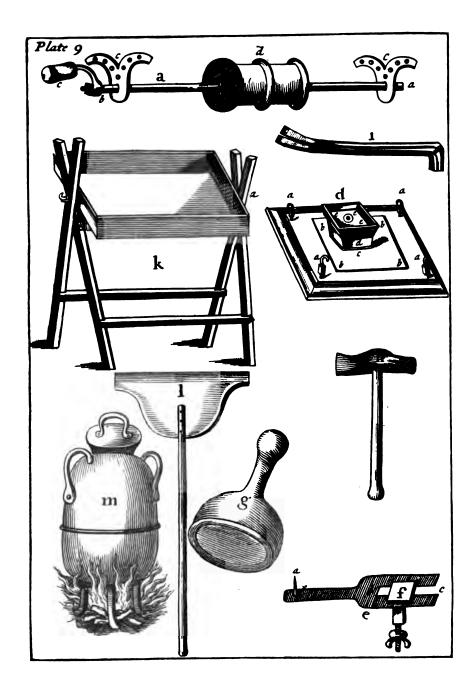
Into the bottom of these *Ribs*, within nine Inches of the middle, on either fide is made two Female-Duftails about three quarters of an Inch broad, and half a quarter of an Inch thick, which Female-Duftails have Male-Duftails as at *a a a* fitted stiff into them, about an Inch and three quarters long; and these Male-Duftails have an hole punched at either end, that when they are fitted into the Female-Duftails in the *Ribs*, they may in these Holes be Nailed down the firmer to the *Wooden-Ribs*. These



.

.

•





NT	1	*7*
Nn	mb.	VI.
1 4 U		

These *Ribs* are to be between the upper and the under fide exactly of an equal thickness, and both to lye exactly Horizontal in straight lines; For irregularities will both Mount and Sink the *Cramp-Irons*, and make them *Run* rumbling upon the *Ribs*.

The upper-fides of these *Ribs* must be purely Smooth-fil'd and Pollish'd, and the edges a little Bevil'd roundish away, that they may be somewhat Arching at the top; because then the *Cramp-Irons Run* more easily and ticklishly over them.

The Cramp-Irons are marked F in Plate 8. They are an Inch and an half long befides the Battering down at both ends as the *Ribs* were; They have three holes Punched in each Battering down, to Nail them to the *Planck* of the Coffin; They are about half an Inch deep, and one quarter and an half thick; their upper-fides are fmoothed and rounded away as the *Ribs*.

¶. 16. Of the Spindle for the Rounce, described in Plate 9. at a.

The Axis or Spindle is a ftraight Bar of Iron about three quarters of an Inch fquare, and is about three Inches longer than the whole breadth of the Frame of the Ribs, viz. two Foot two Inches: The farther end of it is Filed to a round Pin (as at a) three quarters of an Inch long, and three quarters of an Inch in Diameter; the hither end is filed away to fuch another round Pin, but is two Inches and a quarter long (as at b); at an Inch and a quarter from this end is Filed a Square Pin three quarters of an Inch long, and with-

6

Digitized by Google

within half an Inch of the end is Filed another round Pin, which hath another Male-Screw on it, to which is fitted a fquare Iron *Nut* with a Female-Screw in it.

On the Square Pin is fitted a *Winch* fomewhat in form like a Jack-winch, but much ftronger; the *Eye* of which is fitted upon the Square aforefaid, and Screwed up tight with a Female-Screw. On the ftraight Shank of this Winch is fitted the *Rounce*, marked *e*.

The round ends of this Axis are hung up in two Iron-Sockets (as at c c) failed with Nails (but more properly with Screws) on the outfide the Wooden Frame of the *Ribs*.

The Girt-Barrel marked d is Turned of a Piece of Maple or Alder-wood, of fuch a length, that it may play eafily between the two Wooden *Ribs*; and of fuch a diameter, that in one revolution of it, fuch a length of Girt may wind about it as fhall be equal to half the length contained between the fore-end Iron of the Tympan, and the infide of the Rail of the Inner-Tympan; becaufe two Revolutions of this Barrel muft move the Carriage this length of fpace.

This *Barrel* is fitted and fastned upon the Iron Axis, at such a distance from either end, that it may move round between the Wooden *Ribs* aforefaid.

¶. 17. Of the Prefs-Stone.

The *Prefs-Stone* should be Marble, though sometimes Master *Printers* make shift with Purbeck, either because they can buy them cheaper, or else because they can neither distinguish them by their appearance, or know their different worths.

Its thickness must be all the way throughout equal Numb. VI.

qual, and ought to be within one half quarter of an Inch the depth of the infide of the Coffin; becaufe the matter it is Bedded in will raife it high enough. Its length and breadth must be about half an Inch less than the length and breadth of the infide of the Coffin: Because Justifiers of Wood, the length of every fide, and almost the depth of the Stone, must be thrust between the infides of the Coffin and the outfides of the Stone, to Wedge it tight and steddy in its place, after the Prefs-man has Bedded it. Its upper-fide, or Face must be exactly straight and smooth.

I have given you this description of the Prefs-Stone, because they are thus generally used in all Printing-Houses: But I have had so much trouble, charge and vexation with the often breaking of Stones, either through the careless or unskilfulness (or both) of Press-men, that necessity compell'd me to confider how I might leave them off; and now by long experience I have found, that a piece of Lignum-vitæ of the same fize, and truly wrought, performs the office of a Stone in all respects as well as a Stone, and eases my mind, of the trouble, charge and vexation aforesaid, though the first cost of it be greater.

¶. 18. Of the Plattin marked d in Plate 9.

The *Plattin* is commonly made of Beechen-Planck, two Inches and an half thick, its length about fourteen Inches, and its breadth about nine Inches. Its fides are Tryed Square, and the Face or under-fide of the *Plattin* Plained exactly ftraight and fmooth. Near the four Corners on the upper-fide, it hath four four Iron Hooks as at a a a a, whose Shanks are Wormed in.

In the middle of the upper-fide is let in and faftned an Iron Plate called the *Plattin-Plate*, as $b \ b \ b$, a quarter of an Inch thick, fix Inches long, and four Inches broad; in the middle of this Plate is made a fquare Iron Frame about half an Inch high, and half an Inch broad, as at c. Into this fquare Frame is fitted the *Stud* of the *Plattin Pan*, fo as it may ftand fteddy, and yet to be taken out and put in as occafion may require.

The Stud marked d, is about an Inch thick, and then fpreads wider and wider to the top (at $e \ e \ e)$ of it, till it becomes about two Inches and an half wide; and the fides of this fpreading being but about half a quarter of an Inch thick makes the *Pan*. In the middle of the bottom of this *Pan* is a fmall Center hole Punch'd for the *Toe* of the *Spindle* to work in.

§. 19. Of the Points and Point-Screws.

The Points are made of Iron Plates about the thickness of a Queen *Elizabeth* Shilling: It is delineated at e in Plate 9. which is sufficient to shew the shape of it, at the end of this Plate, as at *a*, stands upright the Point. This *Point* is made of a piece of small Wyer about a quarter and half quarter of an Inch high, and hath its lower end Filed away to a small Shank about twice the length of the thickness of the Plate; fo that a Sholder may remain. This small Shank is fitted into a small Hole made near the end of the Plate, and Revetted on the other fide, as was taught



Numb. VI.

taught Numb. 2. Fol. 24. At the other end of the Plate is filed a long square notch in the Plate as at b c quarter and half quarter Inch wide, to receive the square shank of the Point-Screws.

The *Point-Screw* marked f is made of Iron; It hath a thin Head about an Inch fquare, And a fquare Shank juft under the Head, an Inch deep, and almoft quarter and half quarter Inch fquare, that the fquare Notch in the hinder end of the Plate may flide on it from end to end of the Notch; Under this fquare Shank is a round Pin filed with a Male-Screw upon it, to which is fitted a *Nut* with a Female-Screw in it, and Ears on its out-fide to twift about, and draw the Head of the Shank close down to the *Tympan*, and fo hold the *Point-Plate* faft in its Place.

¶. 20. Of the Hammer, described at h, and Sheeps-Foot described at i in Plate 9.

The Hammer is a common Hammer about a quarter of a Pound weight; It hath no Claws but a Pen, which stands the Pressman instead when the Chase proves so big, that he is forced to use small Quoins.

The Figure of the *Sheeps-Foot* is defcription fufficient. Its use is to nail and un-nail the *Balls*.

The Sheeps-Foot is all made of Iron, with an Hammer-head at one end, to drive the Ball-Nails into the Ball-Stocks, and a Claw at the other end, to draw the Ball-Nails out of the Ball-Stocks.

¶. 21. Of



¶. 21. Of the Foot-flep, Girts, Stay of the Carriage, Stay of the Frisket, Ball-Stocks, Paper-Bench, Lye-Trough, Lye-Brush, Lye-Kettle, Tray to wet Paper in, Weights to Press Paper, Pelts, or Leather, Wool or Hair, Ball-Nails or Pumping-Nails.

The *Foot-Step* is an Inch-Board about a Foot broad, and fixteen Inches long. This Board is nailed upon a piece of Timber about feven or eight Inches high, and is Bevil'd away on its upper-fide, as is alfo the Board on its under-fide at its hither end, that the Board may ftand allope upon the Floor. It is placed faft on the Floor under the Carriage of the Prefs. Its Office shall be shewed when we come to treat of Exercise of the *Pre/s-man*.

Girts are Thongs of Leather, cut out of the Back of an Horfe-hide, or a Bulls hide, fometimes an Hogs-hide. They are about an Inch and an half, or an Inch and three quarters broad. Two of them are used to carry the Carriage out and in. These two have each of them one of their ends nailed to the Barrel on the Spindle of the Rounce, and the other ends nailed to the Barrel behind the Carriage in the Planck of the Coffin, and to the Barrel on the foreend of the Frame of the Coffin.

The Stay of the Carriage is fometimes a piece of the fame Girt faftned to the outfide of the further Cheek, and

Digitized by Google

Numb. VI.

and to the further hinder fide of the Frame of the Carriage. It is fastned at such a length by the Pressman, that the Carriage may ride so far out, as that the Irons of the Tympan may just rise free and clear off the fore-fide of the Plattin.

Another way to ftay the *Carriage* is to let an Iron Pin into the upper-fide of the further Rail of the Frame of the *Ribs*, just in the place where the further hinder Rail of the *Carriage* ftands projecting over the *Rib-Rail*, when the Iron of the *Tympan* may just rife free from the Fore-fide of the *Plattin*; for then that projecting will ftop against the Iron Pin.

The Stay of the Frisket is made by fastning a Batten upon the middle of the Top-fide of the Cap, and by fastning a Batten to the former Batten perpendicularly downwards, just at such a distance, that the upper-fide of the Frisket may stop against it when it is turned up just a little beyond a Perpendicular. When a Press stands at a convenient distance from a Wall, that Wall performs the office of the aforesaid Stay.

Ball-Stocks are Turn'dof Alder or Maple. Their Shape is delineated in Plate 9. at g: They are about feven Inches in Diameter, and have their under fide Turned hollow, to contain the greater quantity of Wool or Hair, to keep the Ball-Leathers plump the longer.

The Lye-Trough (delineated in Plate 9. at k) is a Square Trough made of Inch-Boards, about four Inches deep, two Foot four Inches long, and one Foot nine Inches broad, and flat in the Bottom. Its infide is Leaded with Sheet-Lead, which reaches up over the upper Edges of the *Trough*. In the middle of the two ends (for fo I call the fhortest fides) on the outer fides as *a a*, is fastned a round Iron Pin, which moves moves in a round hole made in an Iron Stud with a fquare Sprig under it, to be drove and fastned into a *Wooden Horfe*, which *Horfe* I need not describe, because in Plate aforefaid I have given you the Figure of it.

The *Paper-Bench* is only a common Bench about three Foot eight Inches long, one Foot eight Inches broad, and three Foot four Inches high.

The Lye Bru/h is made of Hogs-Briftles fastned into a Board with Brass-Wyer, for durance sake: Its Board is commonly about nine Inches long, and four and an half Inches broad; and the length of the Briftles about three Inches.

To perform the Office of a Lye-Kettle (which commonly holds about three Gallons) the old-fafhion'd *Chafers* are most commodious, as well becaufe they are more handy and manageable than *Kettles* with Bails, as also because they keep Lye longer hot.

The Tray to Wet Paper in is only a common Butchers Tray, large enough to Wet the largest Paper in.

The Weight to Press Paper with, is either Mettal, or Stone, flat on the Bottom, to ly steddy on the Paper-Board: It must be about 50 or 60 pound weight.

For Pelts or Leather, Ball-Nails or Pumping-Nails, Wool or Hair, Vellom or Parchment or Forrel, the Prefsman generally eafes the Master-Printer of the trouble of choosing, though not the charge of paying for them: And for Paste, Sallad Oyl, and such accidental Requisites as the Prefs-man in his work may want, the Devil commonly fetches for him.

¶. 22. Of Racks to Hang Paper on, and of the Peel.

Our Master-Printer must provide Racks to hang Paper on to Dry. They are made of Deal-board Battens, square, Numb. VI.

fquare, an Inch thick, and an Inch and an half deep, and the length the whole length of the Deal, which is commonly about ten or eleven Foot long, or elfe fo long as the convenience of the Room will allow: The two upper corners of these *Rails* are rounded off that they may not mark the *Paper*.

These Racks are Hung over Head, either in the *Printing-House*, or *Ware-house*, or both, or any other Room that is most convenient to *Dry Paper* in; they are hung a-thwart two *Rails* an Inch thick, and about three or four Inches deep, which *Rails* are fasted to some Joysts or other Timber in the Ceiling by Stiles perpendicular to the Ceiling; These *Rails* stand for wide affunder, that each end of the *Racks* may hang beyond them about the distance of two Foot, and have on their upper edge at ten Inches distance from one another, for many square Notches cut into them as the whole length of the *Rail* will bear; Into these figure notches the *Racks* are laid parallel to each other with the flat fide downwards, and the Rounded off fide upwards.

The *Peel* is defcribed in Plate 9. at l, which Figure fufficiently fnews what it is; And therefore I fhall need fay no more to it, only its Handle may be longer or fhorter according as the height of the Room it is to be used in may require.

¶. 23. Of Inck.

The providing of good Inck, or rather good Varnish for Inck, is none of the least incumbent cares upon our Master-Printer, though Custom has almost made it so here in England; for the process of making Inck being as well laborious to the Body, as noyfom fom and ungrateful to the Sence, and by feveral odd accidents dangerous of Firing the Place it is made in, Our English Master-Printers do generally discharge themselves of that trouble; and instead of having good Inck, content themselves that they pay an Inckmaker for good Inck, which may yet be better or worse according to the Conscience of the Inck-maker.

That our Neighbours the Hollanders who exhibit Patterns of good Printing to all the World, are careful and industrious in all the circumstances of good Printing, is very notorious to all Book-men; yet fhould they content themselves with such Inck as we do, their Work would appear notwithstanding the other circumstances they observe, far less graceful than it does, as well as ours would appear more beautiful if we used such Inck as they do: for there is many Reasons, confidering how the Inck is made with us and with them, why their Inck must needs be better than ours. As Firft, They make theirs all of good old Linfeed-Oyl alone, and perhaps a little Rofin in it fometimes, when as our Inck-makers to fave charges mingle many times Trane-Oyl among theirs, and a great deal of Rofin; which Trane-Oyl by its grosnefs, Furs and Choaks up a Form, and by its fatnefs hinders the Inck from drying; fo that when the Work comes to the Binders, it Sets off; and befides is dull, fmeary and unpleasant to the Eye. And the Rofin if too great a quantity be put in, and the Form be not very Lean Beaten, makes the Inck turn yellow: And the fame does New Linfeed-Oyl.

Secondly, They feldom Boyl or Burn it to that confiftence the Hollanders do, because they not only fave labour and Fewel, but have a greater weight of Inck out

76

Sect. XI.

Numb. VI.

out of the fame quantity of Oyl when lefs Burnt away than when more Burnt away; which want of Burning makes the Inck alfo, though made of good old Linfeed Oyl Fat and Smeary, and hinders its Drying; fo that when it comes to the Binders it alfo Sets off.

Thirdly, They do not use that way of clearing their Inck the Hollanders do, or indeed any other way than meer Burning it, whereby the Inck remains more Oyly and Greafie than if it were well clarified.

Fourthly, They to fave the Pressman the labour of Rubbing the Blacking into Varnish on the Inck-Block, Boyl the Blacking in the Varnish, or at least put the Blacking in whils the Varnish is yet Boyling-hot, which fo Burns and Rubisties the Blacking, that it loses much of its brisk and vivid black complexion.

Fifthly, Because Blacking is dear, and adds little to the weight of Inck, they stint themselves to a quantity which they exceed not; so that fometimes the Inck proves so unsufferable Pale, that the Pressman is forc'd to Rub in more Blacking upon the Block; yet this he is often so loth to do, that he will rather hazard the content the Colour shall give, than take the pains to amend it: fatisfying himself that he can lay the blame upon the Inck-maker.

Having thus hinted at the difference between the *Dutch* and *English Inck*, I shall now give you the Receipt and manner of making the *Dutch-Varnish*.

They provide a *Kettle* or a *Caldron*, but a *Caldron* is more proper, fuch an one as is defcribed in Plate 9. at m. This Veffel fhould hold twice fo much *Oyl* as they intend to *Boyl*, that the *Scum* may be fome confiderable time a *Rifing* from the top of the *Oyl* to the top of the Veffel to prevent danger. This *Caldron* dron hath a Copper Cover to fit the Mouth of it, and this Cover hath an Handle at the top of it to take it off and put it on by. This Caldron is fet upon a good strong Iron Trevet, and fill'd half full of old Linseed-Oyl, the older the better, and hath a good Fire made under it of folid matter, either Sea Coal, Charcoal or pretty big Chumps of Wood that will burn well without much Flame; for should the Flame rife too high, and the Oyl be very hot at the taking off the Cover of the Caldron, the fume of the Oyl might be apt to take Fire at the Flame, and endanger the loss of the Oyl and Firing the House: Thus they let Oyl heat in the Caldron till they think it is Boyling-hot; which to know, they peel the outer Films of an Oynion off it, and prick the Oynion fast upon the end of a small long Stick, and so put it into the heating Oyl: If it be Boyling-hot, or almost Boyling-hot, the Oynion will put the Oyl into a Fermentation, fo that a Scum will gather on the top of the Oyl, and rife by degrees, and that more or less according as it is more or less Hot: But if it be fo very Hot that the Scum rifes apace, they quickly take the Oynion out, and by degrees the Scum But if the Oyl be Hot enough, and they will fall. intend to put any Rofin in, the quantity is to every Gallon of Oy/half a Pound, or rarely a whole Pound. The Rofin they beat fmall in a Mortar, and with an Iron Ladle, or elfe by an Handful at a time strew it in gently into the Oyl left it make the Scum rife too fast; but every Ladle-full or Handful they put in fo leafurely after one another, that the first must be wholly diffolv'd before they put any more in; for else the Scum will Rife too fast, as aforesaid: So that you

you may perceive a great care is to keep the Scum down: For if it Boyl over into the Fire never fo little, the whole Body of Oy/will take Fire immediately.

If the Oyl be Hot enough to Burn, they Burn it, and that fo often till it be Hard enough, which fometimes is fix, feven, eight times, or more.

To Burn it they take a long fmall Stick, or double up half a Sheet of Paper, and light one end to fet Fire to . the Oy/; It will prefently Take if the Oy/ be Hot enough, if not, they Boyl it longer, till it be.

To try if it be *Hard* enough, they put the end of a Stick into the *Oyl*, which will lick up about three or four drops, which they put upon an Oyster-shell, or fome such thing, and set it by to cool, and when it is cold they touch it with their Fore or Middle-Finger and Thumb, and try its confistence by sticking together of their Finger and Thumb; for if it draw stiff like strong *Turpentine* it is Hard enough, if not, they Boyl it longer, or *Burn* it again till it be so confolidated.

When it is well Boyled they throw in an Ounce of Letharge of Silver to every four Gallons of Oyl to Clarifie it, and Boyl it gently once again, and then take it off the Fire to ftand and cool, and when it is cool enough to put their Hand in, they Strain it through a Linnen Cloath, and with their Hands wring all the *Varnifh* out into a Leaded Stone Pot or Pan, and keeping it covered, fet it by for their ufe; The longer it ftands by the better, becaufe it is lefs fubject to turn Yellow on the Paper that is Printed with it.

This is the Dutch way of making Varnish, and the way the English Inck-makers ought to use.

Note, First, That the Varnish may be made without Burning the Oyl, viz. only with well and long BoylBoyling it; for *Burning* is but a violent way of Boyling, to confolidate it the fooner.

Secondly, That an Apple or a Cruft of Bread, &c. fluck upon the end of a Stick inflead of an Oynion will also make the Scum of the Oyl rife: For it is only the Air contained in the Pores of the Apple, Cruft or Oynion, &c. preffed or forced out by the violent heat of the Oyl, that raifes the many Bubbles on the top of the Oyl: And the connection of those Bubbles are vulgarly called Scum.

Thirdly, The English Inck-makers that often make Inck, and that in great quantities, because one Man may serve all England, instead of setting a Caldron on a Trevet, build a Furnace under a great Caldron, and Trim it about so with Brick, that it Boyls far sooner and more securely than on a Trevet; because if the Oyl should chance to Boyl over, yet can it not run into the Fire, being Fenced round about with Brick as aforesaid, and the Stoking-hole lying far under the Caldron.

Fourthly, When for want of a Caldron the Mafter-Printer makes Varnish in a Kettle, He provides a great piece of thick Canvass, big enough when three or four double to cover the Kettle, and also to hang half round the fides of the Kettle: This Canvass (to make it more foluble) is wet in Water, and the Water well wrung out again, fo that the Canvass remains only moist: Its use is to throw flat over the Mouth of the Kettle when the Oyl is Burning, to keep the smoak in, that it may stifle the Flame when they see cause to put it out. But the Water as was faid before, must be very well wrung out of the Canvass, for should but a drop or two fall from the fides of it into the Oyl when it is Burning, it will so enrage the Oyl, and raise the Scum, that it might endanger the working over the top of the Kettle.

Having shewn you the Master-Printers Office, I account it fuitable to proper Method, to let you know how the Letter-Founder Cuts the Punches, how the Molds are made, the Matrices Sunck, and the Letter Cast and Drest, for all these Operations precede the Compositers Trade, as the Compositers does the Pressmans; wherefore the next Exercises shall be (God willing) upon Cutting of the Steel-Punches. ME-



MECHANICK EXERCISES:

Or, the Doctrine of

Handy-works.

Applied to the Art of

Letter=Cutting.

P R E F A C E.

Etter-Cutting is a Handy-Work hitherto kept fo conceal d among the Artificers of it, that I cannot learn any one hath taught it any other; But every one that has ufed it, Learnt it of his own Genuine Inclination. Therefore, though I cannot (as in other Trades) defcribe the general Practice of Work-men, yet the Rules I follow I shall shew here, and have as good an Opinion of these Rules, as those have that are shyeft of discovering theirs. For, indeed, by the appearance of some Work done, a judicious Eye may doubt whether they go by any Rule at all, though Geometrick Rules, in no Practice whatever, ought to be more nicely or exactly observed than in this. § 12.

§. 12. ¶. 1. Of Letter-Cutters Tools.

The making of Steel Punches is a Branch of the Smith's Trade: For, as I told you in the Preface to Numb. 1. The Black-Smith's Trade comprehends all Trades that use either Forge or File, from the Anchor-Smith, to the Watch-maker: They all working by the fame Rules, though not with equal exactness; and all using the fame Tools, though of different Sizes from those the Common Black-Smith uses; and that according to the various purposes they are applied, &c. Therefore, indeed, a Letter-Cutter should have a Forge fet up, as by Numb. 1. But fome Letter-Cutters may feem to fcorn to use a Forge, as accounting it too hard Labour, and Ungenteel for themfelves to officiate at. Yet they all well know, that though they may have a common Black-Smith perform their much and heavy Work, that many times a Forge of their own at Hand would be very commodious for them in feveral accidental little and light Jobs, which (in a Train of Work) they must meet withal.

But if our Letter-Cutter will have no Forge, yet he must of necessfity accommodate himself with a Vice, Hand-Vice, Hammers, Files, Small and Fine Files (commonly called Watch-makers Files) of these he faves all, as they wear out, to smooth and burnish the Sides and Face of his Letter with, as shall be shewed; Gravers, and Sculpters of all forts, an Anvil, or a Stake, an Oyl-stone, &c. And of these, such as are suitable and sizable to the several Letters he

Digitized by Google



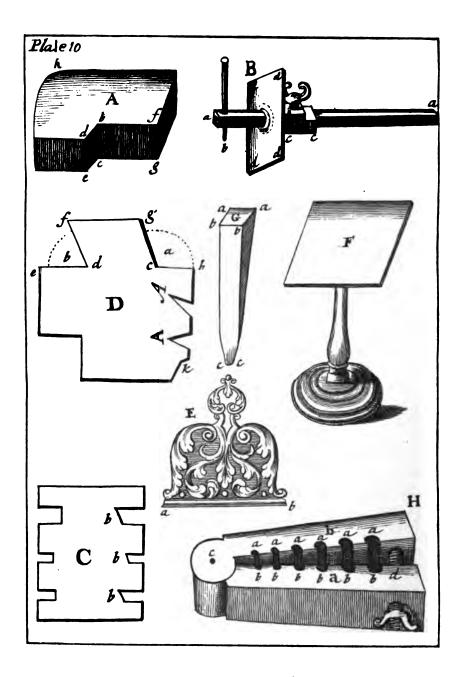
.

٠

.

۰.

.



٩

he is to Cut. Thefe, or many of thefe Tools, being defcribed in *Numb.* 1. I refer my Reader thither, and proceed to give an account of fome Tools peculiar to the *Letter-Cutter*, though not of particular use to the Common *Black-Smith.*

¶. 2. Of the Using-File.

This File is about nine or ten Inches long, and three or four Inches broad, and three quarters of an Inch thick: The two broad fides must be exactly flat and straight: And the one fide is commonly cut with a Bastard-Cut, the other with a Fine or Smooth Cut. (See Numb. 1. Fol. 14, 15.) Its use is to Rub a piece of Steel, Iron, or Brass, &c. flat and straight upon, as shall be shewed hereafter.

In chufing it, you must fee it be exactly Flat and Straight all its Length and Breadth: For if it in any part Belly out, or be Hollow inwards, what is Rubbed upon it will be Hollow, Rubbing on the Bellying part; and Bellying, Rubbing on the Hollow part. You must also fee that it be very Hard; and therefore the thickest Ufing-Files are likeliest to prove best, because the thin commonly Warp in Hardning.

¶. 3. Of the Flat-Gage.

The *Flat-Gage* is defcribed in *Plate* 10. at A. It is made of a flat piece of Box, or other Hard Wood. Its Length is three Inches and an half, its Breadth two Inches and an half, and its Thicknefs one Inch and an an half. This is on the Flat, first made Square, but afterwards hath one of its Corners (as h) a little rounded off, that it may the easier comply with the Ball of the Hand. Out of one of its longest Sides, viz. that not rounded off, is Cut through the thickness of it an exact Square, whose one fide b f, c g is about an Inch and three quarters long; and its other fide b d, c e about half an Inch long. The Depth of these Sides and their Angle is exactly Square to the top and bottom of the upper and under Superficies of the *Flat-Gage*.

Its Use is to hold a Rod of Steel, or Body of a *Mold*, *&c.* exactly perpendicular to the Flat of the *Using-File*, that the end of it may rub upon the *Using-File*, and be Filed away exactly Square, and that to the Shank; as shall more at large be shewed in §. 2. \P . 3.

¶. 4. Of the Sliding Gage.

The Sliding Gage is defcribed in Plate 10. at Fig. B. It is a Tool commonly used by Mathematical Instrument-Makers, and I have found it of great use in Letter-Cutting, and making of Molds, &c. a a the Beam, b the Tooth, c c the Sliding Socket, d d d d the Shoulder of the Socket.

Its Use is to measure and set off Distances between the Sholder and the Tooth, and to mark it off from the end, or else from the edge of your Work.

I always use two or three of these Gages, that I need not remove the Sholder when it is set to a Distance which I may have after-use for; as shall in Working be shewed more fully.

¶• 5•



¶. 5. Of the Face-Gages, marked C in Plate 10.

The Face-Gage is a Square Notch cut with a File into the edge of a thin Plate of Steel, Iron, or Brafs, the thicknefs of a piece of common Latton, and the Notch about an English deep. There be three of these Gages made, for the Letters to be cut on one Body; but they may be all made upon one thin Plate, the readier to be found, as at D. As first, for the Long Letters; Secondly, for the Asserties; And Thirdly, for the Short Letters. The Length of these seconds they are cut to, and are as follows. We shall imagine (for in Practice it cannot well be perform'd, unless in very large Bodies) that the Length of the whole Body is divided into forty and two equal Parts.

The Gage for the Long Letters are the length of the whole Body, viz. forty and two equal Parts. The Gage for the Affending Letters, Roman and Italica, are five Seventh Parts of the Body, viz. thirty Parts of Forty two, and thirty and three Parts for English Face. The Gage for the Short Letters are three Seventh Parts of the whole Body, viz. eighteen Parts of Forty two for the Roman and Italica, and twenty two Parts for the English Face.

It may indeed be thought impoffible to divide a Body into feven equal Parts, and much more difficult to divide each of those feven equal Parts into fix equal Parts, which are Forty two, as aforefaid, especially if the Body be but small; but yet it is possible

7*

poffible with curious Working: For feven thin Spaces may be Caft and Rubb'd to do it. And for dividing each of the thin Spaces into fix equal Parts, you may Caft and Rub Full Point . to be of the thicknefs of one thin Space, and one fixth part of a thin Space: And you may Caft and Rub : to be the thicknefs of one thin Space, and two fixth parts of a thin Space: And you may Caft and Rub, to be the thicknefs of one thin Space, and three fixth parts of a thin Space: And you may Caft and Rub - to be the thicknefs of one thin Space, and four fixth parts of a thin Space: And you may Caft and Rub ; to be the thicknefs of one thin Space, and five fixth parts of a thin Space.

The reafon why I propofe . to be Caft and Rubb'd one fixth part thicker than a thin Space, is only that it may be readily diftinguished from :, -; which are two fixth parts, three fixth parts, four fixth parts, five fixth parts thicker than a thin Space. And for fix fixth parts thicker than a thin Space, two thin Spaces does it.

The manner of adjusting these several Sixth Parts of Thicknesses is as follows. You may try if fix . exactly agree, and be even with seven thin Spaces; (or, which is all one, a Body) for then is each of those fix . one fixth part thicker than a thin Space, because it drives out a thin Space in fix thin Spaces. And you may try if fix : be equal to a Body and one thin Space; for then is each : two fixth parts thicker than a thin Space. If fix , be equal to nine thin Spaces, then each , is three fixth parts of a thin Space thicker than a thin Space. If fix be be equal to ten thin Spaces, then each - is four fixth parts of a thin Space thicker than a thin Space. If fix ; be equal to eleven thin Spaces, then each ; is five fixth parts of a thin Space thicker than a thin Space.

Now, as aforefaid, a thin Space being one feventh part of the Body, and the thin Space thus divided, you have the whole Body actually divided into forty and two equal parts, as I have divided them in my Drafts of Letters down the Sides, and in the Bottom Line.

Though I have thus shewed how to divide a thin Space into fix equal Parts, yet when the Letter to be Cut proves of a small Body, the thin Space divided into two equal Parts may ferve: If it prove bigger, into three or four equal Parts: And of the largest Bodies, they may be divided into fix, as aforefaid.

If now you would make a *Gage* for any number of thin Spaces and Sixth Parts of a thin Space, you must take one thin Space less than the number of thin Spaces proposed, and add . : , - ; according as the number of fixth Parts of a thin Space require; and to those complicated Thicknesses you may file a square Notch on the edge of the thin Plate aforefaid, which shall be a standing Gage or Measure for that number of thin Spaces and fixth Parts of a thin Space.

All the Exception against this way of Measuring is, that thin Spaces cast in Metal may be subject to bow, and so their Thicknesses may prove deceitful. But, in Answer to that, I say, you may, if you will, Cast Caft I for two thin Spaces thick, e for three thin Spaces thick, S for four thin Spaces thick, L for five thin Spaces thick, D for fix thin Spaces thick, or any other Letters near these several Thickness, as you think fit; only remember, or rather, make a Table of the number of thin Spaces that each Letter on the Shank is Cast for. And by complicating the Letters and Points, as aforesaid, you will have any Thickness, either to make a Gage by, or to use otherwise.

On the other Edge of the *Face-Gage* you may file three other Notches, of the fame Width with those on the former Edge, for the Long, the Affending, and Short Letters. But though the two fides of each of these Notches are parallel to each other, yet is not the third fide square to them, but hath the fame Slope the *Italick* hath from the *Roman*; as you may see in the Figure at $b \ b \ b$.

¶. 6. Of Italick, and other Standing Gages.

These Gages are to measure (as aforefaid) the Slope of the *Italick* Stems, by applying the Top and Bottom of the Gage to the Top and Bottom Lines of the Letters, and the other Side of the Gage to the Stem: for when the Letter complies with these three fides of the Gage that Letter hath its true Slope.

The manner of making these Gages (and indeed all other Angular Gages) is thus.

Place one Point of a Pair of Steel *Dividers* upon the thin Plate aforefaid, at the Point c or d (in Fig. Fig. D in Plate 10.) and with the other Point defcribe a fmall fine Arch of a Circle; as, e f or g h. In this Arch of the Circle muft be fet off on the Gage a 110 Degrees, and on the Gage b 70 Degrees, and draw from the Centres c and d two ftraight Lines through those numbers of Degrees: Then Filing away the Plate between the two Lines, the Gages are finished.

To find the Measure of this, or any other number of Degrees, do thus; Describe a Circle on a piece of Plate-Brass of any Radius (but the larger the better) draw a straight Line exactly through the Centre of this Circle, and another straight Line to cut this straight Line at right Angles in the Centre, through the Circle; fo shall the Circle be divided into four Quadrants: Then fix one Foot of your Compasses (being yet unstirr'd) in one of the Points where any of the straight Lines cuts the Circle, and extend the moving Foot of your Compasses where it will fall in the Circle, and make there a Mark, which is 60 Degrees from the fixed Foot of the Compasses: Then fix again one Foot of your Compasses in the Intersection of the straight Line and Circle that is next the Mark that was made before, and extend the moving Foot in the fame Quadrant towards the straight Line where you first pitch'd the Foot of your Compasses, and with the moving Foot make another Mark in the Circle. These two Marks divide the Quadrant into three equal Parts: The fame way you may divide the other three Quadrants; fo fhall the whole Circle be divided into twelve equal Parts; and each of these twelve equal parts contain tain an Arch of thirty Degrees: Then with your Dividers divide each of these 30 Degrees into three equal Parts, and each of these three equal Parts into two equal Parts, and each of these two equal Parts into five equal Parts, fo shall the Circle be divided into 360 equal Parts, for your use.

To use it, describe on the Centre of the Circle an Arch of almost a Semi-Circle: This Arch must be exactly of the fame Radius with that I prefcribed to be made on the Gages a b, from e to f, and from g to h; then count in your Circle of Degrees from any Diametral Line 110 Degrees; and laying a straight Ruler on the Centre, and on the 110 Degrees aforefaid, make a small Mark through the fmall Arch; and placing one Foot of your Compasses at the Intersection of the small Arch, with the Diametral Line, open the other Foot to the Mark made on the fmall Arch for 110 Degrees, and tranffer that Distance to the small Arch made on the Gage: Then through the Marks that the two Points of your Compasses make in the small Arch on the Gage, draw two straight Lines from the Centre c: and the Brass between those two straight Lines being filed away, that Gage is made. In like manner you may fet off any other number of Degrees, for the making of any other Gage.

In like manner, you may measure any Angle in the Drafts of Letters, by describing a small Arch on the Angular Point, and an Arch of the same Radius on the Centre of your divided Circle: For then, placing one Foot of your Compasses at the Intersection of the small Arch with either of the straight Lines



Lines proceeding from the Angle in the Draft, and extending the other Foot to the Interfection of the fmall Arch, with the other ftraight Line that proceeds from the Angle, you have between the Feet of your Compasses, the Width of the Angle; and by placing one Foot of your Compasses at the Interfection of any of the straight Lines that proceed from the Centre of the divided Circle, and the straight Arch you made on it, and making a Mark where the other Foot of your Compasses falls in the faid straight Arch, you may, by a straight Ruler laid on the Centre of the divided Circle, and the Mark on the straight Arch, see in the Limb of the Circle the number of Degrees contained between the Diametral, or straight Line and the Mark.

If you have already a dividing-Plate of 360 Degrees, of a larger Radius than the Arch on your *Gage*, you may fave your felf the labour of dividing a Circle (as aforefaid,) and work by your dividing-Plate as you were directed to do with the Circle that I fhewed you to divide.

In these Documents I have exposed my self to a double Censure; First, of *Geometricians*: Secondly, of *Letter-Cutters*. *Geometricians* will censure me for writing anew that which almost every young Beginner knows: And *Letter-Cutters* will censure me for proposing a Rule for that which they dare pretend they can do without Rule.

To the Geometricians I crofs the Cudgels: yet I writ this not to them; and I doubt I have written fuperfluoufly to Letter-Cutters, becaufe I think few of them either will or care to take pains to understand thefe

Sect. XII.

these small Rudiments of Geometry. If they do, and be ingenious, they will thank me for difcovering this Help in their own Way, which few of them know. For by this Rule they will not only make Letters truer, but also quicker, and with less care; because they shall never need to stamp their Counter-Punch in Lead, to fee how it pleafes them; which they do many times, before they like their Counter-Punch, (be it of A A V v W w V W, and feveral other Letters) and at last finish their Counter-Punch but with a good Opinion they have that it may do well, though they frequently fee it does not in many Angular Letters on different Bodies Cut by the fame Hand. And were Letter-Cutting brought to fo common Practice as Joynery, Cabinet-making, or Mathematical Instrument-making, every young Beginner should then be taught by Rules, as they of these Trades are; because Letter-Cutting depends as much upon Rule and Compass as any other Trade does.

You may in other places, where you find most Convenience (as at i) make a Square, which may stand you in stead for the Squaring the Face and Stems of the *Punch* in *Roman* Letters, and also in many other Uses.

And you may make Gages, as you were taught before to try the Counter-Punches of Angular Letters; as, A K M N V X Y Z, Romans and Italicks, Capitals and Lower-Cafe. But then, that you may know each diftinct Gage, you may engrave on the feveral respective Gages, at the Angle, A A 4 & c. For by examining by the Drafts of Letters, what Angle their Infides make, you may fet that Angle off, and make

Digitized by Google

make the Gage as you were taught before, in the Gage for the Slope of Italicks.

¶. 7. Of the Liner.

The Liner is marked E in Plate 10. It is a thin Plate of Iron or Brass, whose Draft is sufficient to express the Shape. The Use of it is on the underedge a b (which is about three Inches long) and is made truly straight, and pretty sharp or fine; that being applied to the Face of a *Punch*, or other piece of Work, it may shew whether it be straight or no.

¶. 8. Of the Flat-Table.

The Flat-Table at F in Plate 10. The Figure is there fufficient. All its Ufe is the Table F, for that is about one Inch and an half fquare, and on its Superficies exactly straight and flat. It is made of Iron or Brass, but Brass most proper. Its Use is to try if the Shank of a *Punch* be exactly Perpendicular to its Face, when the Face is set upon the *Table*; for if the Shank stand then directly upright to the Face of the *Table*, and lean not to any fide of it, it is concluded to be perpendicular.

It hath feveral other Uses, which, when we come to *Casting* of *Letters*, and *Justifying* of *Matrices*, shall be shewn.

¶. 9.

93



¶. 9. Of the Tach.

The Tach is a piece of Hard-Wood, (Box is very good) about three Inches broad, fix Inches long, and three quarters of an Inch thick. About half its Length is faitned firm down upon the Work-Bench, and its other half projects over the hither Edge of it. It hath three or four Angular Notches on its Fore-end to reft and hold the Shank of a Punch fteady when the End of the Punch is forewed in the Hand-Vice, and the Hand-Vice held in the Left Hand, while the Work-man Files or Graves on it with his Right Hand.

Inftead of Fastning the Tach to the Bench, I Saw a square piece out of the further half of the Tach, that it may not be too wide for the Chaps of the Vice to take and screw that narrow End into the Chaps of the Vice, because it should be less cumbersome to my Work-Bench.

¶. 10. Of Furnishing the Work-Bench.

The Work-man hath all his great Files placed in Leather Noofes, with their Handles upwards, that he may readily diftinguish the File he wants from another File. These Noofes are nailed on a Board that Cases the Wall on his Right Hand, and as near his Vice as Convenience will admit, that he may the readier take any File he wants.

He hath also on his Right Hand a Tin Pot, of about a Pint, with small *Files* standing in it, with their their Handles downwards, that their Blades may be the readier feen. Thefe fmall *Files* are called *Watchmakers Files*, and the *Letter-Cutter* hath occafion to ufe thefe of all Shapes, viz. *Flat*, *Pillar*, *Square*, *Triangular*, *Round*, *Half-Round*, *Knife-Files*, &c.

He also provides a shallow square Box, of about five Inches long, and three Inches broad, to lay his small Instruments in; as, his *Gages*, his *Liner*, some common *Punches*, &c. This Box he places before him, at the further fide of the *Work-Bench*.

He also provides a good Oyl-Stone, to sharpen his Gravers and Sculpters on. This he places at some distance from the Vice, on his Left Hand.

§. 13. ¶. 1. Of Letter-Cutting.

The Letter-Cutter does either Forge his Steel-Punches, or procures them to be forged; as I shewed, Numb. 1. Fol. 8, 9, 10. in Vol. I. &c. But great care must be taken, that the Steel be sound, and free from Veins of Iron, Cracks and Flaws, which may be discerned; as I shewed in Numb. 3. Vol. I. For if there be any Veins of Iron in the Steel, when the Letter is Cut and Temper'd, and you would Sink the Punch into the Copper, it will batter there: Or it will Crack or Break if there be Flaws.

If there be Iron in it, it must with the Chissel be fplit upon a good Blood-Red-Heat in that place, and the Iron taken or wrought out; and then with another, or more Welding Heat, or Heats, well doubled up, and laboured together, till the Steel become a found entire piece. This Operation Smiths call Well Currying of the Steel. If If there be Flaws in it, you must also take good Welding Heats, so hot, that the contiguous fides of the Flaws may almost Run: for then, snatching it quickly out of the Fire, you may labour it together till it become close and sound.

Mr. Robinson, a Black-Smith of Oxford, told me a way he uses that is ingenious, and seems rational: For if he doubts the Steel may have fome fmall Flaws that he can fcarce difcern, he takes a good high Blood-Red Heat of it, and then twifts the Rod or Bar (as I shewed, Numb. 3. Vol. I.) which Twifting winds the Flaws about the Body of the Rod, and being thus equally disposed, more or less, into the Out-fides of the Rod, according as the Pofition of the Flaw may be, allows an equal Heat on all fides to be taken, because the Out-fides heat faster than the In-fide; and therefore the Out-fides of the Steel are not thus fo fubject to Burn, or Run, as if it fhould be kept in the Fire till the Middle, or In-fide of it should be ready to Run. And when the Steel is thus well welded, and foundly laboured and wrought together with proper Heats, he afterwards reduces it to Form.

Now, that I may be the better underftood by my Reader as he reads further, I have, in *Plate* 10. at *Fig.* G defcribed the feveral Parts of the *Punch*; which I here explain.

G The Face.

a a, b b The Thicknefs.

a b, a b The Heighth.

a c, b c, b c The Length of the Shank, about an Inch and three quarters long.

c c c The Hammer-End. This



This is no ftrict Length for the Shank, but a convenient Length; for fhould the Letter Cut on the Face be fmall, and confequently, the Shank fo too, and the Shank much longer, and it (as feldom it is) not Temper'd in the middle, it might, with Punching into Copper, bow in the middle, either with the weight of the Hammer, or with light reiterated Blows: And fhould it be much fhorter, there might perhaps Finger-room be wanting to manage and command it while it is Punching into the Copper. But this Length is long enough for the biggeft Letters, and fhort enough for the fmalleft Letters.

The Heighth and Thickness cannot be affign'd in general, because of the diversity of Bodies, and Thickness of Letters: Besides, some Letters must be Cut on a broad Face of Steel, though, when it is Cut, it is of the same Body; as all Letters are, to which *Counter-Punches* are used; because the Striking the *Counter-Punch* into the Face of the *Punch* will, if it have not strength enough to contain it, break or crack one or more fides of the *Punch*, and so spoil it. But if the Letter be wholly to be Cut, and not Counter-Punch'd, as I shall hereafter hint in general what Letters are not, then the Face of the *Punch* need be no bigger, or, at least, but a small matter bigger than the Letter that is to be cut upon it.

Now, If the Letter be to be Counter-punch'd, the Face of the *Punch* ought to be about twice the Heighth, and twice the Thickness of the Face of the *Counter-Punch*; that so, when the *Counter-Punch* is struck just on the middle of the Face of the *Punch*, a con-

8

convenient Substance, and confequently, Strength of Steel on all its Sides may be contained to refist the Delitation, that the Sholder or Beard of the *Counter-Punch* finking into it, would elfe make.

If the Letter-Cutter be to Cut a whole Set of Punches of the fame Body of Roman and Italica, he provides about 240 or 260 of these Punches, because so many will be used in the Roman and Italica Capitals and Lower-Case, Double-Letters, Swash-Letters, Accented Letters, Figures, Points, &c. But this number of Punches are to have several Heighths and Thicknesses, though the Letters to be Cut on them are all of the same Body.

What Heighth and Thickness is, I have shewed before in this §, but not what Body is; therefore I shall here explain it.

By Body is meant, in Letter-Cutters, Founders and Printers Language, the Side of the Space contained between the Top and Bottom Line of a Long Letter. As in the Draft of Letters, the divided Line on the Left Hand of A is divided into forty and two equal Parts; and that Length is the Body, thus: J being an Ascending and Descending Letter, viz. a long Letter, stands upon forty two Parts, and therefore fills the whole Body.

There is in common Use here in *England*, about eleven Bodies, as I shewed in §. 2. \P . 2. of this Volumne.

I told you even now, that all the *Punches* for the fame Body muft not have the fame Heighth and Thicknefs: For fome are Long; as, J j Q, and feveral others; as you may fee in the Drafts of Letters: and thefe long Letters fland upon the whole Heighth of the Body. The



The Ascending and Descending Letters reach from the Foot-Line, up to the Top-Line; as all the Capital Letters are Ascending Letters, and so are many of the Lower-Case Letters; as, b d f, and several others. The Descending Letters are of the same Length with the Ascending Letters; as, g p q and several others. These are contained between the Head-Line and the Bottom-Line. The Short Letters are contained between the Head-Line and the Bottom-line. These are three different Sizes of Heighth the *Punches* are made to, for Letters of the fame Body. But in proper place I shall handle this Subject more large and diffinctly.

And as there is three Heighths or Sizes to be confidered in Letters Cut to the fame Body, fo is there three Sizes to be confidered, with refpect to the Thickneffes of all these Letters, when the *Punches* are to be Forged: For fome are m thick; by m thick is meant m *Quadrat* thick, which is just fo thick as the Body is high: Some are n thick; that is to say, n *Quadrat* thick, viz. half fo thick as the Body is high: And fome are Space thick; that is, one quarter fo thick as the Body is high; though Spaces are feldom Cast fo thick, as shall be shewed when we come to Casting: and therefore, for distinction sake, we shall call these Spaces, Thick Spaces.

The first three Sizes fit exactly in Heighth to all the Letters of the fame Body; but the last three Sizes fit not exactly in Thickness to the Letters of the fame Body; for that some few among the Capitals are more than m thick, fome less than m thick, and more than n thick; and some less than n thick, and more more than Space thick; yet for Forging the Punches, these three Sizes are only in general Confidered, with Exception had to $\cancel{E} \cancel{E} \cancel{Q}$, and most of the Swash Letters; which being too thick to stand on an m, must be Forged thicker, according to the Work-man's Reason.

After the Work-man has accounted the exact number of Letters he is to Cut for one Set, he confiders what number he shall use of each of these feveral Sizes in the *Roman*, and of each of these feveral Sizes in the *Italick*; (for the *Punches* of *Romans* and *Italicks*, if the Body is large, are not to be Forged to the same shall be shewed by and by) and makes of a piece of Wood one Pattern of the several Sizes that he must have each number Forged to. Upon every one of these Wooden Patterns I use to write with a Pen and Ink the number of *Punches* to be Forged of that Size, less afterwards I might be troubled with Recollections.

I fay (for Example) He confiders how many long Letters are m thick, how many long Letters are n thick, and how many long Letters are Space thick, in the *Roman*; and alfo confiders which of thefe must be Counter-punch'd, and which not: For (as was faid before) those Letters that are to be Counter-punch'd are to have about twice the Heighth and twice the Thickness of the Face of the *Counter-Punch*, for the Reason aforesaid. But the Letters not to be Counter-punch'd need no more Substance but what will just contain the Face of the Letter; and makes of these three Sizes three Wooden Patterns, of the exact Length, Heighth and Thickness that the Steel *Punches* are to be Forged to. He



He also counts how many are Ascendents and Descendents, m-thick, n-thick, and Space thick; still confidering how many of them are to be Counter-punch'd, and how many not; and makes Wooden Patterns for them.

The like he does for fhort Letters; and makes Wooden Patterns for them, for Steel *Punches* to be Forged by.

And as he has made his Patterns for the Roman, fo he makes Patterns for the *Italick* Letters alfo: for the fame shap'd Punches will not ferve for Italick, unless he should create a great deal more Work to himself than he need do: For Italick Punches are not all to be Forged with their fides fquare to one another, as the Romans are; but only the highest and lowest fides must stand in Line with the highest and lowest fides of the Roman; but the Right and Left Hand fides ftand not parallel to the Stems of the Roman, but must make an Angle of 20 Degrees with the Roman Stems: fo that the Figure of the Face of the Punch will become a Rhomboides, as it is called by Geometricians, and the Figure of this Face is the Slope that the Italick Letters have from the Roman, as in proper place shall be further shewed. Now, should the Punches for these Letters be Forged with each fide square to one another, the Letter-Cutter would be forced to fpend a great deal of Time, and take great pains to File away the fuperfluous Steel about the Face of the Letter when he comes to the Finishing of it, especially in great Bodied Letters. Yet are not all the Italick Letters to be Forged on the Slope; for the *Punches* of fome of them, as the mn,

8*

m n, and many others, may have all, or, at leaft, three of their fides, fquare to one another, though their Stems have the common Slope, becaufe the ends of their Beaks and Tails lie in the fame, perpendicular with the Outer Points of the Bottom and Top of their Stems, as is fhewed in the Drafts of Letters.

Though I have treated thus much on the Forging of Punches, yet must all what I have faid be underftood only for great Bodied *Punches*; viz. from the Great Primer, and upwards. But for fmaller Bodies; as English, and downwards, the Letter-Cutter generally, both for Romans and Italicks, gets fo many fquare Rods of Steel, Forged out of about two or three Foot in Length, as may ferve his purpofe; which Rods he elects as near his Body and Sizes as his Judgment will ferve him to do; and with the edge of a Half-round File, or a Cold-Chiffel, cuts them into fo many Lengths as he wants Punches. Nay, many of these Rods may ferve for fome of the fmall Letters in fome of the greater Bodies; and alfo, for many of their Counter-Punches.

Having thus prepared your *Punches*, you must Neal them, as I shewed in *Numb.* 3. Vol. I.

¶. 2. Of Counter-Punches.

The Counter-Punches for great Letters are to be Forged as the Letter-Punches; but for the fmaller Letters, they may be cut out of Rods of Steel, as aforefaid. They must also be well Neal'd, as the Punches. Then must one of the ends be Filed away on on the out-fide the Shank, to the exact fhape of the in-fide of the Letter you intend to Cut. For Example, If it be A you would Cut; This Counter-Punch is easie to make, because it is a Triangle; and by measuring the In-fide of the Angle of A in the Draft of Letters, as you were taught, §. 12. ¶. 6. you may make on your Standing Gage-Plate a Gage for that Angle: So that, let the Letter to be Cut be of what Body you will, from the least, to the biggest Body, you have a Standing Gage for this Counter-Punch, so oft as you may have occasion to Cut A.

The Counter-Punch of A ought to be Forged Triangularly, especially towards the Punching End, and Tryed by the A Gage, as you were taught to use the Square, Numb. 3. Vol. I. Yet, for this and other Triangular Punches, I commonly referve my worn out three square Files, and make my Counter-Punch of a piece of one of them that best fits the Body I am to Cut.

Having by your A-Gage fitted the Top-Angle and the Sides of this Counter-Punch, you must adjust its Heighth by one of the three Face-Gages mentioned in §. 12. ¶. 5. viz. by the Afcending Face-Gage; for A is an Afcending Letter. By Adjusting, I do not mean, you must make the Counter-Punch fo high, as the Depth of the Afcending Face-Gage; because in this Letter here is to be confidered the Top and the Footing, which strictly, as by the large Draft of A, make both together five fixth Parts of a thin Space: Therefore five fixth Parts must be abated in the Heighth of your Counter-Punch, and it must be but four thin Spaces, and one fixth part of a thin Space Space high, because the Top above the Counter-Punch, and the Footing below, makes five fixth Parts of a thin Space, as aforefaid.

Therefore, to measure off the Width of four thin Spaces and one fixth Part of a thin Space, lay three thin Spaces, or, which is better, the Letter e, which is three thin Spaces, as aforefaid; and . which is one thin Space and one fixth part of a thin Space, upon one another; for they make together, four thin Spaces, and one fixth part of a thin Space; and the thickness of these two Measures shall be the Heighth of the *Counter-Punch*, between the Footing and the Inner Angle of A. And thus, by this Example, you may couple with proper Measures either the whole Forty two, which is the whole Body, or any number of its Parts, as I told you before.

This Measure of four thin Spaces and one fixth part of a thin Space is not a Measure, perhaps, used more in the whole Set of Letters to be Cut to the present Body, therefore you need not make a Standing Gage for it; yet a prefent Gage you must have: Therefore use the Sliding Gage (described in §. 12. \P . 4. and *Plate* 10. at B.) and move the Socket c c on the Beam a a, till the Edge of the Sholder of the Square of the Socket at the under-fide of the Beam stands just the Width of four thin Spaces and one fixth part of a thin Space, from the Point of the Tooth b; which you may do by applying the Meafure aforefaid just to the Square and Point of the Tooth; for then if you Screw down the Screw in the upper fide of the Sliding Socket, it will fasten the Square at that distance from the Point of the Tooth.

And by again applying the fide of the Tooth. Square to the Foot of the Face of the Counter-*Punch*, you may with the Tooth defcribe a fmall race, which will be the exact Heighth of the Counter-Punch for A. But A hath a Fine stroak within it, reaching from Side to Side, which by the large Draft of A, you may find that the middle of this crofs stroak is two Thin Spaces above the bottom of this Counter-Punch; and with your common Sliding-Gage measure that distance as before, and fet off that distance also on the Face of your Counter-Then with the edge of a Fine Knife-File, Punch. File straight down in that race, about the depth of a Thin Space, or fomewhat more; So shall the Counter-Punch for A be finisht. But you may if you will, take off the Edges or Sholder round about the Face of the Counter-Punch, almost fo deep as you intend to strike it into the *Punch*: for then the Face of the Counter-Punch being Filed more to a Point, will eafier enter the *Punch* than the broad Flat-Face.

But note, That if it be a very Small Bodied A you would make, the Edge of a Thin Knife-File may make too wide a Groove: In this cafe you must take a peece of a well-Temper'd broken Knife, and strike its Edge into the Face of the Counter-Punch, as aforefaid.

¶. 3. Of Sinking the Counter-Punches.

Having thus finisht his Counter-Punch, he Hardens and Tempers it, as was taught Numb. 3. fol. 57, 58. Vol. I. And having also Filed the Face of his Punch he he intends to cut his *A* upon, pretty Flat by guefs, he Screws the Punch upright, and hard into the Vice: And fetting the Face of his *Counter-Punch* as exactly as he can, on the middle of the Face of his Punch, he, with an Hammer fuitable to the Size of his *Counter-Punch*, ftrikes upon the end of the *Counter-Punch* till he have driven the Face of it about two Thin Spaces deep into the Face of the Punch. So fhall the *Counter-Punch* have done its Office.

But if the Letter to be Counter-Puncht be large, as Great Primmer, or upwards, I take a good high Blood red Heat of it, and Screw it quickly into the Vice; And having my Counter-Punch Hard, not Temper'd, because the Heat of the Punch softens it too fast: And also having before-hand the Counter-Punch Screwed into the Hand-Vice with its Shank along the Chaps, I place the Face of the Counter-Punch as before, on the middle of the Face of the Punch, and with an Hammer drive it in, as before.

Taking the Punch out of the Vice, he goes about to Flat and Smoothen the Face in earneft; for it had been to no purpose to Flat and Smoothen it exactly before, because the Sinking of the *Counter-Punch* into it, would have put it out of Flat again.

But before he Flats and Smoothens the Face of the Punch, He Files by guess the superfluous Steel away about the Face of the Letter, viz. so much, or near so much, as is not to be used when he comes to finish up the Letter, as in this present Letter A, which standing upon a Square Face on the Punch, meets in an Angle at the Top of the Letter. Therefore the Sides of that Square must be Filed away to

Digitized by Google

to an Angle at the Top of the Face of the Punch. But great care must be taken, that he Files not more away than he should: For he confiders that the left hand Stroak of \mathcal{A} is a Fat Stroak, and that both the left-hand and the right-hand Stroak too, have Footings, which he is careful to leave Steel enough in their proper places for.

The reason why these are now Fil'd thus away, and not after the Letter is finisht, is, Because in the Flatting the Face there is now a less Body of Steel to File away, than if the whole Face of the Punch had remain'd intire: For though the following ways are quick ways to Flatten the Face, yet confidering how tenderly you go to Work, and with what Smooth Files this Work must be done, the riddance made will be far less when a broad Face of *Steel* is to be Flatned, than when only fo much, or very little more than the Face of the *Letter* only is to be Flatned.

To Flat and Smoothen the Face of the Punch, he uses the *Flat-Gage*, (described §. 12. ¶. 3. and *Plate* 10. at A.) thus, He fits one convex corner of the Shank of the Punch, into the Concave corner of the *Flat-Gage*, and so applies his *Flat-Gage-Punch* and all to the Face of the *Ufing-File*, and lets the *Counter-Puncht* end, viz. the Face of the Punch Sink down to the Face of the *Ufing-File*: And then keeping the convex Corner of the Shank of the Punch close and steddy against the Concave corner of the *Flat-Gage*, and pressing with one of his Fingers upon the then upper end of the Punch, viz. the Hammer-end, he also at the fame time, presses the the lower end of the Punch, viz. The Face against the Ufing-File, and thrusts the Flat-Gage and Punch in it fo oft forwards, till the extuberant Steel on the Face, be Rub'd or Fil'd away: which he knows partly by the alteration of colour and Fine Furrows made by the Ufing-File on the Face of the Punch, and partly by the falling away of the parts of the Face that are not yet toucht by the Ufing-File: So that it may be faid to be truly Flat: which he knows, when the whole Face of the Punch touches upon the Flat of the Ufing-File, or at least, fo much of the Face as is required in the Letter: For all Counter-Puncht-Letters, as aforefaid, must have a greater Face of Steel than what the bare Letter requires: for the reason aforefaid.

Another way I use is thus. After I have Fil'd the Face as true as I can by guess, with a Rough-Cut-File, I put the Punch into an Hand-Vice, whofe Chaps are exactly Flat, and straight on the upper Face, and fink the Shank of the Punch fo low down in the Chaps of the Hand-Vice, that the low fide of the Face of the Punch may lye in the fame Plain with the Chaps; which I try with the Liner. For the Liner will then shew if any of the Sides stand higher than the Plain of the Chaps: Then I Screw the Punch hard up, and File off the rifing fide of the Punch, which brings the Face to an exact Level: For the Face of the Chaps being Hard Steel, a File cannot touch them, but only take off the aforefaid Rifing parts of the Face of the Punch, till the Smooth-File has wrought it all over exactly into the fame Plain with the Face of the Chaps of the Hand-Vice. Some



Some Letter-Cutters work them Flat by Hand, which is not only difficult, but tedious, and at the beft, but done by guess.

The inconvenience that this Tool is fubject to, is, That with much using its Face will work out of Flat. Therefore it becomes the Workman to examine it often, and when he finds it faulty to mend it.

When they File it Flat by Hand, they Screw the Shank of the Punch perpendicularly upright into the Chaps of the Vice, and with a Flat-Bastard-Cut-File, of about Four Inches long, or if the Punch be large, the File larger, according to difcretion, and File upon the Face, as was shewn Numb. I. fol. 15, 16. Then they take it out of the Vice again, and holding up the Face Horizontally between the Sight and the Light, examine by nice observing whether none of its Angles or Sides are too high or too low. And then Screwing it in the Vice again, as before, with a Smooth-Cut-File, he at once both Files down the Higher Sides or Angles, and Smoothens the Face of the Punch. But yet is not this Face fo perfectly Flatned, but that perhaps the middle of it rifes more or lefs, above the Sides: And then he Screws it in his Hand-Vice, and leans the Shank of the Punch against the Tach, pretty near upright, and fo as he may best command it, and with a Watch-Makers Half-Round-Sharp-Cut-File, Files upon it with the Flat-Side of his File; But fo that he scarce makes his forward and backward Stroaks longer than the breadth of the Face of his Punch, left in a long Stroak, the hither or farther end of his File should Mount or Dip, and theretherefore keeps his File, with the Ball of his Finger upon it, clofe to the Face of the Punch. Then with the Liner he examines how Flat the Face of the Punch is, and if it be not yet Flat, as perhaps it will not be in feveral Trials, he again reiterates the laft procefs with the *Small-Half-Round-File*, till it be Flat. But he often Files crofs the Furrows of the File, as well becaufe it makes more riddance, as becaufe he may better difcern how the File bears on the Face of the Punch.

When it is Flat, he takes a Small well-worn Half-Round-File, and working (as before) with the Sharp-Cut-File, he Smoothens the Face of the Punch.

Having thus Flatted the Face of the Punch, and brought the Letter to fome appearance of Form, He Screws the Punch in the Hand-Vice, but not with the Shank perpendicular to the Chaps, but fo as the Side he intends to File upon may stand upwards and allope too, and make an Angle with the Chaps of the Hand-Vice. And holding the Hand-Vice steddy in his left hand, he rests the Shank of the Punch pretty near its Face upon the Tach: and then with a fmall Flat-File, called a Pillar-File, in his right hand, holding the Smooth Thin Side of it towards the Footing of the Stem, he Files that Stem pretty near its due Fatness, and fo by feveral reiterated proffers, left he should File too much of the Stem away, he brings that Stem at last to its true Fatness. Then he measures with the Ascending Face-Gage, the Heighth of the Letter: For though the Counter-Punch was imagin'd (as

(as aforefaid) to be made to an exact Heighth for the infide of the Letter; yet with deeper or fhallower Sinking it into the *Punch*, the infide oft proves higher or lower: Becaufe, as aforefaid, the Superficies of the Face of the *Counter-Punch* is lefs than the true measure. But as it runs Sholdering into the Shank of the *Counter-Punch* the Figure or Form of the infide becomes bigger than the infide of the Letter ought to be. Therefore the deeper this Sholdering Shank is funk into the Face of the *Punch*, the higher and broader will the Form of the infide of the Letter be, and the fhallower it is Sunk in, the Shorter and Narrower by the Rule of Contraries.

He measures, as I said, with the Assending Face-Gage, and by it finds in what good Size the Letter is. If it be too high, as most commonly it is, because the Footing and Top are yet left Fat, then with several proffers he Files away the Footing and Top, bringing the Heighth nearer and nearer still, confidering in his Judgment whether it be properest to File away on the Top or Footing, till at last he fits the Heighth of the Letter by the Assending Face-Gage.

But though he have fitted the Heighth of the Letter, yet if the *Counter-Punch* were made a little too little, or Sunk a little too fhallow, not only the Footing will prove too Fat, but the Triangle above the Crofs-ftroke of A will be too fmall; or if too big, the Footing and part of the Top will be Filed away, when it is brought to a due Heighth, and then the Letter is Spoil'd, unlefs it be fo deep Sunk, that

that by working away the Face, as aforefaid, he can regain the Footing and Top through the Slope-fholdering of the *Counter-Punch*, and also keep the infide of the Letter deep enough.

But if the Footing be too Fat or the Triangle of the Top too little in the Infide, he uses the Knifebackt Sculpter, and with one of the edges or both, that proceeds from the Belly towards the Point of the Sculpter (which edges we will for distinction fake call Angular edges) he by degrees and with feveral proffers Cuts away the Infide of the Footing, or opens the Triangle at the Top or both, till he hath made the Footing lean enough, and the Triangle big enough.

But if he works on the Triangle of the Top, he is careful not to Cut into the Straight of the Infide lines of the Stems, but to keep the Infides of that Triangle in a perfect ftraight line with the other part of the Infide of the Stem.

The fmall arch of a Circle on the Top of A is Fil'd away with a Sizable Round-File. And fo for all other Letters that have Hollows on their Outfides; he fits himfelf with a fmall File of that fhape and Size that will fit the Hollow that he is to work upon: For thus the Tails of Swash Letters in Italick Capitals are Fil'd with half Round Files Sizable to the Hollows of them. But I instead of Round or Half-Round Files, in this Case, bespeak Pillar Files of several Thickneffes, and cause the *File-maker* to Round and Hatch the Edges: which renders the File strong and able to endure hard leaning on, without Breaking, which Round or Half-Round Files will not Bear.

I need

I need give no more Examples of Letters that are to be Counter-punched: And for Letters that need neither Counter-punching or Graving, they are made as the Out-fides of \mathcal{A} , with Files proper to the fhapes of their Stroaks.

¶. 4. Of Graving and Sculping the Infides of Steel Letters.

The Letter-Cutter elects a Steel Punch or Rod, a fmall matter bigger than the Size of the Letter he is to Cut; because the Topping or Footing Stroaks will be stronger when they are a little Bevell'd from the Face. The Face of these Letters not being to be Counter-punched are first Flatned and Smoothed, as was shewed, \P . 3. Then with the proper Gage, viz. the Long, the Ascending, or elfe the Short Face-Gage, according as the Letter is that he intends to Cut, He measures off the exact Heighth of the Letter, Thus; He first Files one of the Sides of the Face of the Punch (viz. that Side he intends to make the Foot of his Letter) exactly straight; which to do, he fcrews his Punch pretty near the bottom end, with its intended Foot-fide uppermoft, allope into one end of the Chaps of his Hand-Vice. So that the Shank of the Punch lies over the Chaps of the Hand-Vice, and makes an Angle of about 45 Degrees with the Superficies of the Chaps of it: Then he lays the under fide of the Shank of his Punch allope upon his Tache, in one of the Notches of it, that will best fit the fize of his Punch, to keep it steady; and fo Files the Foot-Line of the Punch.

9

But

But he Files not athwart the fides of his *Punch*; for that might make the Foot-Line Roundish, by a Mounting and Dipping the Hand is prone to; as I shewed, Vol. I. Fol. 15, 16. But he holds his File fo as the Length of it may hang over the Length of the Shank of the Punch, and dip upon it at the Face of the Punch, with a Bevel, or Angle, of about 100 Degrees with the Face of the Punch. This Angle you may measure with the Beard-Gage, described in Plate 10. Fig. C. at k. Then Filing with the File in this Polition, the Foot-Line will be made a true straight Line. But yet he examines it too by applying the *Liner* to it; and holding the *Punch* and *Li*ner thus to the Light; If the *Liner* touches all the way on the Foot-Line, he concludes it true; if not, he mends it till it do.

Then he uses his proper Steel-Gage, and places the Sholder of it against the Shank of the Punch at the Foot-Line; and preffing the Sholder of the Steel-Gage close against the Foot-Line, he, with the Tooth of the Gage makes a Mark or Race on the fide of the Face, opposite to the Foot-line: And that Mark or Race shall be from the Foot-Line, the Bounds of the Heighth of that Letter.

Then on the Face he draws or marks the exact fhape of the Letter, with a Pen and Ink if the Letter be large, or with a fmooth blunted Point of a Needle if it be fmall: Then with fizable and proper fhaped and Pointed Sculptors and Gravers, digs or Sculps out the Steel between the Stroaks or Marks he made on the Face of the *Punch*, and leaves the Marks ftanding on the Face.

If

Digitized by Google

If the Letter be great he is thus to Sculp out, he then, with a Graver, Cuts along the Infides of the drawn or marked Stroaks, round about all the Hollow he is Cutting in. And having Cut about all the fides of that Hollow, he Cuts other straight Lines within that Hollow, close to one another (either parallel or allope, it matters not) till he have filled the Hollow with straight Lines; and then again, Cuts in the fame Hollow, athwart those straight Lines, till he fill the Hollow with Thwart Lines alfo. Which straight Lines, and the Cuttings athwart them, is only to break the Body of Steel that lies on the Face of the *Punch* where the Hollow must be; that fo the Round-Back'd Sculptor may the eafier Cut through the Body of the Steel, in the Hollow, on the Face of the *Punch*; even as I told you, *Numb*. 4. Vol. I. §. 2. the Fore-Plain makes way for the Fine Plains.

The Letter-Cutter does not expect to perform this Digging or Sculping at one fingle Operation; but, having brought the Infide of his Letter as near as he can at the first Operation, he, with the flat fide of a Well-worn, Small, Fine-Cut, Half-round File, Files off the Bur that his Sculptors or Gravers made on the Face of the Letter, that he may the better and nicelier difcern how well he has begun. Then he again falls to work with his Sculptors and Gravers, mending, as well as he can, the faults he finds; and again Files off the Bur as before, and mends fo oft, till the Infide of his Letter pleafes him pretty well. But before every Mending he Files off the Bur, which elfe, as aforefaid, would obscure and hide the true shape of his Stroaks. Having

Having well fhaped the Infide Stroaks of his Letter, he deepens the Hollows that he made, as well as he can, with his Sculptors and Gravers: And the deeper he makes these Hollows, the better the Letter will prove. For if the Letters be not deep enough, in proportion to their Width, they will, when the Letter comes to be Printed on, Print Black, and fo that Letter is spoiled.

How deep there Hollows are to be, cannot be well afferted, becaufe their Widths are fo different, both in the fame Letter, and in feveral Letters: Therefore he deepens them according to his Judgment and Reafon. For Example, O muft be deeper than A need be, becaufe the Hollow of O is wider than the Hollow of A; A having a Crofs Stroak in it; and the wider the Hollow is, the more apt will the wet Paper be to prefs deeper towards the bottom in Printing. Yet this in General for the Depth of Hollows; You may make them, if you can, fo deep as the *Counter-Punch* is directed to be ftruck into the Face of the Punch. See \P . 3. of this §.

Having with his Gravers and Sculptors deepned them fo much as he thinks convenient, he, with a *Steel Punch*, pretty near fit to the fhape and fize of the Hollow, and Flatted on its Face, Flattens down the Irregularities that the Gravers or Sculptors made, by ftriking with a proper Hammer, upon the Hammer-end of the *Punch*, with pretty light blows. But he takes great care, that this *Flat-Punch* be not at all too big for the Hollow it is to be ftruck into, left it force the fides of the Stroaks of the Letter out of their fhape: And therefore alfo it is, that he ftrikes but but eafily, though often, upon the end of the Flat-Punch.

Having finished the Inside, he works the Outsides with proper Files; as I shewed before, in Letter A; and smoothens and Pollishes the Outside Stroaks and Face with proper worn-out small *Watch-makers* Files.

The Infide and Outfide of the Face thus finished, he confiders what Sholdering the Shank of the Punch makes now with the Face, round about the Letter. For, as the Shank of the Letter stands farther off the Face of any of the Stroaks, the Sholdering will be the greater when the Letter is first made; because the Outfides of the Letter, being only shaped at first with Fine Small Files, which take but little Steel off, they are Cut Obtufely from the Shank to the Face, and the Steel of the Shank may with Rougher Files afterwards, be Cut down more Tapering to the Shank. For the Sholder of the Shank, as was faid before in this ¶, must not make an Angle with the Face, of above 100 Degrees; because else they would be, first, more difficult to Sink into Copper; And Secondly, The broad Sholders would more or less (when the Letter is Cast in such Matrices) and comes to the Prefs, be fubject, and very likely to be-fmear the Stroaks of the Letter; efpecially, with an Hard Pull, and too wet Paper; which fqueezes the Face of the Letter deep into the Paper, and fo fome part of the Broad Sholdering of the Letter, receiving the Ink, and preffing deep into the Paper, flurs the Printed Paper, and fo makes the whole Work shew very nasty and un-beautiful.

9*

For

117

For these Reasons it is, that the Shank of the Punch, about the Face, must be Filed away (at least, fo much as is to be Sunk into Copper) pretty clofe to the Face of the Letter; yet not fo as to make a Right Angle with the Face of the Letter, but an Obtuse Angle of about 100 Degrees: For, should the Shank be Filed away to a Right Angle, viz. a Square with the Face, if any Footing or Topping be on the Letter, these fine Stroaks will be more subject to break when the Punch is Sunk into Copper, than when the Angle of the Face and Shank is augmented; because then those fine Stroaks stand upon a stronger Foundation. Therefore he uses the Beard-Gage, and with that examines round about the Letter, and makes the Face and Shank comply with that.

Yet Swash-Letters, especially 2, whose Swashes come below the Foot-Line, and whofe Length reaches under the Foot-Line of the next Letter, or Letters in Composing, ought to have the Upper Sholder of that Swash Sculped down straight, viz. to a Right Angle, or Square with the Face; at leaft, fo much of it as is to be Sunk into Copper: Becaufe the Upper Sholder of the Swash would else be so broad, that it would ride upon the Face of the next Letter. Therefore the Swash-Letters being all Long Letters, the lower end of the Swashes reach as low as the Bottom-Line; which cannot be Filed Square enough down from the Head-Line, unless the Steel the Swash stands on, should be Filed from end to end, the length of the whole Shank of the Punch, which would be very tedious; and befides, would make

Digitized by Google

make that part of the Shank the Swash stands on so weak, that it would fcarce endure Striking into the Copper. Therefore, as I faid before, the Upper Sholder of the Swafh ought to be Sculped down: Yet I never heard of any Letter-Cutters that had the knack of doing it; but that they only Filed it as straight down as they could, and left the Letter-Kerner, after the Letter was Cast, to Kern away the Sholdering. Yet I use a very quick way of doing it; which is only by Resting the Back of a Graver at first, to make way; and afterwards a Sculptor, upon the Shank of the Punch, at the end of the Swafh, one while; and another while on the Shank, at the Head, that the Swash may be Sculped down from end to end: and Sculping fo, Sculp away great Flakes of the Steel at once, till I have Cut it down deep enough, and to a Right Angle.

Then he Hardens and Tempers the Punch; as was shewed, Numb. 3. Vol. I. Fol. 57, 58.

But though the *Punch* be Hardned and Temper'd, yet it is not quite finished: for, in the Hardning, the *Punch* has contracted a Scurf upon it; which Scurf must be taken off the Face, and so much of the fides of the Shank as is to be Sunk into Copper. Some *Letter-Cutters* take this Scurf off with small smooth Files, and afterwards with fine Powder of *Emerick*. The *Emerick* they use thus. They provide a Stick of Wood about two Handful long, and about a *Great-Primer*, or *Double-Pica* thick: Then in an Oyster-shell, or any sleight Concave thing, they powr a little Sallad-Oyl, and put Powder of *Emerick* to it, till it become of the Consistence of Batter made made for Pan-cakes. And ftirring this Oyl and *Eme*rick together, fpread or fmear the aforefaid Stick with the Oyl and *Emerick*, and fo rub hard upon the Face of the *Punch*, and alfo upon part of the Shank, till they have taken the Scurf clean off.

Mr. Walberger of Oxford uses another way. He makes fuch an Inftrument as is described in *Plate* 10. at H, which we will, for diffinction fake, call the Yoynt-Flat-Gage. This Inftrument confifts of two Cheeks about nine Inches long, as at b, and are fastned together at one end, as the Legs of a Carpenter's Joynt-Rule are in the Centre, as at c, but with a very strong Joynt; upon which Centre, or Joynt, the Legs move wider, or closer together, as occafion requires. Each Leg is about an Inch and a quarter broad, and an Inch and three quarters deep; viz. fo deep as the Shank of the Punch is long. At the farther end of the Shank b (as at d) is let in an Iron Pin, with an Head at the farther end, and a square Shank, to reach almost through a square Hole in the Shank b, that it twifts not about; and at the end of that Square, a round Pin, with a Male-Screw made on it, long enough to reach through the Shank a, and about two Inches longer, as at e; upon which Male-Screw is fitted a Nut with two Ears. which hath a Female-Screw in it, that draws and holds the Legs together, as occasion requires a bigger or less Punch to be held in a proper Hole. Through each of the adjoyning Infides of the Legs are made, from the Upper to the Lower Side, fix, feven, or eight Semi-Circular Holes (or more or lefs, according to difcretion) exactly Perpendicular to

to the upper and under Sides of each Leg, marked a a a a, b b b b. Each of these Semicircular Holes is, when joyned to its Match, on the other Leg to make a Circular Hole; and therefore must be made on each Leg, at an equal diftance from the Centre. These Holes are not all of an equal Size, but different Sizes: Those towards the Centre smallest, viz. fo fmall, that the Punch for the fmalleft Bodied Letters may be pinched fast in them; and the biggest Holes big enough to contain, pinch and hold fast the Punches for the great Bodied Letters. The upper and under fides of this Joynt-Flat-Gage is Faced with an Iron Plate, about the thickness of an Half Crown, whofe outer Superficies are both made exactly Flat and Smooth.

When he uses it, he chuses an Hole to fit the Size of the *Punch*; and putting the Shank of the *Punch* into that Hole, Sinks it down so low, till the Face of the *Punch*, stands just Level, or rather, above the Face of the *Joynt-Flat-Gage*: Then with a piece of an Hone, wet in Water, rubs upon the Face of the *Punch*, till he have wrought off the Scurf. At last, with a Stick and Dry *Putty*, Polishes it.

I like my own way better than either of the former: For, to take off the Scurf with Small Files fpoils the Files; the Face of the *Punch* being Hard, and the Scurf yet Harder: And befides, endangers the wronging the Face of the *Punch*.

The Joynt-Flat-Gage is very troublefome to ufe, becaufe it is difficult to fit the Face of the Punch, to lie in the Plain of the Face of the Gage; efpecially, if, in making the Letter, the Shank be Filed Tapering, ing, as it most times is. For then the Hammer-end of the *Punch* being bigger than the Face-end, it will indeed Pinch at the Hammer-end, whils the Faceend stands unsteady to Work on. But when the *Punch* is fitted in, it is no way more advantagious for Use, than the Chaps of the *Hand-Vice* I mentioned in \P . 3. of this §.

Wherefore, I fit the *Punch* into the Chaps of the *Hand-Vice*, as I shewed in the aforesaid \P . and with a fine smooth Whet-stone and Water, take the Scurf lightly off the Face of the *Punch*; and afterwards, with a fine smooth Hone and Water, work down to the bare bright Steel. At last, drying the *Punch* and Chaps of the *Hand-Vice* with a dry Rag, I pollish the Face of the *Punch* with Powder of Dry Brick and a Stick, as with *Putty*.

¶. 5. Some Rules he confiders in using the Gravers, Sculptors, Small Files, &c.

1. When he is Graving on the Infide of the Stroak, either to make it Finer or Smoother, he takes an efpecial care that he place his Graver or Sculptor fo, as that neither of its Edges may wrong another Stroak of the Letter, if they chance (as they often do) to flip over, or off an extuberant part of the Stroak he is Graving upon. And therefore, I fay, he well confiders how he is to manage the edges of his Graver. For there is no great danger of the point of his Graver after the infide Stroaks are form'd, and the Hollows of the Letter fomewhat deepned; but in the edges there is: For the point in in working lies always below the Face of the Letter, and therefore can, at most, but flip below the Face, against the fide of the next Stroak; but the edges lying above the Face of the Letter, may, in a flip, touch upon the Side and Face of the next Stroak, and wrong that more or lefs, according as the force of the Slip was greater or fmaller. And if that Stroak it jobs against were before wholly finished, by that job the whole Letter is in danger to be fpoiled; at the best, it cannot, without Filing the Letter lower, be wrought out; which fometimes is a great part of doing the Letter anew: For he takes special care that neither any dawk, or the least extuberant bunching out be upon the infide of the Face of the Stroak, but that the infide of the Stroak (whether it be Fat or Lean) have its proper Shape and Proportion, and be purely fmooth and clean all the way.

If on the infide of the Stroak the Graver or Sculptor have not run straight and smooth on the Stroak, but that an Extuberance lies on the Side, that Extuberance cannot eafily be taken off, by beginning to Cut with the Edge of the Graver or Sculptor just where the Extuberance begins: Therefore he fixes the Point of his Graver or Sculptor in the Bottom of the Hollow, just under the Stroak where the Extuberance is, and leans the Edge of his Graver or Sculptor upwards; fo as in forcing the Point of the Graver or Sculptor forwards, at the Bottom of the Hollow, the Edge of the Graver or Sculptor may flide tenderly along, and take along with it a very small, nay, invisible Chip of the most Prominent Part of the Extuberance; and fo, by this Process reitterated ted often, he, by fmall Degrees, Cuts away the Extuberant part of the Stroak.

2. He is careful to keep his Gravers and Sculptors always Sharp, by often Sharpning them on the Oyl-Stone, which for that purpose he keeps ready at hand, standing on the Bench: For if a Graver or Sculptor be not sharp, it will neither make riddance, or Cut smooth; but instead of Cutting off a small Extuberancy, it will rather stick at it, and dig into the Side of the Stroak.

3. He Files very tenderly with the Small Files, efpecially with the Knife-Files, as well becaufe they are Thin and Hard, not Temper'd, and therefore would fnap to pieces with fmall violence; as alfo, left with an heavy hand he fhould take away too much at once of that Stroak he is working upon.

§. 14. ¶. 1. Some Rules to be observed by the Letter-Cutter, in the Cutting Roman, Italick, and the Black English Letter.

1. The Stem and other Fat Stroaks of Capital *Romans* is five Parts of forty and two (the whole Body:) Or, (which is all one) one fixth part of the Heighth of an Afcending Letter (as all Capitals are Afcendents) as has been faid before. *Albertus Durer* took his Meafure from the Heighth of Capitals, and affigned but one tenth part for the Stem.

2. The Stem, and other Fat Stroaks of Capitals *Italick*, is four parts of forty and two, (the Body.)

3. The Stem, and other Fat Stroaks of Lower-Cafe Roman, is three and an half parts of forty and two, (the Body.) 4. The

Digitized by Google

١

4. The Stem, and other Fat Stroaks of Lower-Cafe *Italick*, is three parts of forty and two, (the Body.)

5. Of English, the Short Letters stand between nine parts of the Bottom-Line, and nine parts from the Top-Line; viz. upon three and thirty parts of forty and two, (the Body.)

6. The Stem of English Capitals is fix parts of forty and two, (the Body.)

7. The Stem of English Lower-Case Letters is four parts of forty and two, (the Body.)

¶. 2. Of Terms relating to the Face of Letters, and their Explanation.

The Parts of a *Punch* are already defcribed in §. 13. ¶. 1. of this Volumne; and fo is the Body: But the feveral Terms that relate to the Face of Letters are not yet defined. Now therefore you must note, that the Body of a Letter hath four principal Lines passing through it (or at least imagined to pass through it) at Right Angles to the Body; viz. The Top-Line, The Head-Line, The Foot-Line, and The Bottom-Line.

Between two of these Lines is contained the Heighth of all Letters.

These are called *Lines*, because the Tops, the Heads, the Feet and the Bottoms of all Letters (when Complicated by the *Compositor*) stand ranging in these imagin'd Lines, according as the Heighth and Depth of each respective Letter properly requires.

The

The Long Letters are (as I told you in §. 13. ¶. 1. of this Volumne) contained between the Top and Bottom-Lines, The Afcending Letters are contained between the Top and Foot-Lines, The Defcending Letters are contained between the Head and Bottom-Lines, and The Short Letters are contained between the Head and Foot-Lines.

Through what Parts of the Body all these Lines pass, you may see by the Drasts of Letters, and the following Descriptions.

What the Long Letters, Afcending Letters, and Short Letters are, I shewed in the afore-cited \P . Therefore I shall now proceed to particular Terms relating to the Face. As,

1. The Topping, is the straight fine Stroak or Stroaks that lie in the Top-Line of Ascending Letters: In *Roman* Letters they pass at Right Angles through the Stems; but in *Italicks*, at Oblique Angles to the Stems; as you may see in the Drafts of Letters, B, B, H, H, I, I, &c.

2. The Footing, is the ftraight fine Stroak or Stroaks that lie in the Foot-Line of Letters, either Afcending or Defcending. In *Romans* they pafs at Right Angles through the Stem, but in *Italicks*, at Oblique Angles; as you may fee in B, B, H, H, I, I, $\mathcal{C}c$.

3. The Bottom-Footing, is the ftraight fine Stroaks that lie in the Bottom-Line of Defcending Letters. In *Romans* they pafs at Right Angles through the Stem; but in *Italicks* at Oblique Angles; as you may fee p, p, q, q.

4. The

Digitized by Google

4. The Stem is the straight Fat Stroak of the Letter: as in B, B, the straight Stroak on the Left Hand is the Stem; and I, I, is all Stem, except the Footing and Topping.

5. Fat-Stroaks. The Stem or broad Stroak in a Letter is called Fat; as the Right Hand Stroak in A, and part of the great Arch in B, are Fat Stroaks.

6. Lean Stroaks, are the narrow fine Stroaks in a Letter; as the Left Hand Stroak of A, and the Right Hand Stroak of V are Lean.

7. Beak of Letters, is the fine Stroak or Touch that ftands on the Left Hand of the Stem, either in the Top-Line, as b d h, $\mathfrak{Sc.}$ or in the Head-Line, as i, m, n, $\mathfrak{Sc.}$ Yet f, g, f, f, g, f, have Beaks on the Right Hand of the Stem.

8. Tails of Letters, is a Stroak proceeding from the Right Hand Side of the Stem, in the Foot-Line; as a d t u: and most *Italick* Lower-Case Letters have Tails: As also have most Swash Letters. But several of their Tails reach down to the Bottom-Line.

9. Swash Letters are *Italick* Capitals; as you see in *Plate* 15.

Thus much of Letter-Cutting. The next Exercises shall (God willing) be upon Making Matrices, Making Molds, Casting and Dressing of Letters, &c.

F I N I S.




ADVERTISEMENT.

NUmb. 4. of the Second Volumne of Collections of Letters for Improvement of Husbandry and Trade, is now extant; being Enquiries relating to Husbandry and Trade: drawn up by the Learned Robert Plot, L. L. D. Keeper of the Ashmolean Musæum, and Professor of Chymistry in the University of Oxford, and Secretary of the Royal Society of London. An Account of the manner of making Brunswick-Mum. An Account of a great Improvement of Mossy Land, by Burning and Liming; from Mr. Adam Martindale of Cheshire.

To be had at the Angel in Cornhil, and feveral other Bookfellers.





•



.

Digitized by Google

ŀ

ł

i L





Digitized by Google

.

.

.

)

ł



10#





. .

b

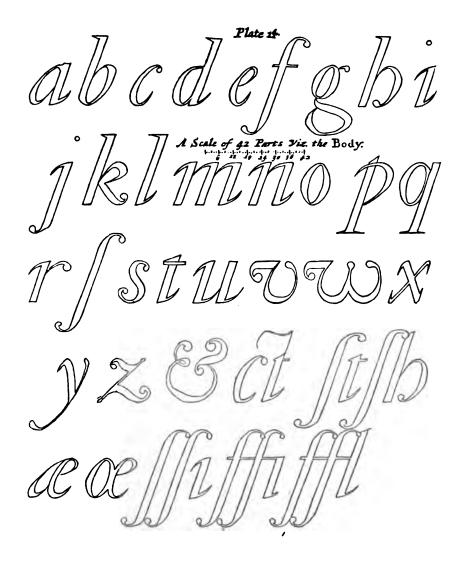
Ţ

.

.

•

٠







ł



.

.

Digitized by Google



•

•

•

.





-

•



-

•



Digitized by Google



•

٠

•

.

·

•

MECHANICK EXERCISES:

Or, the Doctrine of

Handy-works.

Applied to the ART of

Mold-Making, Sinking the Matrices, Cafting and Dreffing of

P2inting=Letters.

§. 15. ¶. 1. Of making the Mold.

HE Steel Punches being thus finish'd, as afore was shewed, they are to be funk or struck into pieces of Copper, about an Inch and an half long, and one quarter of an Inch deep; but the thickness not affignable, because of the different thickness in Letters, as was shewed in §. 2. and shall further be shewed, when I come to the finking and justifying ftifying of *Matrices*. But before these *Punches* are funk into *Copper*, the *Letter-Founder* must provide a *Mold* to justifie the *Matrices* by: And therefore it is proper that I describe this *Mold* to you before I proceed any farther.

130

I have given you in Plate 18. at A, the Draft of one fide or half of the *Mold*; and in Plate 19. at B, its Match, or other half, which I fhall in general thus defcribe.

Every *Mold* is made of two parts, an under, and an upper Part; the under part is delineated at A, in Plate 18, the upper part is marked B, in Plate 19, and is in all refpects made like the under part, excepting the *Stool* behind, and the *Bow*, or *Spring* alfo behind; and excepting a fmall roundifh *Wyer* between the *Body* and *Carriage*, near the *Break*, where the under part hath a fmall rounding *Groove* made in the Body. This *Wyer*, or rather *Half-Wyer* in the upper part makes the *Nick* in the *Shank* of the Letter, when part of it is received into the Grove in the under part.

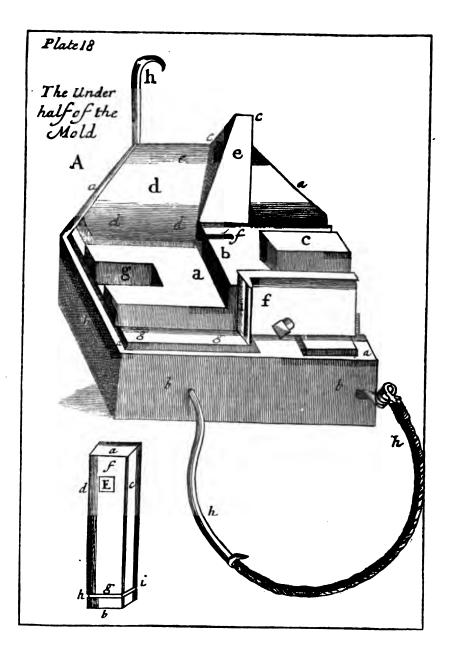
These two parts are so exactly fitted and gaged into one another, (viz. the Male Gage, marked C in Plate 19, into the Female-Gage marked g, in Plate 18.) that when the upper part of the Mold is properly placed on, and in the under part of the Mold both together, makes the entire Mold, and may be flid backwards for Use so far, till the Edge of either of the Bodies on the middle of either Carriage comes just to the Edge of the Female-Gages, cut in each Carriage: And they may be flid forwards so far, till the Bodies on either Carriage touch each other. And the fliding of these two parts of the Mold backwards, makes



-

.

.



makes the *Shank* of the Letter thicker, becaufe the Bodies in each part ftand wider afunder; and the fliding them forwards makes the *Shank* of the Letter thinner, becaufe the Bodies on each part of the *Mold* ftand clofer together.

This is a general Description of the *Mold*; I come now to a more particular Description of its parts.

a The Carriage.

b The Body.

c The Male-Gage.

d e The Mouth-Piece.

f i The Register.

g The Female-Gage.

h The Hag.

a a a a The Bottom Plate.

b b b The Wood the Bottom Plate lies on.

c c e The Mouth.

d d The Throat.

e d d The Pallat.

f The Nick.

g g The Stool.

h h g The Spring or Bow.

I have here given you only the Names of the parts of the *Mold*, because at present I purpose no other Use of it, than what relates to the finking the *Punch*es into the *Matrices*: And when I come to the casting of Letters, You will find the Use and Necessity of all these Parts.

¶ 2. Of



¶ 2. Of the Bottom-Plate.

The Bottom Plate is made of Iron, about two Inches and three quarters long, and about the fame breadth; its thickness about a Brevier: It is planisht exactly flat and streight: It hath two of its Fore-Angles, as a a cut off either straight or rounding, according to the pleasure of the Work-man.

About the place where the middle of the Carriage lies, is made a Hole about a Great Primmer square, into which is rivetted on the upper side a Pin with a Sholder to it, which reaches about half an Inch through the under side of the Bottom Plate. This Pin on the under side the Bottom Plate is round, and hath a Male-Screw on its end. This Pin is let through a Hole made in the Wood of the Mold to fit it; so that when a square Nut, with a Female-Screw in it, is turned on the Male-Screw, it may draw and fasten the Half Mold firm to the Wood.

The Hind fide of the Carriage lies on this Bottom-Plate, parallel to the Hind fide of it, and about a Two-Lin'd-English within the Hind Edge of it; and fo much of this Bottom-Plate as is between the Register and the left hand end of the Carriage (as it is pofited in the Figure) is called the Stool, as g g in the under half of the Mold, because on it the lower end of the Matrice rests; but on the upper half of the Mold is made a square Notch behind in the Bottom-Plate, rather within than without the Edge of the Carriage, to reach from the Register, and half an Inch towards the left hand (as it is posited in the Figure) that

Mold-Making.

that the upper part of the fore-fide of the Matrice may stand close to the Carriage and Body.

¶ 3. Of the Carriage.

On the Bottom-Plate is fitted a Carriage, (as a) This Carriage is almost the length of the Bottom-Plate, and about a Double Pica thick, and its Breadth the length of the Shank of the Letter to be cast.

This *Carriage* is made of *Iron*, and hath its upper fide, and its two narrow fides filed and rubed upon the ufing *File*, exactly ftraight, fquare and fmooth, and the two opposite narrow fides exactly parallel to each other.

On one end of the *Carriage*, as at g, is made a long *Notch* or *Slit*, which I call the *Female-Gage*: It is about a *Double Pica* wide, and is made for the *Male-Gage* of the other part of the *Mold* to fit into, and to flide forwards or backwards as the thickness of the Letter to be cast may require.

¶ 4. Of the Body.

Upon the Carriage is fitted the Body, as at b. This Body is also made of Iron, and is half the length of the Carriage, and the exact breadth of the Carriage; but its thickness is alterable, and particularly made for every intended Body.

About the middle of this *Body* is made a fquare Hole, about a *Great Primmer*, or *Double Pica* fquare; and directly under it is made through the *Carriage* fuch another Hole exactly of the fame fize.

¶ 5. Of

11*

¶ 5. Of the Male-Gage.

Through these two Holes, viz. That in the Body, and that in the Carriage, is fitted a square Iron Shank with a Male-Screw on one End, and on the other End an Head turning square from the square Shanck to the farther end of the Body, as is described at c; but is more particularly described apart at B in the same Plate, where B may be called the Male-Gage: For I know no distinct Name that Founders have for it, and do therefore coyn this:

a The square Shanck.

b The Male-Screw.

This fquare Shanck is just fo long within half a Scaboard thick as to reach through the Body, Carriage, and another fquare Hole made through the Bottom-Plate, that fo when a fquare Nut with a Female-Screw in it is turned on that Pin, the Nut shall draw and fasten the Body and Carriage down to the Bottom-Plate.

The Office of the *Male-Gage* is to fit into, and flide along the *Female-Gage*.

¶ 6. Of the Mouth-Piece.

Clofe to the Carriage and Body is fitted a Mouth-Piece marked d e. Letter-Founders call this altogether a Mouth-Piece: But that I may be the better understood in this present purpose, I must more nicely distinguish its parts, and take the Freedom to elect Terms for them, as first,

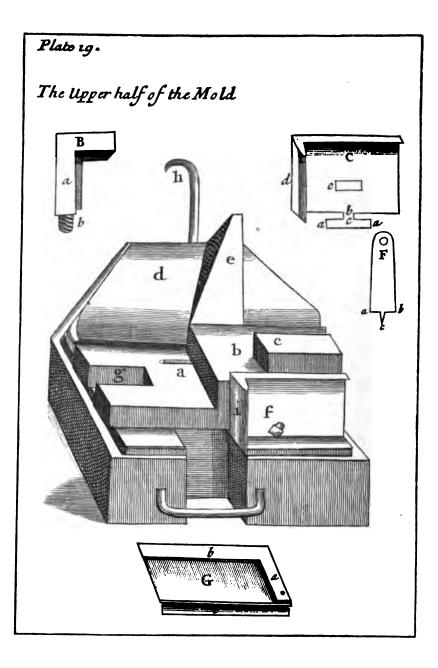
c c e The Mouth.

d The



•

•



Digitized by Google

d The Palate.

cced The Jaws.

d d The Throat.

Altogether (as aforefaid) the Mouth-Piece.

The Mouth-Piece hath its Side returning from the Throat filed and rubb'd on the Ufing File exactly straight and square to its Bottom-fide, because it is to joyn clofe to the Side of the Carriage and Body; but its upper Side, viz. the Palate is not parallel to the Bottom, but from the Side d d, viz. the Throat falls away to the Mouth e, making an Angle greater or fmaller, as the Body that the Mold is made for is bigger or lefs: For fmall Bodies require but a fmall Mouth, because small Ladles will hold Metal enough for small Letters; and the fmaller the Ladle, the finer the Geat of the Ladle is; and fine Geats will easier hit the Mouth (in a Train of Work) than the course Geats of Great Ladles: Therefore it is that the Mouth must be made to fuch a convenient Width, that the Ladle to be used and its Geat, may readily, and without flabbering, receive the Metal thrown into the Mold.

But again, if the Mouth-Piece be made too wide, viz. the Jaws too deep at the Mouth, though the Geat of the Ladle does the readier find it, yet the Body of the Break of the Letter will be fo great, that first it heats the Mold a great deal faster and hotter; and secondly, it empties the Pan a great deal sooner of its Metal, and subjects the Workman sometime to stand still while other Metal is melted and hot: Therefore Judgment is to be used in the width of the Mouth; and though there be no Rule for the width of it; yet this in general for such Molds as I make make, I observe that the Orifice of the Throat may be about one quarter of the Body for small Bodies; but for great Bodies less, according to Discretion, and the Palate about an Inch and a quarter long from the Body and Carriage. The reason that the Orifice of the Throat is so small, is, because the Substance at the end of the Shanck of the Letter ought also to be small, that the Break may easier break from the Shanck of the Letter, and the less subject the Shanck to bowing; for the bowing of a Letter spoils it; and the reason why the Palate is so long, is, that the Break being long, may be the easier finger'd and manag'd in the breaking.

If it be objected, that fince the finalness of the *Break* at the end of the *Shanck* of the Letter is so approvable and necessary for the reason aforesaid, then why may not the *Break* be made much more smaller yet? The Answer will be, No; because if it be much smaller than one quarter of the Body, Metal enough will not pass through the *Throat*, to fill both the *Face* and *Shanck* of the Letter, especially if the Letter to be cast prove thin.

Near the *Throat* and *Jaw* is made ftraight down through the *Palate* a fquare Hole (as at k.) This fquare Hole hath all its Sides on the *Upper-Plain* of the *Palate* opened to a *Bevel* of about 45 Degrees, and about the depth of a thick *Scaboard*. Into this fquare *Hole* is fitted a fquare *Pin* to reach through it; and within half a *Scaboard* through a fquare *Hole*, made juft under it in the *Bottom-Plate* which the *Mouth-Piece* lies upon. On the upper end of this fquare *Pin* is made a fquare *Sholder*, whofe under fides are filed *Bevil* away, fo as the



N	umb.	X .	Mold-Making.

to comply and fall just into the *Bevil* made on the *Palate* aforefaid, and on the under end of the *Pin* is made a *Male-fcrew* long enough to contain a fquare *Nut*, with a *Female-fcrew* in it about a *Pica* or *Eng-lifh* thick, which *Nut* being twifted about the *Pin* of the *Male-fcrew*, draws and fastens the *Mouth-piece* close down to the *Bottom-Plate*, and also close to the *Carriage* and *Body* of the *Mold*.

Note, that the square Hole made in the Bottom-Plate to receive the square Shanck of the Pin, must be made a little wider than just to fit the square Shanck of the Pin, because the Mouth-piece must be so placed, that the end of the Jaw next the Throat must lie just even with the Body it is to be joyned to; and also that the Throat of the Mouth-piece may be thrust perfectly close to the Sides of the Carriage and Body: And when Occasion requires the Shanck of the Letter to be lengthned, it may be set farther off the Carriage, that an Afidue, or sometimes a thin Plate of Brass may be sitted in between the Carriage and the Throat of the Mouth-piece, as shall farther be shewed when I come to justifie the Mold.

¶ 7. Of the Register.

Behind the *Mold* is placed the *Regifter*, as at f i h, which I have also placed apart in the aforefaid Plate, as at C, that it may the more perspicuously be difcerned, and a more particular account of its parts be given, which are as follows:

C a a b c d e The Register. a a The Sholders.

b c The



b c The Neck.

d The Cheek returning square from the Plate of the Register, and is about an English thick.

e The Screw Hole.

It is made of an Iron Plate about a Brevier thick; its upper Side is straight, but its under Side is not: For at a projects downwards a small piece of the same Plate, which we may call the Sholders, of the Form you fee in the Figure. These Sholders have two small Notches (as at b c) filed in them below the Range on the under fide of the Register, which we will call the Neck, and is just fo wide as the Bottom-Plate is thick. This Neck is fet into a fquare Notch, filed fo far into the Bottom-Plate, that the flat infide of the Register may stand close against the hind side of the Carriage and Body; and this Notch is filed fo wide on the left Hand, that when the fide b of the Neck stands close against the left-hand Side of this Notch (as it is posited in the Figure) the Cheek of the Register stands just even with the Edge of the Body. And this Notch is alfo filed fo wide on the right-Hand Side, that when the Neck at c stands close against the right-hand Side of the Notch, the Cheek of the Register may remove an m, or an m and an n from the edge of the Body towards the right hand: And the Sholders a a are made fo long, that when either Side of the Neck is thrust close against its corresponding fide in the Notch of the Bottom-Plate, the upper Edge of the opposite Sholder shall hook or bear against the under side of the Bottom-Plate, and keep the whole Register steady, and directly upright to the Surface of the Bottom-Plate.

Digitized by Google

Numl	b .	X.	Mold-Making.

In the Plate of the Register, is made a long fquare Hole, as at e, juft wide enough to receive the Pin of a Male-fcrew, with a Sholder to it, which is to fit into a Female-fcrew, made in the Edge of the Carriage, that when the Male-fcrew is turned about in the Female-fcrew in the Carriage, it fhall draw the Sholder of the faid Male-fcrew hard against the upper and under Sides of the fquare Hole in the Plate of the Register, close to the fide of the Carriage and Body.

The reason why the Hole in the Plate of the Register is made to long, is that the Cheek of the Register may be flid forwards or backwards as occasion requires; as shall be shewn when I come to justifying the Mold.

¶ 8. Of the Nick.

In the upper half of the *Mold*, at about a *Pica* diftance from the *Throat*, is fitted into the under fide of the *Body* the *Nick*: It is made of a piece of *Wyer* filed flat a little more than half away. This *Nick* is bigger or lefs, as the Body the *Mold* is made for is bigger or lefs; but its length is about two *m*'s. It is with round *Sculptors* let exactly into the under fide of the *Body*.

In the under half of the *Mold*, is made at the fame diftance from the *Throat*, on the upper fide of the *Body*, a round *Groove*, just fit to receive the *Nick* in the upper half.

¶ 9 0f

¶ 9. Of the Bow or Spring.

This is a long piece of hard Iron Wyer, whole Diameter is about a Brevier thick, and hath one end fastned into the Wood of the under half of the Mold. as at h; but it is fo fastned, that it may turn about in the Hole of the Wood it is put into: For the end of it being batter'd flat, a small Hole is drilled through it, into which small Hole the end of fine Lute-string Wyer, or fomewhat bigger is put, and fastned by twisting about half an Inch of the end of the Lute-ftring to the reft of the Lute-ftring: For then a confiderable Bundle of that Wyer, of about the Size of a Doublet Button, being wound behind the Hole, about the end of the Spring, will become a Sholder to it, and keep the end of the Spring from flipping through the Hole in the Wood: But this Button or Sholder must also be kept on by thrusting another piece of Wyer ftiff into the Hole made on the end of the Spring, and crooking that Wyer into the Form of an S, that it flip not out of the Hole.

The manner how the Spring is bowed, you may fee in 'the Figure: But juft without the Wood is twifted upon another Wyer about an English thick five or fix turns of the Wyer of the Spring, to make the whole Spring bear the stronger at its point: For the Office of the Spring is with its Point at g, to thrust the Matrice close against the Carriage and Body.

¶ 10. Of

140

¶ 10. Of the Hooks, or Haggs.

These are Iron Wyers about a Long Primmer thick: Their Shape you may see in the Figure: They are so fastned into the Wood of the Mold, that they may not hinder the Ladle hitting the Mouth. Their Office is to pick and draw with their Points the Break and Letter out of the Mold when they may chance to stick.

¶ 11. Of the Woods of the Mold.

All the *Iron* Work aforefaid of the *Mold* is fitted and faftned on two Woods, viz. each half one, and each Wood about an Inch thick, and of the fhape of each refpective *Bottom-Plate*. The Wood hath all its Sides except the hind-fide, about a *Pica* longer than the *Bottom-Plate*; but the hind-fide lies even with the *Bottom-Plate*; but the hind-fide lies even with the *Bottom-Plate*. The *Bottom-Plate*, as afore was faid in ¶ 2. of this §. hath an *Iron Pin* on its under fide, about half an Inch long, with a *Male-fcrew* on its end, which *Pin* being let fit into an Hole in the Wood does by a *Nut* with a *Female-fcrew* in it draw, all the *Iron* Work clofe and faft to the Wood.

But because the Wood is an Inch thick, and the Pin in the Bottom-Plate but half an Inch long, therefore the outer or under fide of the Wood (as posited in the Figure) hath a wide round Hole made in it flat at the Bottom, to reach within an English, or a Great Primmer of the upper fide of the Wood. This round Hole is wide enough to receive the Nut with the Femalemale-fcrew in it; and the Pin being now long enough to receive the Female-fcrew at the wide Hole, the Female-fcrew may with round nofed Plyers be turned about the Male-fcrew on the Pin aforefaid, till it draw all the Iron Work close to the Wood.

The Wood behind on the upper half is cut away as the Bottom-Plate of that half is; and into the thicknefs of the Wood, close by the right and left-hand fide of this Notch is a fmall fquare Wyer-ftaple driven, which we may call the Matrice-Check; for its Office is only to keep the Shanck of the Matrice from flying out of this Notch of the Mold when the Cafter is at Work. And the Nuts and Screws of the Carriage and Mouth-piece, &cc. that lie under the Bottom-Plate, are with fmall Chiffels let into the upper fide of the Wood, that the Bottom-plates may lie flat on it.

Sect. XVI. Of justifying the Mold.

A Lthough the *Mold* be now made; nay, very well and Workman-like made, yet is it not imagin'd to be fit to go to work withal; as well becaufe it will doubtles Rag (as *Founders* call it; for which Explanation fee the Table) as becaufe the Body, Thickness, Straightness, and length of the *Shanck* must be finisht with such great Nicety, that without several Proofs and Tryings, it cannot be expected to be perfectly true.

Therefore before the finking and justifying the Matrices, the Mold must first be Justified: And first, he justifies the Body, which to do, he casts about twenty Proofs or Letters, as they are called, though it matters Numb. X.

matters not whether the Shancks have yet Letters on them or no. These Proofs he fets up in a Compofing-flick, as is defcribed in § 17. ¶ 2. Plate 19. at G, with all their Nicks towards the right Hand, and then fets up fo many Letters of the fame Body, (which for Diffinction-fake we will call Patterns) that he will justifie his Body too, upon the Proofs, with all their Nicks also to the right Hand, to try if they agree in length with the fame Number of Letters that he uses for his Pattern; which if they do not, for very feldom they do, but by the Workman's fore-caft are generally fomewhat too big in the Body, that there may be Substance left to Justifie the Mold, and clear it from Ragging. Therefore the Proofs may drive out fomewhat, either half a Line (which in Founders and Printers Language is half a Body) or a whole Line. (more or lefs.)

He alfo tries if the two fides of the Body are parallel, viz. That the Body be no bigger at the Head than at the Foot; and that he tries by taking half the number of his Proofs, and turning the Heads of them lays them upon the other half of his Proofs, fo that if then the Heads and Feet be exactly even upon each other, and that the Heads and Feet neither drive out, nor get in, (Founders and Printers Language, for which fee the Table) the two fides of the Body are parallel; but if either the Head or Foot drives out, the two fides of the Body are not parallel, and must therefore be mended.

And as he has examin'd the Sides of the *Body* fo alfo he examines the thickness of the Letter, and tries if the two Sides of the thickness be also parallel, which

to

to do, he fets up his *Prooves* in the *Composing-flick* with their *Nicks* upwards. Then taking half of the *Prooves*, he turns the *Heads* and lay the *Heads* upon the *Feet* of the other half of his *Prooves*, and if the *Heads* and *Feet* lies exactly upon each other and neither *drive-out* or *get-in* the two Sides of the thickneffes are parallel. But if either the *Head* or *Foot drive-out* the two Sides of the thickneffes are not parallel; and muft therefore be mended.

Next, he confiders whether the fides of the Body be ftraight, first by laying two Letters with their Nicks upwards upon one another, and holding them up in his Fingers, between his Eye and the Light, tries if he can see Light between them: For if the least Light appear between them, the Carriage is not straight. Then he lays the Nicks against one another, and holds them also against the Light, as before: Then he lays both the Nicks outward, and examines them that way, that he may find whether either or both of the Carriages are out of straight.

But we will fuppofe now the Body fomewhat too big, and that it drives out at the Head or Foot; and that the thicknefs drives-out at the Head or Foot and that the Sides of the Body are not ftraight. Thefe are Faults enough to take the Mold afunder: but yet if there were but one of thefe Faults it must be taken afunder for that; by unforewing the Male-Gage, to take the Body off the Carriage, and the Carriage off the Bottom-Plate.

Having found where the Fault of one or both fides of the *Body* is, he lays the *Body* down upon the *Ufing File*; and if the Fault be extuberant, he rubs the Extu-

Digitized by Google

Numb. XI.

Extuberancy down, by preffing his Finger or Fingers hard upon the oppofite fide of the Body, just over the extuberant part; and fo rubbing the Body hard forwards on the Using-File, and drawing it lightly backwards, he rubs till he has wrought down the extuberancy, which he examins by applying the Lyner to that fide of the Body, and holding it fo up between his Eye and the Light, tries whether or not the Lyner ride upon the part that was extuberant; which if it do, the extuberancy is not fufficiently rub'd off, and the former Process must again begin and be continued till the extuberancy be rub'd off. And if the Body were too big, he by this Operation works it down: Because the extuberancy of the Body rid upon the Carriage, and bore it up.

And if the fault be a *Dawk*, or Hollow in the *Bo-dy*, then he Works the reft of that fide of the *Body* down to the bottom of the *Dawk*, which by applying the *Lyner* (as afore) he tryes, and this alfo leffens the *Body*.

If the *Body* drive-out at *Head* or *Foot*, he lays the weight of his Fingers heavy at that fide or end of the *Body* which is too thick, and fo rubs that down harder.

If the thickness of the Letter, drive-out at *Head*, or *Foot*, he Screws the *Body* into the *Vice*, and with a flat tharp *File*, files the *Side* down at the *Head*, or *Foot*. At the fame time, if the *Shanck* of the Letter be not Square, he mends that also, and fmooth-files it very well.

Then

Then he puts the *Mold* together again: And melting, (or laying afide) his first *Proofs*, left they should make him mistake, he again *Cafts* about twenty New *Proofs*, and examins by them as before, how well he has mended the *Body*, and how near he has brought the *Body* to the fize of the *Pattern*: For he does not expect to do it the *First*, *Second*, or *Seventh* time; but mends on, on, on, by a little at a time, till at last it is fo finisht.

If the *Body* prove too fmall, it is underlaid with a thick or a thin *Affidue*; or fometimes a thin *Plate* of *Brafs*.

Then he examins the *Mouth-piece*, and fees that the *Jaws* flide exactly true, upon every part of the *Pallat* without riding.

If the *Throat* of the *Mouth-piece* lie too low, as most commonly it is defigned fo to do; Then a *Plate* of *Brass* of a proper thickness is laid under it to raife it higher.

He also Justifies the *Registers*, making their *Cheeks* truly Square. And Screwing them about an n from the Corner of the *Body*.

He tryes that the *Male* and *Female-Gages* fit each other exactly, and lie directly ftraight along, and parallel to both the Sides of the *Carriage*.

All this thus performed he needs not (perhaps) take the *Mold* affunder again. But not having yet confider'd, or examin'd the length of the *Shanck* of the Letter, he now does; and if it be formwhat too long (as we will fuppofe by forecaft it is) then the *Body* and *Carriage* being Screwed together, and both the Halves fitted in their *Gages*, the Edges of the *Carri*-

Digitized by Google

Carriage and Body are thus together rub'd upon the Ufing-File, till the Carriage be brought to an exact length.

Having thus (as he hopes) finisht the justifying of the Mold; and put it together, and Screwed it fast up, he puts the two Halves together, and then Rubs or Slides them hard against one another, to try if he can perceive any little part of the Body Ride upon the Carriage, or Carriage ride upon the Body: To know which of them it is that Rides, or is extuberant, he uses the Liner; applying it to both the Places, as well of the Body as the Carriage: where he fees they have Rub'd or bore upon one another: And which of them that is extuberant, the Edge of the *Liner* will fhew, by Riding upon it: And that part he Files upon with a fmall flat and very fine File, by little and little, taking off the extuberancy, till the Bodies and Carriages lie exactly flat upon, and close to one another: Which if they do not, the Mold will be fure to Rag.

§. XVII. ¶ 1. Of Sinking the Punches into the Matrices.

That the *Matrice*, and all its parts may be the better underftood, as I shall have Occasion to Name them, I have given you a *Draft* of the *Matrice* in Plate, 18 at E. and shall here explain its parts.

E The Matrice, wherein is Punched E, the Face of the Letter.

a The Bottom of the Matrice.

b The Top of the Matrice.

c The

12*

148

c The Right Side of the Matrice.

d The Left Side of the Matrice.

f g The Face of the Matrice.

h i The Leather Grove of the Matrice.

In the Back or Side behind the Matrice, just behind E is filed in athwart the Back, from the right to the left Side a Notch, to fettle and hold the point of the Spring or Wyer of the Mold in, that the Matrice fly or ftart not back when it is at Work.

As I told you (in §. 11. \P 1.) that the Punches are to be made of feveral Thickneffes, for reasons there shewed; and that therefore the Letter-Cutter makes Wooden Patterns for his feveral Sizes of Thickneffes as well as Heights; fo now I am come to the Sinking of the Punches into the Matrices, I must tell you again that the Letter-Cutter or elfe the Founder, (either of which that Sinks them; for fometimes it is a Task Incumbent on each of them) confiders the Thickneffes of all the *Punches* he has to *Sink*, though Heighth he need not confider in Sinking the Matrices: For the *Matrices*, by reafon of their length in *Copper* upwards and downwards, have Substance enough and to spare, for the longest Letters to be Sunk into them: Therefore I fay, he only confiders the feveral Thickneffes of all the *Punches*, and makes Wooden Patterns for them, marking with a Pen and Inck the number of each fize, on the *Pattern* as before he did for the Steel-Punches: But the Patterns he made for the Steel Punches will be too Thin for the Copper Matrices: Because the Steel Punches by Sinking into the *Matrices*, ftretch and force the Sides of the Copper out, and fometimes crack them for want of Sub**ftance** ftance; and at other times carry or force the Subftance of the *Matrice* fo low with their *Sholder* if the *Letter* be broad, that it creates a great Trouble to rub them *Flat*, (as it is called) because it is done upon the *Ufing-File*.

Therefore he makes Wooden Patterns for every of the former fiz'd Punches, fo thick or rather an n thicker at the leaft, then he made the Wooden Patterns, that the Steel-Punches were made to be Forged by, that there may be Subftance enough on each-fide the Copper to bear the dilating that the finking of the Punch into it will make, because the Counter-Puncht-Letters are Thicker by their Stems and Footing or Topping than the Counter-Punches made for them need be.

Therefore (as before) for three fizes of Punches to be Counter-Puncht, he made three feveral fiz'd Patterns; fo now for the feveral fiz'd Punches that are to be Sunk into Matrices, he makes three feveral fiz'd Patterns of Wood for the Copper-Smith to draw out Rods of Copper of those feveral Sizes by, and each of them (as aforefaid) an n, and for the Thick Letters an m (at least) Thicker than the Patterns were made, for the Steel-Punches to be Forged to a fize by.

In the Forging of these Copper Rods, he inftructs the Copper-Smith to make Choice of the foftest Copper he can get, that the Steel-Punches may run the less hazzard of breaking; and fometimes (if too fost Temper'd) battering their Stroaks.

The Rofe Copper is commonly accounted the foftest : But But yet I have many times Sunk Punches indifferently into every fort of Copper. Nay, even cast Copper, which is generally accounted the Hardest: Because Copper, as well (as some other Mettals) Hardens with Melting.

These Rods of Copper are (as I told you in §. III. \P I. to be Cut into fmall Lengths, each about an Inch and an half long, and a Great-Primmer or Double-Pica deep; and for great Bodyed Letters a Two-lin'd-English deep; But their Thickness not affignable, because of the Different Thickness in Letters, both of the same and other Bodies, as in part I shewed, in §. II. and more fully in this present §. and \P .

The reason why the Copper-Rods are Forg'd so deep, is, That the more fubstance of Copper may lie under the Face of the Punch: For if the Rod have not a convenient depth, the Face of the Punch in Sinking, does the fooner ingage with the Hardnefs of the Face of the Stake it is Sunk upon: And having with a few Blows of the Hammer, foon hardned the Copper just under the Face of the Punch, as well the hardness of the small (thus hardned) Body of Copper just under the Face of the Punch, as the Hardness of the Face of the Stake contribute a complycated affiftance to the breaking or battering the Face of the Punch. But if the Rod be deep, the Substance of Copper between the Face of the Punch and the Stake is lefs hardned, and confequently the Punch will Sink the eafier, and deeper with lefs Violence.

But

Digitized by Google

150

But fometimes it has happ'ned that for the Sinking one Matrice or two, I have been loath to trouble my felf to go to the Copper-Smiths, to get one Forg'd: and therefore I have made fhift with fuch Copper as I have had by me. But when it has not been fo deep as I could have wifht it, I have juft entred the Punch into the Matrice upon the Stake, and to Sink it deep enough, I have laid it upon a good thick piece of Lead, which by reafon of its fortnefs has not hardned the Copper juft under the Face of the Punch; but fuffered the Punch to do its Office with good Succefs.

Having cut the Copper-Rods, into fit Lengths with a Cold Chiffel, He files the end that is to stand upon the Stool of the Mold exactly square, and the Right-fide of the Matrice, that stands against the Carriage and Body, also exactly Square and smooth upon the Ufing-File. Then he places the filed end, or Bottom upon the Stool, with the Face of the Matrice towards the Carriage and Body, and the Right fide of the Matrice, close against the Register: Then if the Punch to be funck be an ascending Letter. He with a fine pointed Needle, makes a fmall Race by the upper fide of the *Carriage* upon the *Face* of the Matrice, and that Race is a mark for him, to fet the top of the Ascending Letter at, when he Sinks it into the Matrice: So that then placing the Punch upright upon the middle of the Thickness of the Matrice, the Matrice lying folid on the Stake: He with the Face of an Hammer fizable to the bigness of his Punch, cautiously knocks upon the Hammerend of the Punch, with reiterated Blows, till he he have driven the *Punch* deep enough into the *Matrice*.

But if it be a fhort Letter, or a Descending Letter, and not Ascending also: Then he elects any Cast-Letter of the Thickness of the Beard, (as Founders and Printers call it) For which Explanation see the Table, and he lays that Letter upon the Surface of the Carriage, and then placing the Bottom of the Matrice to be Sunk as before, on the Stool, and against the Register, He draws with a Needle as before, a race above the Surface of that Letter, against the Face of the Matrice, and that race is a Mark for him to place the Head of the Letter by. Then managing the Punch and Hammer as before was shewed, he Sinks the Punch into the Matrice.

But here arifes a Question, viz. How deep the Punches are to be Sunk into the Matrices? The Answer is, a Thick Space deep, though deeper even to an n would be yet better: Because the deeper the Punches are Sunk, the lower does the Beards stand below the Face, and those Beards when the Caft Letter comes into the Printers Hands to be used, are the lefs fubject to Print, as too oft they do both at Head or Foot of a Page, than when they lie fo high that the foftness of the Blankets, and Hardness of a Pull, or elfe carelesness of Running the Carriage of the Press to a confidered Mark they would be. But they are feldom Sunk any deeper then a thick Space: and the reason is, because the breaking or battering the Face of the Punch should not be to much hazarded.

The

Numb. XII. Sinking of Punches.

The many Punches to be Sunk into Matrices for the fame Body, are difficult to be Sunk of an equal depth. Therefore I always make a Beard-Gage, as is defcribed in Plate 19 at F, where a b is a Sholder that refts upon the Face of the Matrice, c is the Point or Gage that measures the depth of the Sunken Punch. So that when the Point c just touches the Bottom, and both the Sholders a b the Face of the Matrice, the Punch may be accounted well Sunk as to depth.

But though it be accounted well Sunk for a first Essay, yet can it not be reasonably imagined it is well Sunk for good and all; as well because in Sinking the Punches it has carryed some part of the Surface of the Matrice down below the Face of the Matrice into the Body of the Copper, as because both the Sides are doubtless extorted, and one Side or Part of the Punch Sunk more or less deeper than the other. Wherefore I now come to

¶ 2. Justifying the Matrices.

Justifying of Matrices is, 1. to make the Face of the Sunken Letter, lie an exact defigned depth below the Face of the Matrice, and on all its fides equally deep from the Face of the Matrice. 2. It is to fet or Justifie the Foot-line of the Letter exactly in Line. 3. It is to Justifie both the fides, viz. the Right and left-fides of a Matrice to an exact thicknefs.

Therefore to proceed Methodically, he first flightly Files down the *Bunchings* out that the *Punch* made made in the Sides of the *Matrice*; And then flightly Files down all the *Copper*, on the *Face* of the *Matrice*, till the Hollow the *Punch* made becomes even with the whole *Face* of the *Matrice*.

Then he *Cafts* a *Proof-Letter* or two, and *Rubs* them: And with the Edge of a Knife cuts out what may remain in the bottom of the *Shanck* by reafon of the un-even breaking, off of the *Break* that the fquare bottom of the *Shanck* may not be born off the *Bottom-Ledge* of the *Lining-Stick*.

But having till now faid nothing of the Lining-Stick, it is proper before I proceed, to give a Defcription of it: It is delineated in *Plate* 19 at G. Where G is the *Plain*, a the Side-Ledge, b the Bottom-Ledge, c the Stilt, all made of Brass.

The *Plain* is exactly Flat, Straight, and Smooth, that the *Shancks* of the *Letter* being likewife fo, may lie flat and folidly on it. Its depth between the *Bottom-Ledg*, and the fore edge is about the length of the *Shanck* of the Letter: But the whole *Plain* of *Brafs* is yet deeper; Becaufe the *Bottom-Ledge* is faftned on it. The *Lining-Stick* is about two *Inches* long for fmall Letters; but longer for Big-Bodyed *Letters*.

Both Bottom and Side-Ledge, is a thin piece of Bra/s, from a Scaboard to a Pica thick, according as the Body whole Face and Foot-line is to be Justified in it is bigger or lefs. These two Ledges is an Infide Square exactly wrought, and with small Rivets fasted on the Side edge, and on the Bottom edge.

The

Digitized by Google

The Stilt is a thin flat piece of Brass-Plate about a Scaboard thick, and a Double-Pica broad: One of its edges is Soldered to the under-fide of the Plain, about a Double-Pica within the foreedge of the Plain, that the Lining-Stick (when fet by with Proof-Letters in it) may not lie flat on its Bottom; but have its fore edge Tilted up, that the Letters in it may reft against the Bottom-Ledge.

Having cut the Notch in the Break of the Letters as aforefaid, He Rubs every fide of them on the Stone, with two or three hard Rubs, to take off the small Rags that may happen on the Shanck of the Letter, notwithstanding the Mold is imagined to be very truly made and Justified.

The Stone is commonly a whole Grind-Stone, about eighteen Inches diameter, having both its fides truly Rub'd flat and fmooth, by Jostling it (as Masons call it) upon another broad long and flat Stone with Sand and Water. It must have a fine, but very sharp Greet. Now to return.

He places a Quadrat of the fame Body, on the Plain of the Lining-flick, and against the Side-Ledge of it He sets up three or four old m's of the same Body: Then sets up his Proof-Letter or Letters, and after his Proof-Letter three or sour old m's more of the same Body; and being very careful that the Foot of the Shanck of the Letter stands full down against the Bottom-Ledge of the Lining-flick, He applies the edge of the Liner to the Faces of all these Letters: And if he finds that the edge of the Liner just touch (and no more) as well all the parts of his Proof-Letters ters as they do upon his old Letters, He concludes his Matrice is Sunk to a true Height against Paper.

But he feldom hopes for fo good luck; but does more likely expect the *Matrice* is *Sunk* too deep or too fhallow, and awry on the right and left-fide, or on the top or bottom of the *Line*, for all or any of thefe Faults the *Liner* will eafily difcover. Therefore I fhall fhew you how he *Jufifies a Matrice* that is too *High against Paper*.

We will suppose the Face of the Punch is Sunk flat and straight down into the Matrice; but yet it is a little too deep Sunk. Therefore he confiders how much it is too deep: If it be but a little too deep, perhaps when the Face of the Matrice shall be made exactly flat (for yet it is but Rough-Filed) it may be wrought down to be just of an Height against Paper. But if the Punch be Sunk fo much too deep that the fmoothing the flat of the Face on the Ufing-*File* will not work it low enough; then with a Bastard-cut stat-File, he takes off (according to his Difcretion) fo much *Copper* from the *Face* of the Matrice as will make it fo much nearer as he thinks it wants to the Face of the Letter. But yet confiders that the Face of the Matrice is yet to fmoothen on the Ufing-File, and therefore he is careful not to take too muck off the Face of the Matrice with the Rough-File.

He is also very careful that when he is to File upon the Face of the Matrice, to Screw the Face of it Horizontally flat in the Vice: And that in Filing upon it, he keeps his File directly Horizontal, as was was shewed, Numb. 1. Fol. 15, 16. Vol. 1. For if he let his right or left-Hand dip, the File will in its Natural Progress take too much off the fide it dips upon, and confequently the Face of the Letter on that fide will lie shallower from the Face of the Matrice then it will on the opposite fide. The like caution he makes, in Filing between the Top and Bottom of the Matrice on the Face. For if he Files away too much Copper toward the Top or Bottom, the Face of the Letter on its Top or Bottom-Line, will lie on that end shallower from the Face of the Matrice.

Then he confiders by his *Proof-Letters* how much too thick the right or left fide of the *Matrice* is.

I told you in § 11. \P 4. that the Angle the Sholder made with the Face of the Letter, is about 100 Degrees, which is 10 Degrees more then a right Angle or Square. So that if a Letter be Caft and Rub'd just fo thick that the *Liner* when applied to the Shanck of the Letter reaches just to the Sholder, there will be an Angle of 10 Degrees, contained between the edge of the Liner and the Straight Line that proceeds from the Sholder at the Shanck, to the outer-edge of the Face of the Letter. And if two Letters be thus Caft and Rub'd and Set together, the Angle contained between their Shancks, and the outer-edge of the Face of the Letter will be 20 Degrees, which is too wide by half for the Faces of two *Letters* to ftand affunder. Therefore the fides of the Matrice must be so Justified, that when the Shancks of two Letters stand close together, the Angle between

tween both the Shancks, and the adjacent outeredges of the Faces of the Letters may both make an Angle of about 10 Degrees as aforefaid, which is a convenient distance for two Letters to stand affunder at the Face. But to do which, If the rightfide be too thick, the Register of the under-half of the Mold, being (as I faid) hard fcrew'd, fo as to ftand about an n off the edge of the Body towards the right hand; He places the Foot of the Matrice on the Stool, and the right-fide of the Matrice close against the Register, and observes how much too thick that fide of the Matrice is: For fo much as the righthand edge of the Orifice of the Matrice stands on the left hand fide of the Body, fo much is the right fide of the Matrice too thick, and must by several offers be Filed away with a Bastard-Cut-File, not all at once, least (ere he be aware) he makes that fide of the Matrice too thin, which will be a great dammage to the *Matrice*, and cannot be mended but with a Botch, as shall in proper place be shewed.

Having by feveral proffers wrought the rightfide of the *Matrice* thus near its thicknefs, he proceeds to *Juftifie* the left-fide alfo. But this fide must be *Juftified* by the upper half of the *Mold*; By turning the top of the *Matrice* downwards, and placing the left-fide of it (now the rightfide) against the *Register*, and works away the left-fide in all respects as he did the right-fide; still being very cautious he takes not to much *Copper* away at once.

To Justifie the Letter in Line he examins the Proof-Letter (yet standing in the Lining-Stick) and applies the

158



Numb. XI. Sinking of Bunches.

the Liner to the Foot-line: And if the Liner touch all the way upon the Foot-line of the Proof-Letter and the Foot-Line of all the old m's, that Matrice is *Justified* in Line. But this alfo very rarely happens at first, for by defign it is generally made to stand too low in Line: Because the Bottom of the Matrice may by several proffers be Filed away till the Letter stand exactly in Line. But should he take too much off the Bottom of the Matrice, it cannot be made to stand lower without another Botch.

Nor does he reckon that this first Operation, or perhaps several more such, shall Justifie the Matrice in Line. But after bringing both the fides of the Matrice thus near, and also bringing the Matrice thus near the Line. He Cafts another Proof-Letter or two, and Rubbing all the fides of their Shancks, as before was shew'd, he tries by Rubbing the Letters how near he has brought the thickness of both the fides: For when the fides of the Matrice are brought just to such a thickness, that the Shanck of the Letter (Caft in the Mold) Rubs flat half way up beyond the Beard towards the Face of the Letter, the Matrice is of a convenient thickness, and there the Angle from the Beard of the Shanck, to the outer-edge of two Letters fet together, will make an Angle of about 10 degrees as aforefaid, which being about one third part of a thin-Space is a convenient distance for the adjacent edges of two Letters to ftand affunder: But yet Founders fometimes to Get in or Drive out, Caft the Letters thinner or thicker, and confequently their Faces stand closer or wider assurder

13

der, which is unfeemly when the Letter comes to be Printed.

Then he fets the Proof-Letters in the Lining-Stick, between four or five old m's as before, and with the Liner examins again how well thefe Proof-Letters stand in Line with the old m's, which if they do not, he Reiterates the former Operations so oft, till the fides and Line of the Matrice is Justified, and at every Operation Casts new Proof-Letters to examine the thickness of both the Sides, and how well the Matrice is Justified to Stand in Line.

The Matrice being now Justified, he Files a Leather-Groove round about it, viz a Notch (made properest with a three square File) within about a thick Scaboard of the top of the Matrice, to the Leather fast to.

He alfo Files another Notch in the back-fide of the Matrice athwart it, to reft the point of the Wyer or Spring in. But this Notch muft by no means be made before the Matrice be Justified to its true Height against Paper: Because when this Notch is made, the Punch cannot again be struck in the Matrice; For that the Matrice will not lie folid on the Stake in that place.

¶ 3. Of Botching-Matrices, to make them ferve the better.

Matrices are fometimes either through a carelefs, or fometimes through an unlucky ftroak or two of the File made too thin. And fometimes the Foot of the Matrice is too much taken away, and the Letter by that



that means stands too high in *Line*: And sometimes the *Face* of the *Matrices* is too much taken away; So that the Letter will not stand *High enough against Paper*.

To remedy all or any part of these inconveniencies, Founders are forced to make Botches on the Matrice: As first, If the Matrice be too thin on the right or left fide, or both; They prick up that fide, by laying the Matrice flat on the Work-Bench, with the thin fide upwards, and holding the point of a Punch-Graver allope upon the thin fide, with an Hammer drive the point into the thin fide of the Matrice, and fo raise a Bur upon that fide; which Bur (though it thicken not the Matrice, yet it) makes the fide of the Matrice stand off the Register, and consequently is equevalent to thickning it.

The higher this Bur is raised, the better is the Matrice Botcht; because the thin fine points thus raised (if not pretty well flatted into the Substance of the Bur) will quickly either wear off by the pressure of the Register against them, or else flatten into the Body of the Bur, and both ways makes the Matrice again too thin.

Sometimes they do not *Botch* the *Matrice* thus for this fault; but only Pafte a piece of Paper, or a Card, (according as it may want thickness) against the thin fide of the *Matrice* and so thicken it.

But to mend the fides I use another Expedient, viz. by Soldering a piece of *Plate-Bras* against its thin fide or fides, which is much better than *Botch*ing it.

Second-

Secondly, If the Matrice be filed away too much at the Foot, they knock it up with the Pen of the Hammer; and stretch it between the Foot and the Orifice of the Matrice, and then Justifie it again in Line. Or a piece may be Soldered under the Foot.

Thirdly, If the Face of the Matrice be too much taken away, and either the Punch spoiled or the Notch in the back of the Matrice made so, as it cannot be Sunken deeper, they raise a Bur on the Face, as they did on the thin sides, to keep the Matrice off the Carriages and Bodies which Lengthens the height of the Letter against Paper so much as is the height of the raised Bur. But of all the Botches this is the worst, because the Beard lies now nearer the Face: And the hollow standing off of the Face of the Matrice from the Carriages and Bodies, subjects the Mettal to run between them, and so pesters the Workman to get the Letter out of the Mold and Matrice.

Sect. XVIII, Of fetting up the Furnance.

Having Justified the Mold and Matrice, we come now to Casting of Letters: But yet we have neither Furnance, Mettal, or Ladle. Wherefore it is the Founders care, first to provide these.

The Furnance I have described in Plate 20. It is built of Brick upright, with four square fides and a Stone on the top, in which Stone is a wide round hole for the Pan to stand in.

abcd The



162

a b c d The square Stone at the top, covering the whole Furnance. This is indeed the Furnance.

a d, b c The breadth two Foot and one Inch.

a b, c d The Length two Foot three Inches. Into the Breadth and Length about the whole Stone, is let in even with the top of the Stone a fquare *Iron Band* two Inches deep, and a quarter and half quarter of an Inch thick to preferve the Edges of the Stone from battering.

e The round hole the Pan stands in, which hath an Iron Plate let into it eight Inches diameter, an Inch and half broad and one quarter of an Inch thick.

This Iron-Plate fits the infide of the Hole fo far as it is Circular, and confequently is a Segment of a Circle. But where the Smoak-vent breaks off the Circularity of the Stone, there ends this Plate of Iron, that the Smoak may have the freer vent. Its Office alfo is to preferve the Edge of the Hole from battering, with the oft taking out and putting in the Iron Pan.

f The Funnel seven Inches high, and five Inches wide.

g The Stoke-Hole four Inches wide, and fix Inches long.

h h The height of the Furnance two Foot ten Inches.

i The *Air-Hole* just underneath the Hearth to let in Air that the Fire may burn the freer.

k The A/h-Hole where the Ashes that fall from the Hearth are taken away.

1 m n o The

13*

l m n o The *Bench* two Foot broad, three Foot long, and two Foot eight Inches high. The *Bench* is to empty the Letters out of the *Mold* upon, as the *Founder Cafts* them.

The *Hearth* lies feven Inches below the top of the round *Hole*, and hath under it another round *Iron-Ring* of the fame demensions with the first, on which straight *Iron-Bars* are fastened that the *Fire* is laid on.

In the round *Iron-Ring* (or rather Segment) on the top of the *Furnance* is fet the *Pan*, which is either a *Plate Ladle*, or a fmall *Caft-Iron Kettle* that finks into it within two Inches of the *Brims* of the *Pan*.

¶ 2. Of making Mettal.

The Mettal Founders make Printing Letters of, is Lead hardned with Iron: Thus they chuse fub-Nails for the best Iron to Melt, as well because they are afured flub-Nails are made of good fost and tough Iron, as because (they being in small pieces of Iron) will Melt the soner.

To make the *Iron Run*, they mingle an equal weight of *Antimony* (beaten in an Iron-Morter into fmall pieces) and *flub-Nails* together. And preparing fo many Earthen forty or fifty pounds *Melting-Pots* (made for that purpose to endure the *Fire*) as they intend to use: They *Charge* these Pots with the mingled *Iron* and *Antimony* as full as they will hold.

Every



Every time they Melt Mettal, they build a new Furnance to melt it in: This Furnance is called an Open Furnance; because the Air blows in through all its fides to Fan the Fire: They make it of Bricks in a broad open place, as well because the Air may have free access to all its fides, as that the Vapours of the Antimony (which are Obnoxious) may the less offend those that officiate at the Making the Mettal: And also because the Violent Fire made in the Furnance should not endanger the Firing any adjacent Houses.

They confider before they make the Furnance how many Pots of *Mettal* they intend to Melt, and make the Furnance fizable to that number: We will fup-Therefore they first make a Circle pose five Pots. on the Ground capable to hold these five Pots, and wider yet by three or four Inches round about: Then within this Circle they lay a Course of Bricks close to one another to fill the Plain of that Platform, with their broad or flat fides downwards, and their ends all one way, and on this Course of Bricks they lay another Course of Bricks as before, only the Lengths of this Course of Bricks lies athwart the Breadths of the other Courfe of Bricks: Then they lay a third Course of Bricks with their lengths crofs the Breadth of the fecond Courfe of Bricks.

Having thus raifed a Platform, they place these five *Pots* in the middle of it close to one another, and then on the Foundation or Plat-form raife the *Furnance* round about by laying the Bricks of the first *Lay* end to end and flat, close to one another: On On the fecond Lay, they place the middle of a Brick over a *Joynt* (as Brick-layers call it) that is where the ends of two Bricks joyn together, and fo again lay Bricks end to end till they Trim round the Platform. Then they lay a third Lay of Bricks, covering the *Joynts* of the fecond Lay of Bricks as before: So is the Foundation finisht.

Then they raife the Walls to the Furnance on this Foundation; But do not lay the ends of their Bricks clofe together. But lay the ends of each Brick about three Inches off each other, to ferve for Wind-holes till they Trim round about: Then they lay another Lay of Briks leaving other fuch Wind-holes over the middle of the laft Lay of Bricks, and fo Trim as they work round either with half Bricks or Bats that the Wind-holes of the laft Lay may be covered: And in this manner and order they lay fo many Lays till the Walls of the Furnance be raifed about three Bricks higher than the Mouths of the Melting-Pots, ftill obferving to leave fuch Wind-holes over the middle of every Brick that lies under each Lay.

Then they fill the fides of the Furnance round about the Melting-Pots, and over them with Char-coal, and Fire it at feveral Wind-holes in the bottom till it burn up and all over the Furnance, which a moderate Wind in about an Hours time will do: And about half an Hours time after they lay their Ears near the Ground and liften to hear a Bubling in the Pots; and this they do fo often till they do hear it. When they hear this Bubling, they conclude the Iron is melted: But yet they will let it ftand, perhaps half an hour longer or more, according as they guefs the



the Fire to be Hotter or Cooler, that they may be the more affured it is all throughly Melted. And when it is Melted the Melting *Pot* will not be a quarter full.

And in or against that time they make another fmall Furnance close to the first, (to set an Iron Pot in, in which they Melt Lead) on that fide from whence the Wind blows; Because the Person that Lades the Lead out of the Iron-Pot (as shall be shewed by and by) may be the less annoyed with the Fumes of the Mettal, in both Furnances. This Furnance is made of three or four Course of Bricks open to the windward, and wide enough to contain the designed Iron Pot, with room between it and the fides to hold a convenient quantity of Charcoal under it, and about it.

Into this *Iron-Pot* they put for every three Pound of *Iron*, about five and twenty pounds of *Lead*. And fetting Fire to the *Coals* in this little *Furnance* they Melt and Heat this *Lead* Red-hot.

Hitherto a Man (nay, a Boy) might officiate all this Work; But now comes Labour would make *Hercules* fweat. Now they fall to pulling down fo much of the fide of the open *Furnance* as ftands above the Mouth of that *Melting-Pot* next the *Iron-Pot*, And having a thick ftrong *Iron Ladle*, whofe *Handle* is about two Yards long, and the *Ladle* big enough to hold about ten Pounds of *Lead*, and this *Ladle* Red-hot that it chill not the *Mettal*, they now I fay with this *Ladle* fall to clearing this firft *Melting-Pot* of all the Coals or filth that lie on the top of the Melted *Mettal*: while another Man at the fame time ftand ftands provided with a long ftrong round *Iron Stirring Poot*; the *Handle* of which *Stirring Poot* is alfo about two Yards long or more, and the *Poot* it felf almost twice the length of the depth of the Melting *Pot*. This *Poot* is nothing but a piece of the fame *Iron* turned to a fquare with the Handle: And this *Poot* is also in a readiness heated Redhot.

Now one Man with the Ladle Lades the Lead out of the Iron-Pot into the Melting Pot, while the other Man with the Poot firs and Labours the Lead and Mettal in the Melting Pot together till they think the Lead and Mettal in the Melting Pot be well incorporated: And thus they continue Lading and Stirring till they have near filled the Melting Pot.

Then they go to another next Melting-Pot, and fucceffively to all, and Lade and ftir Lead into them as they did into the first. Which done the Mettal is made: And they pull down the Walls of the Open Furnance, and rake away the Fire that the Mettal may cool in the Pots.

Now (according to Cuftom) is Half a Pint of Sack mingled with Sallad Oyl, provided for each Workman to Drink; intended for an Antidote against the Poysonous Fumes of the *Antimony*, and to reftore the Spirits that fo Violent a Fire and Hard Labour may have exhausted.

¶ 3. Of

168




.

•

.

٠

-



Digitized by Google

¶ 3. Of Letter-Ladles.

Letter-Ladles differ nothing from other common Ladles, fave in the fize: Yet I have given you a Draft of one in Plate 20 at A. Of these the Caster has many at Hand, and many of several fizes that he may successively chuse one to fit the several fizes of Letters he has to Cast; as well in Bodies as in Thickness.

§ XIX. ¶ 1. Of Cafting, Breaking, Rubbing, Kerning, and fetting up of Letters.

BEfore the Cafter begins to Caft he must kindle his Fire in the Furnance, to Melt the Mettal in the Pan. Therefore he takes the Pan out of the Hole in the Stone, and there lays in Coals and kindles them. And when it is well kindled, he fets the Pan in again, and puts Mettal into it to Melt. If it be a fmall Bodyed-Letter he Casts, or a thin Letter of Great Bodies, his Mettal must be very hot; nay, fometimes Red-hot to make the Letter Come. Then having chofe a Ladle that will hold about fo much as the Letter and Break is, he lays it at the Stokinghole, where the Flame burfts out to heat. Then he ties a thin Leather cut into fuch a Figure as is defcribed in Plate 20 at B with its narrow end against the Face to the Leather-Groove of the Matrice, by whipping a Brown Thred twice about the Leather-Groove, and fastning the Thred with a Knot. Then he puts both Halves of the Mold together, and puts the the Matrice into the Matrice Cheek, and places the Foot of the Matrice on the Stool of the Mold, and the broad end of the Leather upon the Wood of the upper half of the Mold, but not tight up, left it might hinder the Foot of the Matrice from Sinking close down upon the Stool in a train of Work. Then laying a little Rofin on the upper Wood of the Mold, and having his Cafting Ladle hot, he with the bolling fide of it Melts the Rofin; And when it is yet Melted prefies the broad end of the Leather hard down on the Wood, and fo fastens it to the Wood. All this is Preparation.

Now he comes to Cafting. Wherefore placing the under-half of the Mold in his left hand, with the Hook or Hag forward, he clutches the ends of its Wood between the lower part of the Ball of his Thumb and his three hind-Fingers. Then he lays the upper half the Mold upon the under half, fo as the Male-Gages may fall into the Female-Gages, and at the fame time the Foot of the Matrice place it felf upon the Stool. And clasping his left-hand Thumb strong over the upper half of the Mold, he nimbly catches hold of the Bow or Spring with his righthand Fingers at the top of it, and his Thumb under it, and places the point of it against the middle of the Notch in the backfide of the Matrice, preffing it as well forwards towards the Mold, as downwards by the Sholder of the Notch close upon the Stool, while at the fame time with his hinder-Fingers as aforefaid, he draws the under-half of the Mold towards the Ball of his Thumb, and thrusts by the Ball of his Thumb the upper part towards his Fingers,

gers, that both the *Registers* of the *Mold* may prefs against both fides of the *Matrice*, and his Thumb and Fingers prefs both Halves of the *Mold* close together.

Then he takes the Handle of his Ladle in his right Hand, and with the Boll of it gives a stroak two or three outwards upon the Surface of the Melted Mettal to fcum or cleer it from the Film or Duft that may fwim upon it. Then takes up the Ladle full of Mettal, and having his Mold as aforefaid in his left hand, he a little twifts the left-fide of his Body from the Furnance, and brings the Geat of his Ladle (full of Mettal) to the Mouth of the Mold, and twifts the upper part of his right-hand towards him to turn the Mettal into it, while at the fame moment of Time he Jilts the Mold in his left hand forwards to receive the Mettal with a strong Shake (as it is call'd) not only into the Bodies of the Mold, but while the Mettal is yet hot, running fwift and ftrongly into the very Face of the Matrice to receive its perfect Form there, as well as in the Shanck.

Then he takes the upper half of the *Mold* off the under half, by placing his right-Hand Thumb on the end of the *Wood* next his left-Hand Thumb, and his two middle Fingers at the other end of the *Wood*, and finding the Letter and *Break* lie in the under-Half of the *Mold* (as most commonly by reason of its weight it does) he throws or toss the Letter *Break* and all upon a Sheet of Waste Paper laid for that purpose on the *Bench* just a little beyond his lefthand, and is then ready to *Cast* another Letter as before, fore, and also the whole number that is to be Caft with that Matrice.

But fometimes it happens that by a Shake, or too big a Ladle, the Mettal may fpill or flabber over the Mouth of the upper Half of the Mold, fo that the fpilt Mettal flicking about the out-fides of the Mouth, may lift the Letter off the under half of the Mold, and keep it in the upper half. Therefore he with the point of the Hag in the Wood of the under half of the Mold, picks at the hollow in the fore part of the Break made by the Shaking out of the Mettal, and draws Break and Letter both out. It fometimes flicks in the under Half of the Mold by the fame caufe, and then he uses the point of the Hag in the upper half of the Mold, to pick or hale it out, as before.

It also fometimes flicks when any of the Joynts of the *Mold* open never fo little, the *Mettal* thus getting in between those Joynts: But this fault is not to be indured, for before he can *Caft* any more, this fault must be mended.

But befides Letters, there is to be Caft for a perfect Fount (properly a Fund) Spaces Thick and Thin, n Quadrats, m Quadrats and Quadrats. These are not Caft with Matrices but with Stops (as we may call them) Because when these are Cast they are all shorter than the Shanck of the Letter, that they may not Print. Therefore they take off the Register of the under-Half Mold, and fit a piece of Plate-Brass about a Brevier Thick and a Brevier longer than to reach to the edge of the Body in the place of the Register, and drill a hole in this Plate-Brass right against the the Hole in the Carriage that the Female-Screw lies in: This Hole is made fo wide that the Male-Screw which fcrewed the Register close to the Carriage and Body may enter in at it, and forew this Plate-Bras close to them, as it did the Register : Then they make a mark with the point of a *Needle* on the *Plate-Bras* just against the fide of the Edge of the Body, and at this mark they double down the end of the *Plate*-Brass inwards to make a perfect Square with the infide of the whole Plate. This doubling down is called the Stop aforesaid, and must be made just so thick as they defign the Thin or Thick Space to be, and must have its Upper and Under-Edges filed fo exactly to the Body, that it may lie close upon the Under-Carriage, and just even fo high as the upperfide of the Body. So that when the Upper-half of the *Mold* is placed on the under-Half, and *Mettal* Caft in at the Mouth (as before) the Mettal shall defcend no deeper between the two *Bodies* then just to his Stop: You must note that this Stop must be filed exactly true as to Body and Thickne/s: For if it be never fo little too big in Body, the Carriage of the Mold will ride upon it and make the Body of the Space bigger. Or if the Body be never fo little too little, the Hot Mettal will run beyond the Stop; both which Miscarriages in making the Stop, spoil the Space.

If the Space be too fhort, they File the end of the Stop fhorter.

This Brevier thick Plate will be thick enough for Stops for the Thin or Thick Spaces of any Body though of Great-Cannon, and for the n Quadrat Stop of



of any Body under a Great Primmer. And for the m Quadrat Stop of all to a Brevier and all Bodies under it. But for Stops that require to be Thicker then a Brevier, inftead of doubling the Stop inwards on the Plate, I Solder on the in-fide of that end of the Plate a Stop full big enough in Body, and big enough in Thickness for the Quadrat I intend to make, and afterwards file and fit the Stop exactly as before.

When they Cast these Spaces or Quadrats, this Stop is always screwed fast upon the Carriage of the under-Half Mold as aforesaid. So that they only fit the upper half Mold on the under, and Cast their Number almost twice as quick as they do the Letters in Matrices.

It is generally observed by Work-men as a Rule, That when they Cast Quadrats they Cast them exactly to the Thickness of a set Number of m's or Body, viz. two m's thick, three m's thick, four m's thick, $\mathfrak{Sc.}$ And therefore the Stops aforesaid must all be filed exactly to their several intended thickness, The reason is, that when the Compositer Indents any Number of Lines, he may have Quadrats so exactly Cast that he shall not need to Justifie them either with Spaces or other helps.

¶ 2. Some Rules and Circumstances to be observed in Casting.

1. If the Letter be a fmall *Body*, it requires a Harder *Shake* than a great *Body* does: Or if it be a thin Letter though of a greater *Body*, especially fmall

fmall *i*, being a thin Letter its Tittle will hardly *Come*; So that fometimes the *Cafter* is forced to put a little *Block-Tin* into his Mettal, which makes the Mettal Thinner, and confequently have a freer flux to the *Face* of the *Matrice*.

2. He often examines the Registers of the Mold, by often Rubbing a Cast Letter: For notwithstanding the Registers were carefully Justified before, and hard screwed up; yet the constant thrusting of both Registers against the fides of the Matrice, may and often do force them more or less to drive backwards. Or a fall of one half or both Halfs of the Mold, may drive them backwards or forwards: Therefore he examins, as I faid, how they Rub, whether too Thick or too Thin. And if he see Cause, mends the Registers, as I shew'd § 5. \P 2.

Or if the *Matrice* be *Botcht*, as I fhew'd you § 5. ¶ 3. then those *Botches* (being only fo many fine points rifing out of the Body of the *Copper* of the *Matrice*) may with fo many reiterated preffures of the *Registers* against them, flatten more and more, and prefs towards the Body of the *Matrice*, and confequently make the Letter Thinner: Which if it do, this must be mended in the *Matrice* by re-raising it to its due Thickness.

3. He pretty often examins, as I fhew'd in § 5. ¶ 2. how the Letters ftand in *Line*: For when great Numbers are *Caft* with one *Matrice*, partly by preffing the point of the *Wyer* against the *Bottom-Sholder* of the *Notch* in the back-fide of the *Matrice*, and partly by the fostiness of the matter of his *Matrice* and hardness of the *Iron-flool*, the *Foot* of the *Matrice* (if it



it wear not) may batter fo much as to put the Letter out of Line. This must be mended with a *Botch*, viz. by knocking up the *Foot* of the *Matrice*, as I shew'd § 5. ¶ 3.

A Work-man will Caft about four thousand of these Letters ordinarily in one day.

¶ 3. Of Breaking off Letters.

Breaking off is commonly Boys-work: It is only to Break the Break from the Shanck of the Letter. All the care in it is, that he take up the Letter by its Thickness, not its Body (unless its Thickness be equal to its Body) with the fore Finger and Thumb of his right Hand as close to the Break as he can, less if when the Break be between the fore-Finger and Thumb of his less Hand, the force of Breaking off the Break should bow the Shanck of the Letter.

¶ 4. Of Rubbing of Letters.

Rubbing of Letters is also most commonly Boyswork: But when they do it, they provide Fingerftalls for the two fore-Fingers of the right-Hand: For elfe the Skin of their Fingers would quickly rub off with the skin of their Fingers would quickly rub off with the skin of their Fingers would quickly rub off with the skin of their Fingers would quickly rub off with the skin of their Fingers would quickly rub off with the skin of their Fingers would quickly rub off with the skin of their Fingers would quickly rub off with the skin of their Fingers would quickly rub that Printers have done with: Then having an heap of one fort of Letters lying upon the Stone before them, with the left-Hand they pick up the Letter to be Rub'd, and lay it down in the Rubbing place with one one of its fides upwards they clap the Balls of the fore-Finger and middle-Finger upon the fore and hinder-ends of the Letter, and Rubbing the Letter pretty lightly backwards about eight or nine Inches, they bring it forwards again with an hard preffing Rub upon the Stone; where the fore-Finger and Thumb of the left-Hand is ready to receive it, and quickly turn the oppofite fide of the Letter, to take fuch a Rub as the other fide had.

But in Rubbing they are very careful that they prefs the Balls of their Fingers equally hard on the Head and Foot of the Letter. For if the Head and Foot be not equally preft on the Stone, either the Head or Foot will Drive out when the Letters come to be Composed in the Stick; So that without Rubbing over again they cannot be Dreft.

¶ 5. Of Kerning of Letters.

Amongst the Italick-Letters many are to be Kern'd, fome only on one fide, and fome both fides. The Kern'd-Letters are fuch as have part of their Face hanging over one fide or both fides of their Shanck: These cannot be Rub'd, because part of the Face would *Rub* away when the whole fide of the *Shanck* is toucht by the Stone: Therefore they must be Kern'd, as Founders call it: Which to do, they provide a fmall Stick bigger or lefs, according as the Body of the Letter that is to be Kern'd. This Kerningfick is fomewhat more than an Handful long, and it matters not whether it be fquare or round: But if it be square the Edges of it must be pretty

14*

177

ty well rounded away, left with long ufage and hard Cutting they Gall the Hand. The upper fide of this *Kerning-Stick* is flatted away fomewhat more than the length of the *Letter*, and on that flat part is cut away a flat bottom with two fquare fides like the *Sides* or *Ledges* of the *Lining-flick* to ferve for two *Sholders*. That fide to be *Kern'd* and *fcrap'd*, is laid upwards, and its opposite fide on the bottom of the *Kerning-flick* with the *Foot* of the *Letter* against the bottom *Sholder*, and the fide of the *Letter* against the fide *Sholder* of the *Kerning-flick*.

He also provides a Kerning-Knife: This is a pretty strong piece of a broken Knife, about three Inches long, which he fits into a Wooden-Handle: But first he breaks off the Back of the Knife towards the Point, fo as the whole edge lying in a straight-line the piece broken off from the back to the edge may leave an angle at the point of about 45 Degrees, which irregular breaking (for fo we must suppose it) he either Grinds or Rubs off on a Grind-stone. Then he takes a piece of a Broom-stick for his Handle, and fplits one end of it about two Inches long towards the other end, and the fplit part he either Cuts or Rasps away about a Brevier deep round about that end of the Handle. Then he puts about an Inch and an half of his broken blade into the fplit or flit in the Handle, and ties a four or five doubled Paper a little below the Rasped part of the Handle round about it, to either a Pica or Long-Primmer thick of the flit end of the Han-This Paper is fo ordered that all its fides dle. round about shall stand equally distant from all the

Numb. XII. Caffing of Letter, &c.

the Rasped part of the Handle: For then setting the other end of the Handle in Clay, or otherwise fastening it upright, when *Mettal* is poured in between the Rasped part of the Handle and the Paper about it, that *Mettal* will make a strong *Ferril* to the *Handle* of the *Knife*. The irregularities that may happen in *Casting* this *Ferril* may be Rasped away to make it more handy and Handsome.

Now to return again where I left off. Holding the Handle of the Kerning-flick in his left-Hand, He lays the fide of the Letter to be Kern'd upwards with the Face of the Letter towards the end of the Kerning-flick: the fide of the Letter against the fide Sholder of the Kerning-flick, and the Foot of the Letter against the bottom Sholder of the Kerning-flick, and laying the end of the Ball of his left-Hand Thumb hard upon the Shanck of the Letter to keep its Side and Foot steddy against the Sholders of the Kerning-stick, he with the Kerning-Knife in his right-Hand cuts off about one quarter of the Mettal between the Beard of the Shanck and the Face of the Letter. Then turning his Knife to as the back of it may lean towards him, he scrapes towards him with the edge of the Knife about half the length of that upper-fide, viz. about fo much as his Thumb does not cover: Then he turns the Face of the Letter against the lower Sholder of the Kerning-flick, and scraping fromwards him with a stroak or two of his Knife fmoothens that end of the Letter alfo.

If the other fide of the Letter be not to be Kern'd it

179

it was before Rub'd on the Stone, as was shewed in the last \P : But if it be to be Kern'd, then he makes a little hole in his Kerning-flick, close to the lower Sholder of it and full deep enough to receive all that part of the Face of the Letter that hangs over the Shanck, that the Shanck of the Letter may lie flat and folid on the bottom of the Kerning-flick, and that fo the Shanck of the Letter bow not when the weight of the Hand preffes the edge of the Kerning-Knife hard upon it. Into this hole he puts (as before faid) fo much of the Face of the Letter as hangs over the fide of the Shanck, and fo fcrapes the lower end of the Letter and Kerns the upper end, as he did the former fide of the Letter.

¶ 6. Of Setting up, or Composing Letters.

I defcribed in § 5. ¶ 2. the Lining-flick, But now we are come to Setting up, or Composing of Letters. The Founder must provide many Compofing-flicks; five or fix dozen at the least. These Composing-flicks are indeed but long Lining-flicks, about seven or eight and twenty Inches long Handle and all: Whereof the Handle is about three Inches and an half long: But as the Lining-flick I described was made of Bra/s: So these Composing-flicks are made of Beech-Wood.

When the Boy Sets up Letters (for it is commonly Boys Work) The Cafter Cafts about an hundred Quadrats of the fame Body about half an Inch broad at leaft, let the Body be what it will, and of the



the length of the whole *Carriage*, only by placing a flat *Brafs* or *Iron Plate* upon the *Stool* of the *Mold* close against the *Carriage* and *Body*, to stop the *Mettal* from running farther.

The Boy (I fay) takes the Composing-flick by the Handle in his left-Hand, clasping it about with his four Fingers, and puts the Quadrat first into the Composing-flick, and lays the Ball of his Thumb upon it, and with the fore-Finger and Thumb of his right-Hand, affifted by his middle Finger to turn the Letter to a proper polition, with its Nick upwards towards the bottom fide of the Composing-flick; while it is coming to the *Stick*, he at the fame time lifts up the Thumb of his left-Hand, and with it receives and holds the Letter against the fore-fide of the Quadrat, and after it, all the Letters of the fame fort, if the Stick will hold them, If not he Sets them in fo many Sticks as will hold them: Observing to Set all the Nicks of them upwards, as aforefaid. And as he Set a Quadrat at the beginning of the Composing-stick, to he fils not his Stick to full, but that he may Set another fuch Quadrat at the end of it.

¶ 7. Some Rules and Circumstances to be observed in Setting up Letters.

1. If they Drive a little out at Head or Foot, fo little as not to require new Rubbing again, then he holds his Thumb harder against the Head or Foot, fo as to draw the Driving end inward: For elfe when they come to Scraping, and Dreffing the Hook of the DrefDreffing-Hook drawing Square, will endanger the middle or fome other part of Letters in the Stick to Spring out: And when they come into the Dreffing-block, the Knots of the Blocks drawing alfo fquare fubject them to the fame inconvenience. And if they Drive out at the Head, the Feet will more or lefs ftand off one another: So that when the Tooth of the Plow comes to Drefs the Feet, it will more or lefs job againft every Letter, and be apt to make a bowing at the Feet, or at leaft make a Bur on their fides at the Feet.

2. When Short-Letters are begun to be Set up in a Stick, the whole Stick must be fill'd with Short-Letters: Because when they are Dreffing, the Short Letters must be Bearded on both fides the Body: And should Short-Letters or Ascending or Descending or Long stand together, the Short cannot be Bearded because the Stems of the Ascending or Descending or Long-Letters reach upon the Body to the Beard: So that the Short-Letters cannot be Bearded, unless the Stems of the other Letters should be straped off.


3. When Long-Letters are begun to be Set up in the Stick, none but such must fill it, for the reason a-foresaid.

4. If any Letters Kern'd on one fide be to be Set up, and the Stems of the fame Letters reach not to the oppofite Beard as f or f, in Setting up these or fuch like Letters, every next Letter is turned with its Nick downwards, that the Kern of each Letter may lie over the Beard of its next. But then they must be all Set up again with a Short-Letter



. .

.



Letter between each, that they may be Bearded.

As every *Stick-full* is fet up, he fets them by upon the *Racks*, ready for the *Dreffer* to *Drefs*, as shall be shewed in the next §.

The Racks are described in Plate 21. at A. They are made of Square Deal Battens about feven Inches and an half long, as at a b a b a b, and are at the ends b b b let into two upright Stiles, standing about fixteen Inches and an half affunder, and the foreends of the Racks mounting a little, that when Sticks of Letters is Set by on any two parallel Racks, there may be no danger that the Letters in them shall slide off forward; but their Feet rest against the Bottom-Ledges of the Composingflicks. They fet by as many of these Sticks with Letter in them, as will stand upon one another between every two Rails, and then fet another pile of Sticks with Letter in them before the first, till the length of the Rail be also filled with Sticks of *Letter* before one another. They fet all the Sticks of Letters with their ends even to one another with the Faces of the Letter forwards.

This Frame of Racks is always placed near the Dreffing-Bench, that it may fland convenient to the Letter-Dreffers Hand.

§ 20. ¶ 1. Of Dreffing of Letters.

There be feveral Tools and Machines used to the Dressing of Letters: And unless I should describe them to you first, you might perhaps in my following discourse not well understand me: me: Wherefore I shall begin with them: They are as follows.

- 1. The Dreffing-Sticks.
- 2. The Bench, Blocks and its Appurtenances.
- 3. The Drefing-Hook.
- 4. The Dreffing-Knife.
- 5. The Plow.
- 6. The Mallet.

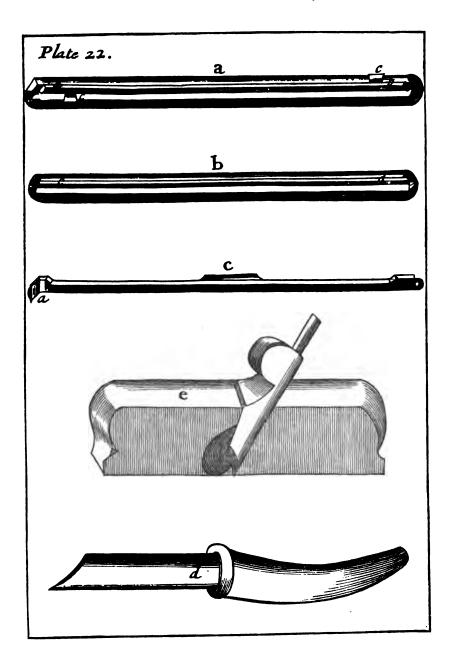
Of each of these in order.

¶ 2. Of the Dreffing-Sticks.

I need give no other Description of the Dreffingflicks, than I did in the last § and ¶ of the Composing-Sticks: Only they are made of hard Wood, and of greater Substance, as well because hard Wood will work smoother than fost Wood, as because greater Substance is less Subject to warp or shake than smaller Substance is. And also because hard Wood is less Subject to be penetrated by the sharpness of the Bur of the Mettal on the Letters than the soft.

¶ 3. Of the Block-Grove, and its Appurtenances.

The Block-Grove is defcribed in Plate 21. a b The Groove in which the Blocks are laid, two Inches deep, and feven Inches and an half wide at one end, and feven Inches wide at the other end: One of the Cheeks as c is three Inches and an half broad at one end, and three Inches broad at the other end, and the other Cheek three Inches broad the whole Length







.

.

Length: The Length of these Cheeks are two and twenty Inches.

The Wedge e f is feven and twenty Inches and an half long, two Inches broad at one end, and three Inches and an half broad at the other end; And two Inches deep.

g g g g The Bench on which the Dreffing-Blocks are placed, are about fixteen Inches broad, and two Foot ten Inches high from the Floor. • The Bench hath its farther Side, and both ends, railed about with flit Deal about two Inches high, that the Hook, the Knife, and Plow, &cc. fall not off when the Work-man is at Work.

The Blocks are defcribed in Plate 21 at a b: They are made of hard Wood. These Blocks are fix and twenty Inches long, and each two Inches square. They are Male and Female, a the Male, b the Female: Through the whole Length of the Male-Block runs a Tongue as at a b, and a Groove as at c d, for the Tongue of the Plow to run in; This Tongue is about half an Inch thick, and stands out square from the upper and under fides of the Block. About three Inches within the ends of the Block is placed a Knot as at c c: These Knots are small square pieces of Box-wood, the one above, and the other below the Tongue.

The Female Block is fuch another Block as the Male Block, only, inftead of a Tongue running through the length of it a Groove is made to receive the Tongue of the Male-Block, and the Knots in this Block are made at the contrary ends, that when the Face of a Stick of Letter is placed on the Tongue

Tongue the Knot in the Male-Block ftops the Stick of Letter from fliding forwards, while the other Knot in the Female-Block at the other end, by the knocking of a Mallet on the end of the Block forces the Letter between the Blocks forwards, and fo the whole Stick of Letters between these two Knots are forewzed together, and by the Wedge e f in Plate 21 (also with the force of a Mallet) Wedges the two Blocks and the Stick of Letter in them also tight, and close between the fides of the two Blocks; that afterwards the Plow may more certainly do its Office upon the Foot of the Letter; as shall be shewed hereafter.

¶ 3 Of the Dreffing-Hook.

The Dreffing-Hook is defcribed in Plate 21 at c. This is a long fquare Rod of Iron, about two Foot long and a Great-Primmer fquare: Its end a is about a two-Lin'd English thick, and hath a fmall Return piece of Iron made fquare to the under-fide of the Rod, that when the whole Dreffing-Hook is laid along a Stick of Letter, this Return piece or Hook may, when the Rod is drawn with the Ball of the Thumb, by the Knot on the upper fide of it at c, draw all the Letter in the Stick tight and close up together, that the Stick of Letter may be Scraped, as shall be shewed.

¶ 4 0f



¶ 4 Of the Dreffing-Knife.

The Dreffing-Knife is delineated at d in Plate. 21. It is only a fhort piece of a Knife broken off about two Inches from the Sholder: But its Edge is Bafil'd away from the back to the point pretty fuddenly to make it the ftronger: The Sprig or Pin of the Handle is commonly let into an Hole drilled into a piece of the Tip of an Harts-horn, as in the Figure and is fastned in with Rofen, as other Knives are into their Handles.

¶ 5 Of the Plow.

The *Plow* is delineated in *Plate* 21 at e: It is almost a common *Plain* (which I have already described in *Vol.* 1. *Numb.* 4. *Plate* 4. and § 2 to 9.) only with this distinction, that through the length of the *Sole* runs such a *Tongue*, as does through the *Male-Block* to flide tight and yet easily through the *Groove* made on the top of the *Male-block*: Its *Blade* makes an *Angle* of 60 Degrees with the *Sole* of it.

§ 21. ¶ 1. Of Dreffing of Letters.

The Letter Dreffer hath (as I told you before) his Letter Set up in Composing-sticks, with their Nicks upwards, and those Sticks set upon the Racks: Therefore he takes one Stick off the Racks, and placing the Handle of the Composing-stick in his left-hand, he

he takes the contrary end of the Dreffing-flick in his right-hand, and laying the Back of the Dreffingflick even upon or rather a little hanging over the Back of the Composing-flick, that the Feet of the Letter may fall within the Bottom-Ledge of the Dreffing-flick; He at the fame time fits the Side-Ledge of the Dreffing-flick against the farther end of the Line of Letters in the Composing-flick: And holding then both Sticks together, his left-Hand at the Handleend of the Composing-flick, and his right-Hand within about two Handfuls of the Handle-end of the Dreffing-flick, He turns his Hands, Sticks and all, outward from his left-Hand, till the Composing-flick lies flat upon the Dreffing-flick, and confequently the Letters in the Composing-flick is turned and laid upon the Dreffing-flick.

Then he goes as near the Light as he can with the Letters in his Dreffing-flick, and examins what Letters Come not well either in the Face or Shanck: So that then holding the Dreffing-flick in his left-Hand, and tilting the Bottom-Ledge a little downward, that the Feet of the Letter may reft againft the Bottom-Ledge, and laying the Ball of his Thumb upon any certain Number of Letters between his Body and the Letter to be Caft out, He with the Foot of a Space or fome thin Letter, lifts up the Letter to be Caft out, and lets it fall upon the Dreffing-Bench: and thus he does to all the Letters in that Stick that are to be Thrown out.

Then taking again the *Dreffing-Stick* in his left-Hand at or near the handle of it, he takes the *Dref*fing-Hook at the Knot, between the fore-Finger and Thumb



Thumb of his right-Hand, and laying the Hook over the edge of the Quadrat at the farther end of the Dreffing-flick, near the bottom-Ledge of it, he flips his right-Hand to the Handle of the Dreffing-flick, and his left-Hand towards the middle of the Dreffing-flick, fo as the end of the Ball of his Thumb may draw by the farther end of the Knot on the Dreffing-Hook the whole Dreffing-Hook, and the Hook at the end of it the whole Stick of Letter clofe together towards him; While at the fame time he with his Fingers clutched about the Stick and Letter, and the Thumb-ball of his Hand preffes the under flat of the Hooking-flick clofe againft the Letter and Dreffingflick, that the Letter in the Stick may lie faft and manageable.

Then he takes the Handle of the Dreffing-Knife in his right-Hand, and inclining the back of it towards his Body, that its Bafil-edge may Cut or Scrap the fmoother, He Scrapes twice or thrice upon fo much of the whole Line of Letters as lies between the outer-fide of the Dreffing-Hook and the Face of the Letter.

But if twice or thrice Scraping, have not taken all the Bur or irregularities off fo much of the Letter as he Scraped upon, he Scrapes yet longer and oftner till the whole number of Letters in the Dreffingflick from end to end feems but one intire piece of Mettal.

Thus is that fide of the fore-part (viz. that part towards the *Face*) of the *Shanck* of the *Body* finisht.

To Scrape the other end of that fide of the Letter

15*

ter, viz. that towards the Feet; He turns the Handle of the Stick from him, and removing the Dreffing-Hook towards the Face of the Letter which is already Scraped, he places his Thumb against the Knot of the Dreffing-Hook, and presses it hard from him, that the Hook of the Dreffing-Hook being now towards him, may force the whole Stick of Letter forwards against the Side-Ledge of the Dreffing-flick; that fo the whole Line in the Stick may lie again the faster and more manageable: Then he Scrapes with the Dreffing-Knife as before, till the end of the Shanck of the Letter towards the Feet be also Dreft.

Then he lays by his Dreffing-Hook, and keeping his Dreffing-flick of Letter still in his left-Hand, he takes a fecond Dreffing-flick, with its Handle in his right-Hand, and lays the Side-Ledge of it against the hither fide of the Quadrat at the hither end of the Dreffing-flick, and the bottom-Ledge of the second Stick hanging a little over the Feet of the Letter, that they may be comprehended within the bottom-Ledge of the fecond Dreffing-flick; and fo removing his left-Hand towards the middle of both Dreffing-flicks, and clasping them close together, he turns both Hands outwards towards the left, till the Letter in the first Dreffing-stick lie upon the fecond Dreffing-stick, and then the Face of the Letter will lie outwards toward the right-Hand, and the Nicks upwards. Then he uses the Dreffing-Hook and Dreffing-Knife to Scrape this fide the Line of Letter, as he did before to the other fide of the Line of Letter: So shall both fides be Scraped and Dreft.

Having thus Scraped both the fides, He takes the Handle

Digitized by Google

Numb. XIII. Caffing of Letter, &c.

Handle of the Dreffing-flick into his left-Hand, as before, and takes the Male-block into his right-Hand, and placing the Tongue of the Block against the Face of the Letter in the Dreffing-flick, he also places the Knot of the Block against the farther fide of the Quadrat at the farther end of the Stick, and so placing his right-Hand underneath the middle of the Dreffing-flick and Block, he turns his Hand outwards towards the left, as before, and transfers the Letter in the Dreffing-flick to the Male-Block: Yet he so holds and manages the Block that the Shanck of the Letter may rest at once upon the fide of the Block the Knot is placed in, and the Face of the Letter upon the Tongue.

When his Stick of Letters is thus transfer'd to the Male-Block, He claps the middle of the Male-Block into his left-Hand, tilting the Feet of the Letter a little upwards, that the Face may reft upon the Tongue. and then takes about the middle of the Female-Block in his right-Hand, and lays it fo upon the *Male-Block*, that the Tongue of the Male-Block may fall into the Tongue of the Female-Block, and that the Knot at the hither end of the Female Block may stand against the hither fide of the Quadrat at the hither end of the *Line* of *Letters*: So that when the *Knot* of the Male-Block is lightly drawn towards the Knot of the Female-Block, or the Knot of the Female-Block lightly thrust towards the Knot of the Male-Block, both Knots shall squeeze the Letter close between them.

Then he grafps both *Blocks* with the *Letter* between them in both his Hands, and lays them in the

the Block-Groove, with the Feet of the Letter upwards, and the hither fide of the hither Block against the hither Cheek of the Block-Groove. And putting the Wedge into the vacant space between the Blocks and the further Cheek of the Block-Groove, he lightly with his right-Hand thrusts up the Wedge to force the Blocks close together, and pinch the Letter close between the Blocks.

Then with the Balls of the Fingers of both his Hands, he Patts gently upon the Feet of the Letter, to prefs all their Faces down upon the Tongue; which having done, he takes the Mallet in his right-Hand, and with it knocks gently upon the head of the Wedge to pinch the Letter yet clofer to the infides of the Blocks. Then he Knocks lightly and fucceffively upon the Knot-ends of both the Blocks, to force the Letters yet clofer together. And then again knocks now pretty hard upon the head of the Wedge, and alfo pretty hard upon the Knot-ends of the Blocks, to Lock the Letter tight and clofe up.

Then he places the Tongue of the Plow in the upper Groove of the Block; And having the Tooth of the Iron fitted in the Plow, fo as to fall just upon the middle of the Feet of the Letter, he grass the Plow in his right-Hand, placing his Wrist-Ball against the Britch of it, and guiding the fore-end with his left-Hand, flides the Plow gently along the whole length of the Blocks; fo as the Tooth of the Iron bears upon the Feet of the Letter: And if it be a small Letter he Plows upon, the Tooth of the Iron will have cut a Groove deep enough through the length of the whole Block of Letters:

ters: But if the Body of the Letter be great, he reitterates his Traverses two three or four times according to the Bignels of the Body of the Letter, till he have made a Groove about a Space deep in the Feet of the Shancks of the whole Blocks of Letter, and have cut off all the irregularities of the Break.

Then with a fmall piece of *Buff* or fome other foft *Leather*, he rubs a little upon the *Feet* of the *Letter* to fmoothen them.

Then he unlocks the *Blocks* of *Letter*, by knocking with the *Mallet* upon the fmall end of the *Wedge*, and first takes the *Wedge* from between the *Blocks* and *Cheeks*, and lays it upon the farther *Cheek*, and afterwards takes the *Blocks* with *Letter* in it near both ends of the *Blocks* between the Fingers and Thumbs of both his Hands, and turns the hithermost *Block* upon the hithermost *Cheek*, and with his Fingers and Thumbs again lifts off the upper *Block*, leaving the *Letter* on the undermost *Block* with its *Face* against the *Tongue*.

Then taking the Block with Letter in it in his left-Hand, he places the Knot-end from him, and takes the Handle of the Dreffing-flick in his right-Hand, and lays the Side-Ledge of it against the hither fide of the Quadrat at the hither end, and the Bottom-ledge against the Feet of the Letter, he grasps the Handle of the Dreffing-flick Block and all in his left-Hand, and lays his right-Hand Thumb along the under fide of the Dreffing-flick about the middle, and with the Fingers of the same Hand grasps the Block, and turning his Hands, Block, and Dreffing-flick to the right, transfers the Letter in the Block upon the Dreffing-flick. Then Then grasping the Dreffing-flick by the Handle with his left-Hand, he with his right-Hand takes the Dreffing-Hook by the Knot, and lays the infide of the Hook of it against the farther fide of the Quadrat. at the farther end of the Stick, and drawing the Hook and Letter in the Dreffing-flick with his left Thumb by the Knot close up toward him, he resting the Stick upon the Dreffing-bench that he may Scrape the harder upon the Beard with the Edge of the Dreffing-Knife, Scrapes off the Beard as near the Face as he dares for fear of spoiling it, and about a Thick Space deep at least into the Shanck.

If the Bottom and Top are both to be Bearded, He transfers the Letter into another Dreffingflick, as hath been shewed, and Beards it also as before.

¶ 2. Some Rules and Circumstances to be observed in Dreffing of Letters.

1. The Letter-Dreffer ought to be furnisht with three or four sof Dreffing-sticks, which differ nothing from one another fave in the Height of their Ledges. The Ledges of one pair no higher than a Scaboard. This pair of Sticks may serve to Drefs, Pearl, Nomparel, and Brevier. Another pair whose Ledges may be a Nomparel high. And this pair of Dreffing-sticks will serve to Drefs Brevier, Long-Primmer, and Pica: Another pair whose Ledges may be a Long-Primmer high: And these Dreffing-sticks may ferve to Drefs Pica, English, Great-Primmer, and Double-Pica. And if you will another pair of DreffingDreffing-sticks, whole Ledges may be an English High: And these Dreffing-sticks may serve to Drefs all big Bodyed Letters, even to the Greatest.

2. As he ought to be furnisht with several forts of *Dreffing-flicks* as aforefaid: So ought he also to be furnisht with several *Blocks*, whose *Knots* are to correspond with the Sizes of the *Ledges* of the *Dreffing-flicks*, for the *Dreffing* of several *Bodies* as aforefaid.

3. He ought to be furnisht with three or four Dreffing-Hooks, whose Hooks ought to be of the several Depths aforesaid, to fit and suit with the several Bodyed-Letters.

4. He must have two Dreffing-Knives, one to lie before the Blocks to Scrape and Beard the Letter in the Sticks, and the other behind the Dreffing-blocks to use when occasion serves to Scrape off a small Bur, the Tooth of the Plow may have left upon the Feet of the Letter. And though one Dreffing-Knife may serve to both these uses: Yet when Work-men are in a Train of Work they begrutch the very turning the Body about, or stepping one step forward or backward; accounting that it puts them out of their Train, and hinders their riddance of Work.

5. For every Body of Letter he is to have a particular Plow, and the Tooth of the Iron of each Plow is to be made exactly to a fet bigness, the measure of which bigness is to be taken from the fize of the Break that is to be Plowed away. For Example, If it be a Pearl Body to be Plowed, the breadth of the Tooth ought not to be above a thin Scaboard: Because the Break of that Body cannot be bigger, for Reasons I have have given before; But the *Tooth* must be full broad enough, and rather broader than the *Break*, left any of the irregularity of the *Break* should be left upon the *Foot* of the *Letter*. And so for every *Body* he fits the *Tooth* of the *Iron*, full broad enough and a little broader than the fize of the *Break*. This is one reason why for every particular *Body* he ought to have a particular *Plow*. Another reason is.

The Tooth of this Plow must be exactly set to a punctual distance from the Tongue of the Plow: For if they should often shift Irons to the several Stocks of the Plow, they would create themselves by shifting more trouble than the price of a Stock would compensate.

A Fount of Letter being new Cast and Drest, the Boy Papers up each fort in a Cartridge by it felf, and puts about an hundred Pounds weight, viz. a Porters Burthen into a Basket to be sent to the Master-Printers.

The Steel-Punches being now Cut, the Molds made, the Matrices Sunk, the Letters Caft, and Dreft, the application of these Letters falls now to the task of the Compositer; whose Trade shall be (God willing) the Subject of the next Exercises.

F I N I S.





1

.

.

)

Digitized by Google

ſ

-

.



.

•

•


•

•

•



Digitized by Google



177

' ' DF



ł

DX 003 892 496

• .



Digitized by Google

